SAIGON 3 GROUP INVESTMENT DEVELOPMENT JOINT STOCK COMPANY

SOCIALIST REPUBLIC OF VIETNAM Independence - Freedom - Happiness

No. 2604/2025/BC-SGI

Ho Chi Minh City, April 20th, 2025

ANNUAL REPORT In 2024

To: The State Securities Commission Hanoi Stock Exchange

I. GENERAL INFORMATION

1. General information

- Trading name: SAIGON 3 GROUP INVESTMENT DEVELOPMENT JOINT STOCK COMPANY
- Business Registration Certificate No.: 0315205307 issued by the Department of Planning and Investment of Ho Chi Minh City on 06/08/2018, changed for the 7th time on 12/07/2024.
- Charter capital: 754.647.000.000 đồng (Seven hundred and fifty-four billion, six hundred and forty-seven million)
- Owner's capital: 754.647.000.000 đồng (Seven hundred and fifty-four billion, six hundred and forty-seven million)
- Address: No.47, Road 17, Quarter 3, Hiep Binh Phuoc Ward, Thu Duc City, HCMC
- Telephone: (028) 3727 1140
- Fax: (028) 3727 1143
- Website: https://saigon3group.com.vn
- Securities code: SGI
- Establishment and development process (Date of establishment, time of listing, and development milestones since the establishment until now)
 - Saigon 3 Group Development Investment Joint Stock Company ("SG3 Group") was granted its Enterprise Registration Certificate by the Department of Planning and Investment of Ho Chi Minh City and officially commenced operations with an initial charter capital of VND 1 billion.
 - he General Meeting of Shareholders ("AGM") approved an increase in the Company's charter capital through the private placement of 69,999,954 shares to shareholders of Saigon 3 Garment Joint Stock Company ("Saigon

3 Garment"). Shareholders of Saigon 3 Garment made payments for the newly issued shares of SG3 Group equivalent to the value of their existing holdings in Saigon 3 Garment, at a par value of VND 10,000 per share. Accordingly, one share of Saigon 3 Garment was exchanged for one share of SG3 Group. Following the successful issuance, 95 shareholders of Saigon 3 Garment contributed capital to SG3 Group, with a total transaction value of VND **2**1/11/2018 698,747,650,000. The charter capital of SG3 Group was officially increased to VND 699,747,650,000, and the Company became the parent entity of Saigon 3 Garment. The General Meeting of Shareholders decided to reduce the charter capital from VND 699,747,650,000 to VND 698,747,650,000 after repurchasing shares of the founding shareholders with a decrease in charter capital **1**9/10/2020 corresponding to the total par value of shares. The acquired company is 1,000,000,000 VND (One billion VND) and was granted the 4th amended Business Registration Certificate by the Department of Planning and Investment of Ho Chi Minh City on 02/11/2020. The State Securities Commission officially recognised SG3 Group as a **15/12/2020** public company. SG3 Group issued shares to pay dividends to existing shareholders, thereby increasing its charter capital from VND 698,747,650,000 to VND **22/03/2021** 754,647,000,000. The fifth amended Enterprise Registration Certificate was issued on the same date. SG3 Group registered its SGI shares for centralised depository with the **1**9/04/2021 Vietnam Securities Depository (VSD). The Hanoi Stock Exchange approved SGI shares for trading on the **1**4/09/2021 UPCOM market. The AGM approved the plan to list all SGI shares on the Ho Chi Minh **26/07/2022** Stock Exchange (HOSE). The Company was granted the sixth amended Enterprise Registration **03/01/2024** Certificate by the Department of Planning and Investment of Ho Chi Minh City. The AGM re-elected the Board of Directors ("BOD") and the Board of **20/06/2024** Supervisors ("BOS") for the new term 2024-2029. SG3 Group was granted the seventh amended Enterprise Registration Certificate by the Department of Planning and Investment of Ho Chi Minh **12/07/2024** City.

SG3 Group is a multi-industry corporation with a strategic focus on two key

sectors: manufacturing (including garments and healthcare) and finance. The

Now

Group currently owns three direct subsidiaries, six indirect subsidiaries, and one associate company operating across these fields:

- Subsidiaries:

- 1. Saigon 3 Garment Joint Stock Company
- 2. Saigon Leather Garment Joint Stock Company
- 3. Sai Gon 3 Capital Investment Company Limited.
- 4. Saigon 3 Jean Co., Ltd.
- 5. Thanh Cong Securities Company
- 6. Bong Bach Tuyet Joint Stock Company
- 7. Bach Tuyet Kotton Company Limited
- 8. Thanh Cong Asset Management Company Limited (TCAM)
- 9. Thanh Cong Investment Fund (TCIF)
- Affiliated company: Ho Chi Minh City Medical Import Export Joint Stock Company
- Other events: The Board of Directors has approved the proposal and is conducting a public tender offer for shares of Ho Chi Minh City Medical Import Export Joint Stock Company (Yteco). Upon completion, Yteco will become a subsidiary of the Company, thereby enhancing the Group's competitive edge and optimizing its operations in the production and trading of medical equipment and supplies.

2. Business lines and locations of the business:

- Business lines:

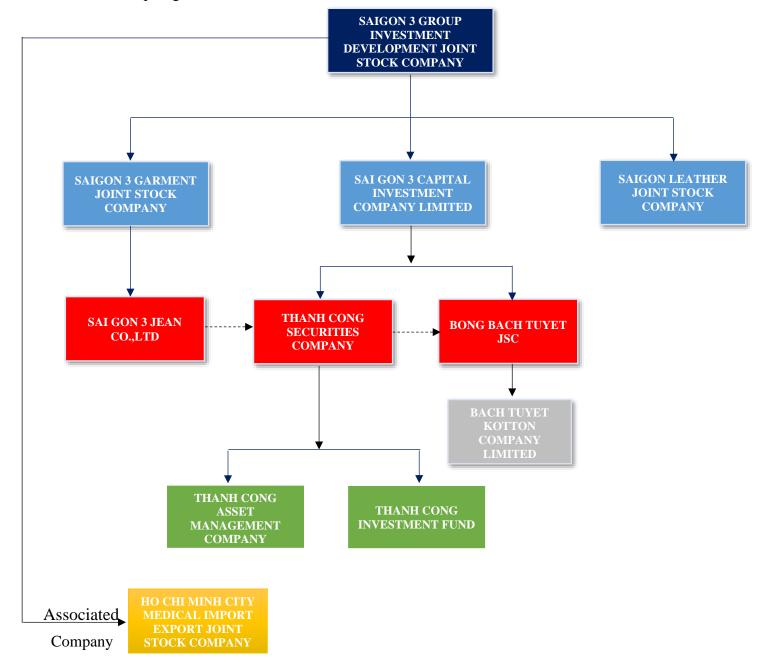
| No. | Business lines name | Business lines code |
|-----|--|---------------------|
| 1 | Providing investment consultancy (except for financial, accounting and legal consultancy) | 6619 (Main) |
| 2 | Providing consultancy on sewing technique management (except for financial, accounting and legal consultancy) | 7020 |
| 3 | Producing garments | 3290 |
| 4 | Wholesaling garments and clothes | 4641 |
| 5 | Wholesaling machinery, equipment, technology and spare parts for producing textile and garment products. Wholesaling garment equipment | 4659 |
| 6 | Wholesaling textile and garment materials, textile and garment products | 4669 |

The Company operates in the services sector, with its core business being financial services

support. Saigon 3 Group functions under a group holding model, managing capital across its subsidiary companies. The Company's business performance figures are consolidated from its member companies

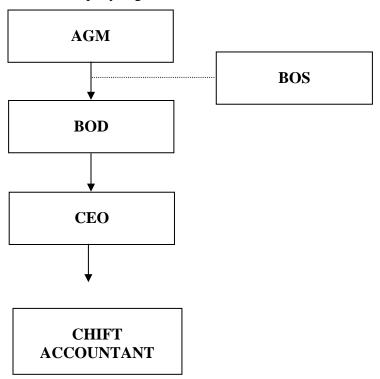
3. Information about governance model, business organization and managerial apparatus

- Governance model: The Company is currently organised and operates in accordance with the governance model stipulated in Point a, Clause 1, Article 137 of the Law on Enterprises, comprising the General Meeting of Shareholders, the Board of Directors, the Supervisory Board, and the General Director.
- Management structure: As of the reporting date, the Company has no branches, transaction offices, or dependent units. The Company is structured under a group holding model and has not yet established internal departments.
 - **♣** Group Organisational Structure:



The Group consists of the parent company and 09 subsidiaries under the control of the parent company. SG3 Group currently holds direct control in 03 subsidiaries: Saigon 3 Garment Joint Stock Company, Saigon 3 Capital Investment Co., Ltd., Saigon Leather Garment Joint Stock Company, and holds indirect control in 06 companies including: Saigon 3 Jean Co., Ltd., Thanh Cong Securities Joint Stock Company, Bong Bach Tuyet Joint Stock Company, Bach Tuyet Kotton Co., Ltd., Thanh Cong Fund Management Co., Ltd., Thanh Cong Investment Fund. In addition, the Company directly invests in the associated company, Ho Chi Minh City Medical Import and Export Joint Stock Company.

♣ Company organizational structure:



- Subsidiaries:

| No. | Company Name | Head Office Address | Contributed capital rate | Benefit rate | Voting rate |
|-----|--|--|--------------------------|--------------|-------------|
| 1 | Sai Gon 3 Capital Investment Company Limited | 6 Ho Tung Mau street, Nguyen Thai Binh ward, District 1, HCMC | 100,00% | 100,00% | 100,00% |
| 2 | Sai Gon Leather Joint Stock Company | 71/1 Quang Trung street, Ward 12, Go Vap District, HCMC | 99,99% | 99,99% | 99,99% |
| 3 | Sai Gon 3 Garment Joint Stock Company | No.47, Road 17, Quarter 3, Hiep Binh Phuoc Ward, Thu Duc City, HCMC | 99,76% | 99,76% | 99,76% |
| 4 | Sai Gon 3 Jean | N2-D2 Street, Nhon | 99,76% | 99,76% | 100% |

| No. | Company Name | Head Office Address | Contributed capital rate | Benefit rate | Voting rate |
|-----|--|--|--------------------------|--------------|-------------|
| | Co.,LTD | Trach Textile Industrial, Hiep Phuoc commune, Nhon Trach District, Dong Nai Province | | | |
| 5 | Thanh Cong Securities Company | Floor 2, 6 Ho Tung Mau, Nguyen Thai Binh ward, District 1, HCMC | 57,76% | 57,76% | 57,76% |
| 6 | Bong Bach Tuyet Joint Stock Company | 550 Au Co street, Ward 10, Tan Binh District, HCMC | 46,21% | 46,21% | 50,24% |
| 7 | Bach Tuyet Kotton Company Limited | 550 Au Co street, Ward 10, Tan Binh District, HCMC | 46,21% | 46,21% | 100% |
| 8 | Thanh Cong Asset Management Company Limited (TCAM) | 550 Au Co street, Ward 10, Tan Binh District, HCMC | 57,76% | 57,76% | 100% |
| 9 | Thanh Cong Investment Fund | 550 Au Co street, Ward 10, Tan Binh District, HCMC | 58,50% | 58,50% | 99,90% |

- Associated companies:

| Stt | Company Name | Head Office Address | Contributed capital rate | Benefit rate | Voting rate |
|-----|--|--|--------------------------|--------------|-------------|
| | Ho Chi Minh City Medical Import Export Joint Stock Company | 181 Nguyen Dinh Chieu street, Vo Thi Sau Ward, District 3, HCMC | 24,79% | 24,79% | 24,79% |

4. Development orientations

- Main objectives of the Company
 - + Focus on achieving consolidated revenue and profit targets for SG3 Group and its subsidiaries in 2025.
 - + Conduct a strong restructuring of the management system, human resources, and work processes with a streamlined and efficiency-oriented direction.

- + Promote digital and technological transformation, apply artificial intelligence (AI) in production, business, and service activities to enhance performance and competitive capacity.
- + Further improve the corporate governance system across all member companies.
- + Continue diversifying and expanding export markets, seeking and exploring new markets and customer segments. Leverage advantages from free trade agreements to quickly access and deliver products to markets such as the UK, Canada, Australia, and the EU region
- Development strategies in medium and long term.
 - + Upgrade the information technology system, apply advanced technologies in management and customer service.
 - + Specialize production to increase competitiveness and expand export markets to mitigate tariff risks.
 - + Expand markets and research, invest in the development of additional products in the healthcare sector.
 - + Conduct prudent investment activities to ensure capital safety.
- Sustainability goals (environmental, social and community) and key programs related to the Company's short- and medium-term.
- Corporate objectives with regard to Corporate environment, society and community Sustainability
 - + Subsidiaries in the manufacturing sector of the Group always aim for sustainable development by focusing on environmental protection and strictly complying with legal regulations related to environmental protection. Ensure no environmental pollution or negative impact on residents near factories and adhere to regulations of industrial parks where the factories are located.
 - + SG3 Group, as a multi-sector conglomerate, recognizes the importance and value of its workforce. With the mission of being the "second home" for employees, the Group prioritizes policies to care for the material and spiritual well-being of all staff.
 - + Social Responsibility: SG3 Group and its subsidiaries maintain annual charitable activities through many organized programs. In addition to participating in activities initiated by governmental bodies and associations to support the community, the Group also independently organizes programs to demonstrate its concern and social responsibility in the localities where it operates.

5. Risks.

5.1 Legal risks

As a corporate group with multiple subsidiaries operating across various sectors such as garment manufacturing and export, healthcare, finance, and securities, SG3 Group is subject to a broad range of applicable legal and regulatory frameworks. Any change in relevant policies and regulations may have varying degrees of impact on the Company's business operations.

As a developing country increasingly integrated into the global economy, Vietnam continues

to improve its legal framework to align with the realities of socio-economic development and international commitments. In this context, SG3 Group places strong emphasis on compliance with prevailing regulations and actively monitors and updates relevant legal documents to mitigate potential legal risks during the course of its operations.

5.2 Risks Related to Labour Supply

SG3 Group is a multi-industry corporation, with member companies operating in various sectors, including textiles and garments. The textile and garment industry is highly labour-intensive, and recruiting skilled workers remains a major challenge for both domestic enterprises and SG3 Group. This difficulty is compounded by intense competition and the ongoing shift of labor towards other industries.

5.3 Foreign Exchange Risk

Foreign exchange risk remains one of the persistent business challenges for enterprises. Exchange rate volatility and complexity have significant impacts on both the cost of imported input materials and corporate revenue.

SG3 Group, through its subsidiaries operating in the garment and healthcare sectors with frequent import and export activities, continuously assesses the potential impact of exchange rate fluctuations. The Company is particularly exposed to movements in the USD/VND exchange rate, as the majority of its input materials are imported, while export revenues from garment operations are mainly derived from markets such as the United States, Japan, and Europe.

To mitigate exchange rate risks, the management has implemented a policy of diversifying sources of input materials and closely monitoring exchange rate developments as well as broader economic and financial trends.

5.4 Raw Material Risk

The textile and garment industry is inherently exposed to raw material risks, as the majority of inputs are currently imported due to the limited availability of domestically sourced materials that meet customer requirements. Consequently, any adverse fluctuations in the prices of input materials may negatively impact the Group's overall business performance.

5.5 Financial Risk

The financial sector is inherently associated with a high risk profile. SG3 Group has member companies operating in this field, including a securities company and an investment fund management company. The performance of the stock market is influenced by a range of factors such as macroeconomic conditions, industry dynamics, and the performance of listed companies themselves. Market volatility can result in fluctuations in the Group's revenue and profitability.

To mitigate this risk, the Group's financial subsidiaries have adopted a portfolio diversification strategy aimed at minimizing exposure and enhancing the stability of investment returns

5.6 Tariff Risks

The imposition of reciprocal tariff policies by the United States, along with Vietnam being classified among countries subject to the highest tariff rates, has significantly impacted Vietnamese exporters to the U.S. market — including SG3 Group. In response to this risk, the Company has adopted a strategic orientation to diversify and expand its export markets to other countries, thereby mitigating potential tariff-related impacts.

5.7 Other Risks

In addition to the aforementioned risk factors, SG3 Group may also be exposed to certain force majeure risks such as natural disasters, wars, or large-scale epidemics. Although such events occur infrequently, their potential consequences can be extremely severe and may directly affect the Group's business operations and long-term development.

II. OPERATION SITUATION IN THE YEAR

- 1. Situation of production and business operations
- a. Results of business operations in the year

Unit: VND

| No. | Items | Year 2023 | Year 2024 |
|-----|-------------------------------------|-------------------|-------------------|
| 1. | Total revenue | 1.606.336.776.554 | 1.950.864.824.585 |
| 1.1 | Net revenue | 1.287.230.799.205 | 1.569.304.931.460 |
| 1.2 | Financial income | 317.601.386.584 | 372.607.344.713 |
| 1.3 | Other income | 1.504.590.765 | 8.952.548.412 |
| 2. | Total expenses | 1.391.395.553.046 | 1.943.142.139.582 |
| 2.1 | Cost of sales | 1.035.510.925.402 | 1.294.167.252.659 |
| 2.2 | Financial expenses | 86.483.162.110 | 296.096.143.891 |
| 2.3 | Selling expenses | 70.904.369.349 | 102.911.447.289 |
| 2.4 | General and administration expenses | 191.748.007.679 | 246.991.874.790 |
| 2.5 | Other expenses | 6.749.088.506 | 2.975.420.953 |
| 3. | Gain in joint ventures, associates | 1.491.944.475 | 2.383.293.353 |
| 4. | Total accounting profit before tax | 216.433.167.983 | 10.105.978.356 |
| 5. | Profit after tax | 166.192.125.441 | 2.210.840.064 |
| 6. | Basic earnings per share | 1.555 | 83 |

Source: Consolidated audited financial report for the year 2024

b. Implementation situation/actual progress against the plan:

The Company's business performance in 2024 compared to the approved targets and the results of 2023 is as follows:

Unit: Billion VND

| No. | Items | Plan 2024 | Actual 2024 | Actual 2023 | %Actual/ Plan 2024 | %Actual 2024/2023 |
|-----|---------------------------------------|-----------|-------------|----------------|-----------------------|-------------------|
| 1 | Net revenue | 1.428,2 | 1.569,3 | 1.287,23 | 109,9% | 121,9% |
| 2 | Total revenue, other income | 1.622,5 | 1.950,9 | 1.606,00 | 120,2% | 121,5% |
| 3 | Total accounting profit before tax | 125,3 | 10,1 | 216,43 | 8,1% | 4,7% |
| 4 | Profit after tax | 92,9 | 2,2 | 166,19 | 2,4% | 1,3% |
| 5 | Profit after tax of Parent Company | 53,3 | 7,7 | 118,82 | 14,4% | 6,5% |

By the end of 2024, the Company recorded a post-tax profit of VND 2.2 billion, equivalent to only 2.4% of the 2024 target. This figure represents a 98.7% decrease compared to 2023, primarily due to the following reasons:

- + Decline in profit from garment operations and financial investment activities;
- + Increase in financial expenses in 2024 due to the provision for the devaluation of securities investments;
- + General and administrative expenses rose by VND 55.24 billion (equivalent to 28.8%) compared to 2023, mainly due to provisions for bad debts and debt write-offs related to customers filing for bankruptcy protection.

2. Organization and Human resource

2.1 List of the Board of Management:

| No. | Name | Position | Shareholding as of December 31, 2024 |
|-----|----------------------|--------------------|---|
| 1 | Mr. Nguyen Quoc Viet | BOD Member cum CEO | 20,23% |
| 2 | Mr. Ta Hoang Son | Chief Accountant | 0,89% |

2.2 Executive Board Summary

☐ Mr Nguyen Quoc Viet

- Position: Member of the Board of Directors, General Director
- Professional Qualification: Finance Accounting
- Career Background:
 - 01/2023 Present: Member of the Members' Council, Thanh Cong Fund Management Co., Ltd.

- 04/2022 Present: Member of the Board of Directors, Southern Battery Joint Stock Company
- 02/2022 Present: Vice Chairman of the Board, Thanh Cong Securities Joint Stock Company
- 04/2022 07/2024: Member of the Audit Committee, Ho Chi Minh City Foreign Trade and Investment Development JSC
- 11/2021 06/2024: Member of the Board of Directors, Ho Chi Minh City Foreign Trade and Investment Development JSC
- 10/2021 04/2022: Member of the Board of Directors, Saigon Leather Garment Joint Stock Company
- 12/2020 06/2023: Vice Chairman of the Board, Ho Chi Minh City Medical Import Export JSC
- 07/2020 12/2020: Member of the Board of Directors, General Director, Ho Chi Minh City Medical Import Export JSC
- 01/2019 Present: General Director, Saigon 3 Group Development Investment Joint Stock Company
- o 12/2019 Present: Member of the Members' Council, Saigon 3 Jean Co., Ltd.
- o 07/2021 Present: Deputy General Director, Saigon 3 Jean Co., Ltd.
- o 2019 06/2021: General Director, Saigon 3 Jean Co., Ltd.
- 2019 Present: Member of the Members' Council, Saigon 3 Capital Investment Co., Ltd.
- 2018 05/2020: Member of the Board of Directors, Thanh Cong Securities Joint Stock Company
- 2018 Present: Member of the Board of Directors, Saigon 3 Group Development Investment Joint Stock Company
- 2017 05/2020: Member of the Board of Directors, Saigon Leather Garment Joint Stock Company
- 2017 Present: Member of the Board of Directors, Saigon 3 Garment Joint Stock Company
- 2017 2019: Member of the Board of Directors, Saigon 3 Investment Consulting and Trading Services JSC
- 2016 2017: Member of the Members' Council, Saigon 3 Trading Service Investment Consulting One-Member Co., Ltd.
- o 2016 Present: General Director, Saigon 3 Garment Joint Stock Company
- 2013 2016: General Director, Ho Chi Minh City Foreign Trade and Investment Development JSC
- o 2011 2013: Investment Department Manager, Bamboo Capital
- o 2007 2011: Deputy Investment Director, Sacombank Securities

☐ Mr Ta Hoang Son

- Position: Chief Accountant, Saigon 3 Group Development Investment Joint Stock Company
- Professional Qualification: Financial Accounting
- Career Background:
 - 01/2021 Present: Authorized Information Disclosure Officer, Saigon 3 Group Development Investment Joint Stock Company
 - 07/2020 Present: Deputy General Director, Saigon 3 Garment Joint Stock Company
 - 05/2020 Present: Chairman of the Board, Saigon Leather Garment Joint Stock Company
 - 08/2018 Present: Chief Accountant, Saigon 3 Group Development Investment Joint Stock Company
 - 06/2018 05/2020: Member of the Supervisory Board, Thanh Cong Securities Joint Stock Company
 - o 2016 Present: Chief Financial Officer, Saigon 3 Garment Joint Stock Company
 - 2010 2016: Chief Executive Officer, Finewines Co., Ltd.
 - 2003 2010: Chief Accountant / Deputy General Director, Vietnam Lubricants and Chemicals JSC
 - o 2001 2002: Chief Accountant, Viet BD Steel Company

2.3. Changes in the Board of Management:

On January 3, 2024, the Board of Directors approved the reappointment of Mr. Nguyễn Quốc Việt as the CEO.

- 2.4. Number of staffs. Brief information and changes on the employee's policies:
- As of December 31, 2024, the Group had a total of 2,700 employees.
- Summary of Employee Policies and Related Changes:
 - + Depending on the nature of their business operations, member companies apply their own human resource policies tailored to their business models and industry sectors.
 - + SG3 Group and its subsidiaries across various sectors prioritize both the material and spiritual well-being of employees, while also providing opportunities and encouragement for staff to participate in professional development programs to meet the operational needs and evolving direction of the Company.
 - + In addition to bonuses provided during Lunar New Year (Têt) and other major public holidays as stipulated in the Collective Labor Agreement, member companies also implement timely incentive schemes to reward teams and individuals who demonstrate innovation or

outstanding performance, subject to annual business results..

+ Other policies are implemented in accordance with state regulations and applicable laws.

3. Investment activities, project implementation

- a. Major investments:
 - In 2024, SG3 Group acquired 2,366,977 shares of Ho Chi Minh City Medical Import and Export Joint Stock Company for a total consideration of VND 111,740,250,216..

The Board of Directors has approved and is currently executing a public tender offer for an additional 2,897,923 Yteco shares. Upon completion of the transaction, Yteco will become a subsidiary of SG3 Group.

b. Subsidiaries, associated companies:

Subsidiaries:

- Sai Gon 3 Garment Joint Stock Company:
- Principal business activities: Producing and trading garments
- Financial situation:

Unit: VND

| No. | Items | Year 2024 | Year 2023 | % Increase/ Decrease |
|-----|------------------------------------|-------------------|-------------------|-------------------------|
| 1 | Total revenue | 1.336.141.359.844 | 1.189.923.171.400 | 12,3% |
| 3 | Total accounting profit before tax | 9.305.903.268 | 103.219.785.009 | -91,0% |

- Sai Gon 3 Capital Investment Company Limited:
- Principal business activities: Financial Services Support
- Financial situation:

Unit: VND

| No. | Items | Year 2024 | Year 2023 | % Increase/ Decrease |
|-----|------------------------------------|-----------------|-----------------|-------------------------|
| 1 | Total revenue | 102.242.922.603 | 123.568.258.391 | -17,3% |
| 2 | Total accounting profit before tax | 28.182.931.690 | 42.969.458.350 | -34,4% |

- Sai Gon Leather Joint Stock Company:
- Principal business activities: Trading leather garments
- Financial situation:

| No. | Items | Year 2024 | Year 2023 | % Increase/ Decrease |
|-----|------------------------------------|------------------|-----------------|-------------------------|
| 1 | Total revenue | 26.349.805.894 | 8.076.554.890 | 226,3% |
| 2 | Total accounting profit before tax | (21.349.676.967) | (7.738.064.443) | 175,9% |

• Sai Gon 3 Jean Co.,LTD:

 Principal business activities: Finishing textile products, producing ready-made garments, sewing clothes, trading real estate, land use right of owners, users or lessees, producing knitted fabric, crocheted fabric and other nonwovens, repairing machinery, equipment, constructing civil engineering works, performing civil engineering design, installing industrial machinery and equipment.

- Financial situation:

Unit: VND

| No. | Items | Year 2024 | Year 2023 | % Increase/ Decrease |
|-----|------------------------------------|------------------|------------------|-------------------------|
| 1 | Total revenue | 124.802.797.721 | 118.201.872.238 | 5,6% |
| 2 | Total accounting profit before tax | (44.401.197.063) | (18.653.635.117) | 138,0% |

• Thanh Cong Securities Company:

- Principal business activities: Providing securities brokerage, proprietary trading, securities issuance guarantees and securities investment consultancy services.

- Financial situation:

Unit: VND

| No. | Items | Year 2024 | Year 2023 | % Increase/ Decrease |
|-----|------------------------------------|-----------------|-----------------|-------------------------|
| 1 | Total revenue | 176.973.643.228 | 164.928.422.688 | 7,3% |
| 2 | Total accounting profit before tax | 53.110.572.970 | 61.345.085.753 | -13,4% |

• Bong Bach Tuyet Joint Stock Company:

Principal business activities: Manufacturing medical bandage and gauze of all kinds; manufacturing medical cotton, sanitary napkins and other products from cotton.

- Financial situation:

| No. | Items | Year 2024 | Year 2023 | % Increase/ Decrease |
|-----|------------------------------------|-----------------|-----------------|-------------------------|
| 1 | Total revenue | 206.604.152.362 | 162.924.312.873 | 26,8% |
| 2 | Total accounting profit before tax | 18.052.850.828 | 8.199.593.413 | 120,2% |

- Bach Tuyet Kotton Company Limited:
- Principal business activities: Wholesaling medical equipment, medical bandage and gauze, medical cotton of all kinds; wholesaling pharmaceutical products and medical instruments; wholesaling medical masks; wholesaling soaps, detergents, polishes and sanitary products.
- Financial situation:

Unit: VND

| No. | Items | Year 2024 | Year 2023 | % Increase/ Decrease |
|-----|------------------------------------|----------------|----------------|-------------------------|
| 1 | Total revenue | 95.220.241.137 | 37.401.033.588 | 154,6% |
| 2 | Total accounting profit before tax | 6.253.220.131 | 2.651.657.344 | 135,8% |

- Thanh Cong Asset Management Company Limited (TCAM):
- Principal business activities: Managing securities investment fund, securities portfolio, providing consultancy on securities investment
- Financial situation:

Unit: VND

| No. | Items | Year 2024 | Year 2023 | % Increase/ Decrease |
|-----|------------------------------------|----------------|----------------|-------------------------|
| 1 | Total revenue | 33.461.933.898 | 10.661.212.657 | 213,9% |
| 2 | Total accounting profit before tax | 25.227.803.618 | 4.849.280.888 | 420,2% |

- Thanh Cong Investment Fund (TCIF)
- Principal business activities: Investing in securities or other forms of investment assets, including real estate.

Unit: VND

| No. | Items | Year 2024 | Year 2023 | % Increase/ Decrease |
|-----|------------------------------------|----------------|----------------|-------------------------|
| 1 | Total revenue | 27.636.623.443 | 18.494.676.347 | 49,4% |
| 2 | Total accounting profit before tax | 15.074.525.664 | 8.969.869.552 | 68,1% |

- ♣ Associated company: Ho Chi Minh City Medical Import and Export Joint Stock Company:
- Principal business activities: Trading, importing and exporting pharmaceuticals, pharmaceutical raw materials, medical equipment, vaccines, biological products, testing chemicals, cosmetics, milk, nutrients, eyeglasses; providing import and export services and customs tax declaration; repairing and maintaining medical machinery and equipment; leasing warehouses and offices
- Financial situation:

Unit: VND

| No. | Items | Year 2024 | Year 2023 | % Increase/ Decrease |
|-----|------------------------------------|-----------------|-----------------|-------------------------|
| 1 | Total revenue | 751.295.221.880 | 609.208.330.545 | 23,3% |
| 2 | Total accounting profit before tax | 11.202.793.389 | 10.723.670.344 | 4,5% |

4. Financial situation

a. Financial situation

Unit: VND

| Quota | Year 2023 | In 2024 | % Increase/ Decrease |
|----------------------|-------------------|-------------------|----------------------|
| Total Assets | 4.565.718.286.672 | 5.263.418.643.986 | 15,3% |
| Net revenue | 1.287.230.799.205 | 1.569.304.931.460 | 21,9% |
| Net operating profit | 221.677.665.724 | 4.128.850.897 | -98,1% |
| Other profit | (5.244.497.741) | 5.977.127.459 | -214,0% |
| Profit before tax | 216.433.167.983 | 10.105.978.356 | -95,3% |
| Profit after tax | 166.192.125.441 | 2.210.840.064 | -98,7% |
| Dividend yield | 5% | Expected 5% | |

Source: Consolidated audited financial report for the year 2024

Note: In 2024, the Company paid a 10% cash dividend, including the remaining 5% dividend for the 2022 fiscal year and a 5% dividend for 2023.

b. Major financial indicators

| Items | Năm/ Year 2023 | Năm/ Year 2024 | Ghi chú/ Note |
|--|-------------------|-------------------|------------------|
| 1. Chỉ tiêu về khả năng thanh toán/ | | | |
| + Short-term payment ratio: | | | |
| Current Assets/Current Liabilities | 2,43 | 1,63 | |
| + Quick payment ratio: | | | |
| (Current Assets – Inventory Short)/term debt | 2,29 | 1,46 | |
| 2. Capital structure indicators | | | |
| + Debt/Total Assets Ratio | 0,37 | 0,47 | |
| + Debt/Equity Ratio | 0,60 | 0,89 | |
| 3. Performance indicators | | | |
| + Inventory Turnover: | | | |
| Cost of goods sold/Average inventory | 5,53 | 4,67 | |
| + Total Asset Turnover | | | |
| Net Revenue/Average Total Assets | 0,30 | 0,32 | |
| 4. Profitability indicators | | | |
| + Profit after tax/ Net revenue | 12,91% | 0,14% | |
| + Profit after tax/ Total capital | 5,82% | 0,08% | |
| + Profit after tax/ Total assets | 3,64% | 0,04% | |
| + Profit from business activities/ Net revenue | 17,22% | 0,26% | |

Source: Consolidated audited financial report for the year 2024

5. Shareholder structure, change of owner's investment capital

(List of securities holders consolidated by the Vietnam Securities Depository and Clearing Corporation as of December 31, 2024)

a. Shares:

- Total number of shares as of December 31, 2024: 75,464,700 shares
- Type of shares: Common shares
- Par value: VND 10,000 per share
- Number of freely transferable shares as of December 31, 2024: 75,464,700 shares
- Number of restricted shares (in accordance with legal regulations, the Company's Charter, or shareholder commitments): 0 shares

b. Shareholder structure:

As of the most recent record date, the Company had a total of 354 shareholders. The shareholding structure is classified based on ownership proportions, including: major shareholders (holding 5% or more of total shares) and minority shareholders; institutional shareholders and individual shareholders; state shareholders and other shareholders; domestic shareholders and foreign shareholders.

♣ By ownership ratio:

There are 03 major shareholders, collectively holding 33,191,685 shares, equivalent to 43.98% of the Company's total voting shares.

| STT | Shareholder | Number of shares | Rate (%) |
|-----|--|------------------|----------|
| I | Major shareholders | 38.408.081 | 43,98 |
| 1 | Hung Phuc Investment Joint Stock Company | 13.944.429 | 18,48 |
| 2 | Pham Xuan Hong | 3.977.727 | 5,27 |
| 3 | Nguyen Quoc Viet | 15.269.529 | 20,23 |
| II | Other shareholders | 42.273.015 | 56,02 |

♣ By the shareholder institutional and individual:

There are 05 institutional shareholders, holding a total of 14,090,029 shares, equivalent to 18.67% of the Company's total voting shares.

♣ By the shareholders' state and other:

The Company has no state shareholders.

♣ Breakdown by domestic shareholders and foreign shareholders:

There is 01 foreign shareholder, holding 700 shares, equivalent to 0.000927% of the Company's total voting shares.

c. Changes in Owner's Equity Capital::

There were no changes to the Company's charter capital in 2024.

d. Treasury Share Transactions::

None

e. Other Securities::

None

6. Environmental and Social Impact Report

Saigon 3 Group Development Investment Joint Stock Company and its subsidiaries place strong emphasis on environmental protection and are committed to full compliance with applicable regulations.

6.1. Compliance with Environmental Protection Laws:

- Number of violations or penalties due to non-compliance with environmental laws and regulations: None
- Total amount of fines related to environmental non-compliance: None

6.2. Labor-Related Policies

a) Number of Employees and Average Salary:

As of December 31, 2024, the Group employed a total of **2,700 staff members**, primarily concentrated in subsidiaries operating in the manufacturing sector.

b) Labor Policies Ensuring Health, Safety, and Employee Welfare:

Depending on the nature of their business operations, each subsidiary implements labor policies suited to its industry. All companies maintain internal regulations, labor rules, and collective labor agreements. The Company is committed to fully complying with all labor-related laws and social policies as stipulated under Vietnamese legislation and international standards.

Office spaces and manufacturing facilities are modern, spacious, and fully equipped to support productivity and ensure employee health and safety.

c) Employee Training Activities:

SG3 Group consistently prioritizes human resource development and succession planning. Operating across multiple sectors and drawing talent from diverse sources, the Group's subsidiaries collaborate with universities, reputable consulting firms, and industry experts to enhance the professional knowledge and skills of their employees.

Subsidiaries in the manufacturing sector regularly organize periodic in-house training programs for new workers to support smooth onboarding and integration.

6.3. Community Responsibility Report.

SG3 Group remains committed to undertaking social responsibility initiatives and contributing to community development. The Group actively participates in philanthropic and welfare activities, reinvesting part of its business profits to support societal well-being.

6.4. Green Capital Market Activities (as per SSC Guidelines).

In 2024, SG3 Group has not yet participated in the green capital market.

III. REPORTS AND ASSESSMENTS OF THE BOARD OF MANAGEMENT

1. Assessment of operating results

1.1. Garment and Wash Production Activities:

- Amid global economic fluctuations and soaring inflation, consumers in 2024 tended to cut back on non-essential spending, leading to a decline in global purchasing power. Many major brands were forced to close retail stores to restructure their operations, which negatively impacted garment manufacturing activities. As a result, the business performance of Saigon 3 Garment Joint Stock Company fell short of its annual targets.
- Furthermore, the increasing emphasis on sustainability has driven customers to demand "greener" operations and better employee welfare, while still expecting competitive pricing. These demands have significantly pressured the already-thin profit margins of garment companies in general, and SG3 Group's garment production activities in particular.
- Although SG3 Jean's production and business results did not meet planned targets, there were notable positives, including the acquisition of new clients, engagement with potential customers, and enhanced support for the garment factory's operations.

1.2. Medical Equipment Production and Business Activities:

In 2024, Bong Bach Tuyet and Bach Tuyet Kotton adapted swiftly to shifting consumer trends. Not only did they protect their market share in traditional distribution channels, but they also significantly expanded sales via e-commerce platforms in an effort to sustain growth.

In addition to market expansion, the companies diversified their product portfolios, introduced higher value-added products, and improved cost control and risk management — all of which created a strong foundation for sustainable development. As a result, profit outcomes were highly positive and exceeded initial targets.

1.3. Investment, Finance, and Securities Activities:

The year 2024 presented a mix of opportunities and challenges for the business. The market remained volatile, with liquidity still constrained. The Board of Directors and management teams of member companies closely monitored market developments and made timely adjustments to align their business strategies accordingly.

With a strong focus on capital preservation, SG3 Group adopted a prudent approach to investment amid ongoing market instability. The business, investment, and service activities of financial subsidiaries came close to meeting their profit targets — reflecting the dedication and efforts of their executive teams.

- The Company's achievements:

- + The Group's healthcare subsidiaries successfully adapted to changing consumer behavior and achieved strong performance through the expansion of e-commerce sales channels.
- + The Group's Information Technology Department developed an online meeting and e-voting platform for General Meetings of Shareholders (GMS), which has been successfully deployed

for member companies within the Group.

2. Financial situation

a. Assets

Unit: VND

| | | | | % |
|-----|-----------------------------------|-------------------|-------------------|-----------|
| No. | Items | 31/12/2023 | 31/12/2024 | Increase/ |
| | | | | Decrease |
| I | Short-term receivables | 2.174.575.668.103 | 1.714.378.355.009 | -21,2% |
| 1 | Short-term trade receivables | 324.105.473.571 | 615.914.277.258 | 90,0% |
| 2 | Short-term prepayments to | 10.719.449.902 | 5.102.087.016 | -52,4% |
| 2 | suppliers | 10.719.449.902 | 3.102.067.010 | -32,470 |
| 3 | Receivables for short-term loans | 1.772.809.843.854 | 1.137.470.135.874 | -35,8% |
| 4 | Other short-term receivables | 119.621.592.724 | 31.035.961.126 | -74,1% |
| 5 | Allowance for short-term doubtful | (52.680.691.948) | (75.144.106.265) | 42,6% |
| 3 | debts | (32.000.091.940) | (73.144.100.203) | 42,070 |
| 6 | Deficit assets for treatment | 0 | - | |
| II | Long-term receivables | 44.120.522.392 | 712.299.867.501 | 1514,4% |
| 1 | Receivables for long-term loans | 27.644.836.994 | 647.020.000.000 | 2240,5% |
| 2 | Other long-term receivables | 16.475.685.398 | 65.279.867.501 | 296,2% |
| | Total | 2.218.696.190.495 | 2.426.678.222.510 | 9,4% |

Source: Consolidated audited financial report for the year 2024

Total assets in 2024 reached VND 2,427 billion, representing an increase of 9.4% compared to 2023. Of this amount, current assets accounted for 70.6% of the total asset structure.

b. Debt Payable

Unit: VND

| | | | | % |
|-----|-------------------------------------|-------------------|-------------------|-----------|
| No. | Items | 31/12/2023 | 31/12/2024 | Increase/ |
| | | | | Decrease |
| Ι | Current liabilities | 1.413.336.492.734 | 2.131.291.272.286 | 50,8% |
| 1 | Short-term trade payables | 111.140.804.379 | 165.590.401.330 | 49,0% |
| 2 | Short-term advances from customers | 9.675.892.540 | 9.855.844.489 | 1,9% |
| 3 | Taxes and other obligations to the | | | |
| 3 | State Budget | 40.173.261.189 | 28.412.477.302 | -29,3% |
| 4 | Payables to employees | 80.435.650.250 | 78.832.692.960 | -2,0% |
| 5 | Short-term accrued expenses | 30.406.972.045 | 31.192.289.015 | 2,6% |
| 6 | Short-term unearned revenue | 0 | 36.505.440 | #DIV/0! |
| 7 | Other short-term payables | 14.201.679.461 | 91.012.425.177 | 540,9% |
| 8 | Short-term borrowings and financial | | | |
| 0 | leases | 1.098.655.896.113 | 1.697.712.299.816 | 54,5% |

| | | | | % |
|-----|------------------------------------|-------------------|-------------------|-----------|
| No. | Items | 31/12/2023 | 31/12/2024 | Increase/ |
| | | | | Decrease |
| 9 | Bonus and welfare funds | 28.646.336.757 | 28.646.336.757 | 0,0% |
| II | Non-current liabilities | 295.747.520.204 | 349.787.396.319 | 18,3% |
| 1 | Long-term accrued expenses | 1.259.999.999 | 26.497.047.941 | 2002,9% |
| 2 | Other long-term payables | 997.590.940 | 178.200.000 | -82,1% |
| 3 | Long-term borrowings and financial | | | |
| 3 | leases | 216.361.453.487 | 235.226.647.808 | 8,7% |
| 4 | Deferred income tax liability | 70.888.910.578 | 81.666.145.620 | 15,2% |
| 5 | Provisions for long-term payables | 6.239.565.200 | 6.219.354.950 | -0,3% |
| | Total | 1.709.084.012.938 | 2.481.078.668.605 | 45,2% |

Source: Consolidated audited financial report for the year 2024

3. Improvements in organizational structure, policies, and management.

- In an effort to enhance operational efficiency, the Company consistently promotes improvements to its management systems. All member companies have implemented ERP management software to support their business operations.
- In 2024, the Company introduced several management improvements, including:
 - + Reviewing and restructuring the organizational model to better reflect actual operations, in collaboration with L&A Consulting to develop a competency assessment framework (competency dictionary) for the garment manufacturing company.
 - + Implementing E-office management software at the Group's securities subsidiary.
 - + Regularly reassessing suppliers to ensure input quality and optimize supply chain performance.
 - + Introducing timely reward policies to recognize initiatives and improvements that enhance business efficiency and reduce costs.

4. Development plans in future:

- Implement a comprehensive restructuring of member companies, focusing on streamlining management structures, personnel, and workflows to enhance operational efficiency.
- Focus on improving product quality to maintain customer trust and strengthen competitiveness.
- Diversify product categories in manufacturing to align with market demands and adopt production specialization by product lines to increase competitive advantages.
- Accelerate digital transformation and technology adoption, integrating artificial intelligence (AI) into business, production, and service activities to improve productivity and enhance competitiveness.
- Expand into domestic garment production and business to capture opportunities in the local market.

5. Explanation of the Board of Management for auditor's opinions:

None

6. Assessment Report related to environmental and social responsibilities of the Company

a. Environmental Performance Indicators (water consumption, energy use, emissions, etc.).

SG3 Group strictly complies with all environmental regulations set forth by governmental authorities and adheres to proper waste treatment procedures. Manufacturing subsidiaries within the Group fulfill their obligations by submitting annual environmental reports—including wastewater, air emissions, and hazardous waste—to the Department of Natural Resources and Environment and other relevant agencies in accordance with regulations.

b. Labor-Related Evaluation

SG3 Group complies fully with labor laws and regulations, ensuring all employee rights and benefits are implemented in accordance with legal requirements. The Company is committed to improving employee welfare, and many of SG3 Group's internal benefit policies exceed statutory requirements.

c. Corporate Social Responsibility Toward Local Communities

SG3 Group complies with local regulations and annually contributes to poverty alleviation initiatives in local communities, in accordance with its capacity and resources.

In addition, the Company provides stable employment opportunities for both local workers and labor from other regions.

IV. ASSESSMENTS OF THE BOARD OF DIRECTORS ON THE COMPANY'S OPERATION (FOR JOINT STOCK COMPANIES)

1. Assessments of the Board of Directors on the Company's operation, including the assessment related to environmental and social responsibilities.

The Company operates under a holdings model with multiple subsidiaries. As such, the Parent Company does not generate revenue from business operations; instead, its revenue is derived from financial activities.

In 2024, the global landscape remained challenging, marked by economic and political instability and soaring inflation. Domestically, economic recovery was slow and growth was uneven across sectors. Businesses continued to face headwinds from market volatility, exchange rate fluctuations, rising input material costs, and increasingly stringent requirements for product quality and sustainability.

Given these unfavorable market conditions, several subsidiaries experienced considerable challenges in their business operations. As a result, the Group's overall business performance in 2024 did not meet the targets set by the Annual General Meeting of Shareholders.

In line with its tradition of solidarity and support, SG3 Group implemented a scholarship and hardship assistance program in 2024 for employees and their children facing difficult circumstances. The initiative was made possible through the contributions of Company

leadership, staff, and financial sponsorship from member companies, raising a total of VND 391,232,000.

SG3 Group places strong emphasis on both the material and spiritual well-being of its workforce. The "Người Sài Gòn 3" Support Fund has long stood by the families of SG3 Group, providing assistance in times of hardship. The Fund has supported workers suffering from illness, offered deferred-repayment loans, and donated "Trade Union Homes" to employees in need. Since its inception, the Fund has:

- Assisted 58 workers facing illness or financial hardship with a total of VND 717 million,
- Provided 163 deferred-repayment loans totaling nearly VND 3.12 billion,
- Donated 10 Trade Union Homes with a total contribution of over VND 550 million.

2. Assessment of Board of Directors on Board of Management's performance

Based on applicable laws and the Company's Charter, the Board of Directors (BOD) has exercised its supervisory role over the General Director and the executive management of subsidiary companies. The BOD actively participated in periodic meetings, monitored, and supervised the execution of the business plan through monthly operational reports and forward-looking plans submitted by management. Following its oversight of the Company's operations in 2024, the Board of Directors offers the following assessments:

- The Board of Directors highly appreciates the efforts of the executive teams of member companies in strengthening management systems and improving business operations to enhance efficiency. However, due to external market and customer-related factors, the Group's consolidated profit for 2024 did not meet the planned targets. The detailed business performance of each subsidiary will be presented by the General Director in the 2024 Business Operations Report.
- The activities of the Company and its subsidiaries have been carried out in compliance with applicable laws and the Company's Charter.

The Board of Directors acknowledges that the General Director and subsidiaries have properly implemented the resolutions of the BOD and the General Meeting of Shareholders (GMS), and have reported information in a timely manner to facilitate appropriate supervision in accordance with regulations.

3. Plans and orientations of the Board of Directors

- Focus on achieving consolidated revenue and profit targets for SG3 Group and its subsidiaries in 2025.
- Undertake a comprehensive restructuring of management systems, human resources, and workflows toward a lean and efficiency-driven model.
- Promote digital transformation and technology adoption, leveraging artificial intelligence (AI) in production, business, and service operations to enhance productivity and competitiveness.
- Further strengthen the corporate governance framework across all member companies.
- Manage shareholder capital safely and effectively.

- Ensure accurate, transparent, and timely disclosure of the Company's operational performance to investors and shareholders.

V. CORPORATE GOVERNANCE

1. Board of Directors

a. Members and structure of the Board of Directors:

| N | Board of Director' | D ::: | Shareholding as of December 31, 2024 Number of Shares Ratio | |
|-----|--------------------|---------------------------|---|--------|
| No. | member | Position | | |
| 1 | Nguyen Khanh Linh | Chairman | - | - |
| 2 | Pham Xuan Hong | Vice Chairman | 3.977.727 | 5,27% |
| 3 | Nguyen Quoc Viet | BOD Member, CEO | 15.269.529 | 20,23% |
| 4 | Nguyen Ngoc Diep | BOD Member | 2.757.808 | 3,65% |
| 5 | Nguyen Dang Khoa | Independent BOD Member | - | - |

↓ List of BOD Members Holding Positions in Other Companies:

| No. | Member | Positions held at other organizations |
|-----|------------------------|---|
| | | + Vice Chairman of the Board of Directors, General Director and Legal Representative of Bong Bach Tuyet Joint Stock Company |
| | Nguyen Khanh Linh | + Chairman of Ho Chi Minh City Medical Import Export Joint Stock Company |
| 1 | Chairman, Legal | + Chairman of Thanh Cong Securities Company |
| | representative | + Member of the Board of Members, CEO, Legal representative of Sai Gon 3 Jean Co.,LTD. |
| | | + Chairman of the Board of Members of Thanh Cong Asset Management Company Limited. |
| | | + Chairman and Legal Representative of Sai Gon 3 Garment Joint Stock Company |
| | Pham Xuan Hong | + BOD Member of Gia Dinh Development Corperation (GDI) |
| 2 | Vice Chairman | + Chairman of the Board of Members of Sai Gon 3 Jean Co.,LTD. |
| | | + Chairman of The Ho Chi Minh City Textile and Garment - Embroidery Association |
| 3 | Nguyen Quoc Viet | + BOD Member, CEO, Legal representative of Sai Gon 3 |
| | BOD Member, CEO, Legal | Garment Joint Stock Company |

| No. | Member | Positions held at other organizations |
|-----|------------------------|---|
| | representative | + Vice Chairman of Thanh Cong Securities Company |
| | | + BOD Member of Dry Cell And Storage Battery Joint Stock Company |
| | | + Member of the Board of Members of Sai Gon 3 Capital Investment Company Limited. |
| | | + Member of the Board of Members, Deputy General Director of Sai Gon 3 Jean Co., LTD. |
| | | + Member of the Board of Members of Thanh Cong Asset Management Company Limited. |
| 4 | Nguyen Ngoc Diep | BOD Member of Directors of Sai Gon 3 Garment Joint Stock |
| 4 | BOD Member | Company |
| 5 | Nguyen Dang Khoa | Director of Anh Quan Law Firm |
| | Independent BOD Member | Director of Aim Quan Law Firm |

b. The committees of the Board of Directors:

None

c. Activities of the Board of Directors:

The Board of Directors operates in accordance with the Company's Charter and convenes on a quarterly basis or as needed in response to arising matters.

| No. | Board of Director' member | Number of meetings attended by Board of Directors | Attendance rate | Reasons for absence |
|-----|---------------------------|--|-----------------|---|
| 01 | Mr. Nguyen Khanh Linh | 16 | 100% | |
| 02 | Mr. Pham Xuan Hong | 16 | 100% | |
| 03 | Mrs. Nguyen Ngoc Diep | 15 | 93,75% | ham dự và biểu quyết/ Authorize another member of the BOD to attend and vote |
| 04 | Mr. Nguyen Quoc Viet | 16 | 100% | |
| 05 | Mr. Nguyen Dang Khoa | 16 | 100% | |

In 2024, the Board of Directors convened meetings and passed resolutions to implement the decisions of the General Meeting of Shareholders and to address other matters within its authority, including the following:

| No. | Resolution/Decision No. | Date | Content | Approval rate |
|-----|----------------------------|--------------------------------|---|---------------|
| 1 | 01/2024/NQ-HĐQT | Jan 02, 2024 | Approve the reappointment of Mr. Nguyễn Quốc Việt as CEO of Saigon 3 Group Investment and Development Joint Stock Company. Appointment term: 05 years, from January 3, 2024 | 100% |
| 2 | 02/2024/NQ-HĐQT | March 20, 2024 | Approve the extension of the time for holding the 2024 Annual General Meeting of Shareholders before June 30, 2024 | 100% |
| 3 | 03/2024/NQ-HĐQT | March 25, 2024 | Approve the signing of a loan agreement with the lender, Saigon 3 Capital Investment Co., Ltd. (a subsidiary and an affiliated organization of the BOD and the Head of the Board of Supervisors): - Loan amount: 41.850.000.000 VND - Loan interest rate:8%/year - Loan term: 12 months (from the date March 25, 2024 to March 24, 2025) | |
| 4 | 04/2024/NQ-HĐQT | April 29, 2024 | Approve of meeting the 2024 Annual General Meeting of Shareholders with the closing date for the list of shareholders being May 21, 2024, and the expected meeting date being June 20, 2024 | 100% |
| 5 | 05/2024/NQ-HĐQT | May 30, 2024 | Approve the agenda and the materials for the year 2024 General Meeting of Shareholders. Agrees to transfer 45,000 Shares of Saigon 3 Garment Joint Stock company. | 100% |
| 6 | 06/2024/NQ-HĐQT | June 11, 2024 | Approve updates and adjustments to the documents of the 2024 Annual General Meeting of Shareholders. | |
| 7 | 07/2024/NQ-HĐQT | 16/06/2024 June 16, 2024 | Approve the addition of meeting formats, changes to voting and election methods, and modifications to meeting documents at the 2024 General Shareholders' Meeting. | 100% |
| 8 | 08/2024/NQ-HĐQT | 20/06/2024 June 20, 2024 | Thống nhất bầu các chức danh trong HĐQT nhiệm kỳ mới 2024 – 2029: Approve electing the positions in the BOD for the new term 2024–2029 1. Mr. Nguyen Khanh Linh holds the position of Chairman 2. Mr. Pham Xuan Hong holds the position of Vice Chairman 3. Mrs. Nguyen Ngoc Diep holds the position of BOD Member | 100% |

| No. | Resolution/Decision No. | Date | Content | Approval rate |
|-----|----------------------------|--------------------|--|---------------|
| | | | 4. Mr. Nguyen Quoc Viet holds the position of BOD Member | |
| | | | 5. Mr. Nguyen Dang Khoa holds the position of Independent Member of the BOD | |
| 9 | 09/2024/NQ-HĐQT | June 25, 2024 | Approve the change in the legal representative from Mr.Pham Xuân Hồng - Chairman to the new legal representative, Mr.Nguyễn Khánh Linh –Chairman. | 100% |
| 10 | 10/2024/NQ-HĐQT | July 01, 2024 | Approve the selecting A&C Audit and Consulting Co., Ltd. as the auditing firm to review and audit the 2024 financial statements. | |
| | | | - Approve the policy to acquire YTC shares from Ho Chi Minh City Medical Import-Export Joint Stock Company (an associated company), exceeding 55% of the voting shares. | |
| 11 | 11/2024/NQ-HĐQT | August 14, 2024 | - Approve the policy to acquire 1,893,604 YTC shares from Saigon 3 Capital Investment Co., Ltd. | 100% |
| | | | - Approve the policy to acquire 473,373 YTC shares from Thanh Cong Asset Management Co., Ltd. | |
| 12 | 12/2024/NQ-HĐQT | August 26, 2024 | Approve the Saigon Leather Joint Stock Company to mortgage assets as collateral for the 2024 short-term credit line (total limit of VND 275 billion) at Tien Phong Commercial Joint Stock Bank (TPBank) for Thanh Cong Securities Company. | 100% |
| | | | - Approve the Company's signing of a contract to open a securities trading account with Thanh Cong Securities Company (a subsidiary; an affiliated organization of the BOD and Head of the Board of Supervisors) | |
| 13 | 13/2024/NQ-HĐQT | August 27, 2024 | - Approve the signing of a loan agreement with the lender, Saigon 3 Capital Investment Co., Ltd. (a subsidiary and an affiliated organization of the BOD and the Head of the Board of Supervisors): | 100% |
| | | | + Loan amount: 250.000.000.000 VND | |
| | | | + Assign and authorize the CEO to decide on the loan interest rate, loan term, and the timing of loan disbursement. | |
| | | | Approve SG3 Group's approval for Saigon 3 Capital Investment Co., Ltd. to SG3 Group lend. | |
| 14 | 14/2024/NQ-HĐQT | Sep 18, 2024 | - Agree to borrow/approve a margin trading loan limit and execute related transactions at Ho Chi | 1 1 1 1 7 7 0 |

| No. | Resolution/Decision No. | Date | Content | Approval rate |
|-----|----------------------------|-------------------|--|---------------|
| | | | Minh City Securities Corporation ("HSC") with a total amount not exceeding VND 240 billion. | |
| | | | - Use assets approved by HSC as collateral for credit obligations/margin transaction obligations under the Securities Margin Trading Agreement of the Company at HSC. | |
| 15 | 15/2024/NQ-HĐQT | Sep 27, 2024 | Approve the using 2,366,977 shares of Ho Chi Minh City Medical Import Export Joint Stock Company (Stock symbol: YTC) as collateral for bonds issued by Thanh Cong Securities Joint Stock Company ("TCSC"), a subsidiary of SG3 Group. Approve the SG3 Group agreement of the Company for Saigon 3 Capital Investment Co., Ltd. (a wholly-owned subsidiary of SG3 Group) | 100% |
| | | 2024 | to use shares as collateral for bonds issued by TCSC as follows: + The shares of Thanh Cong Securities Company (Stock symbol: TCI) expected to be used as collateral is 63,351,059 shares. | |
| | | | + The shares of Bong Bach Tuyet Joint Stock Company (Stock symbol: BBT) expected to be used as collateral is 1,914,800 shares. | |
| 16 | 17/2024/NQ-HĐQT | December 16, 2024 | Approval of the payment of the remaining 2022 dividends and 2023 dividends in cash, rate of 10% | 100% |

d. Activities of the Board of Directors independent members:

In 2024, independent members of the Board of Directors have fully attended Board of Directors meetings, made comments and advised the Board of Directors on policies and risk management and compliance to improve the Group's production and business activities.

e. The list of members of the Board of Directors possessing certificates on corporate gorvenance.

Members of the Board of Directors possess experience in corporate governance and have participated in, or are currently attending, corporate governance training programs.

2. Board of Supervisors

a. Members and structure of the Board of Supervisors

| Nie | Members of Board | Position | Shareholding as of December 31, 2024 | | Note |
|-----|--------------------|--|--------------------------------------|-------|------|
| No. | of Supervisors | Position | Number of Shares | Ratio | Note |
| 1 | Pham Viet Lan Anh | Head of Board of Supervisors | 151.363 | 0,20% | |
| 2 | Le Ngoc Hung | Member of the Board of Supervisors | 0 | 0% | |
| 3 | Nguyen Hoang Giang | Member of the Board of Supervisors | 0 | 0% | |

b. Activities of the Board of Supervisors:

In 2024, the Company's Supervisory Board has implemented and seriously implemented the supervision of the company's financial situation, the legality of activities of members of the Board of Directors, the General Director and other managers. The coordination of activities between the Supervisory Board and the Board of Directors, the General Director and the Management Officer is in accordance with the law and the company's Charter.

- Supervise the implementation of the Resolution of the General Meeting of Shareholders of the Company.
- Proactively make a control plan and implement the plan in accordance with the law and the Operating Regulation of the Supervisory Board.
- The Supervisory Board is provided with information and decisions of the Board of Directors and the Board of Directors on production and business activities in 2024.
- Review the 2023 financial statements to prepare a report to check the financial situation in 2023.
- Inspect and supervise the activities of members of the Board of Directors as well as the Board of Directors to ensure the goals for the interests of shareholders and employees.

Meetings of Board of Supervisors:

| No. | Members of Board of Supervisors | Number of meetings attended | Attendance rate | Voting Rate | Reasons for absence |
|-----|------------------------------------|-----------------------------------|--------------------|--------------------|---------------------|
| 1 | Pham Viet Lan Anh | 2 | 100% | 100% | |
| 2 | Le Ngoc Hung | 2 | 100% | 100% | |
| 3 | Nguyen Hoang Giang | 2 | 100% | 100% | |

In 2024, the Supervisory Board has held a regular meeting every six months in accordance with the law. In addition, the Supervisory Board regularly organizes exchanges and evaluations on issues related to the management and administration of the Company's business activities for the purpose of controlling the Supervisory Board. In 2 meetings during the year, the Supervisory Board has summarized its activities as mentioned in Section 2 of this Report.

Through control activities, the Supervisory Board has made opinions and recommendations to the Board of Directors and the Executive Board on measures to strengthen control, reduce risks, ensure compliance with the provisions of the law, Charter and internal regulations, contributing to improving quality, the Company's operational efficiency.

Activities of the Board of Supervisors

Through the process of monitoring the Company's activities and through the verification of financial statements, the Supervisory Board assesses as follows:

- The Board of Directors and the Board of Directors have fully complied with the provisions of the law in management and administration. Members of the Board of Directors, the Board of Directors and managers have properly performed their assigned functions and tasks in accordance with the Charter and the Resolution of the General Meeting of Shareholders.
- The Board of Directors and the Board of Directors strictly comply with the regulations on information disclosure in accordance with the law.
- In 2024, the Company will not have any disputes related to business activities. There are no conflicts or conflicts of interest with related people.
- For shareholders: In 2024, the Company's Supervisory Board will not receive requests or complaints from shareholders or groups of shareholders with the proportion and duration of share ownership as prescribed in the Company's Charter.

3. Transactions, remuneration and benefits of the Board of Directors, Board of Directors and Supervisory Board

- a. Salary, bonus, remuneration, benefits:
 - ♣ Remuneration of the Board of Directors and Supervisory Board at SG3 Group's parent company:
 - In 2024, the Board of Directors and the Supervisory Board will not receive salaries, remuneration and rewards.
 - ♣ Remaining dividend for fiscal year 2022 & dividend for 2023: received according to the Resolution of the General Meeting of Shareholders in January 2025.
 - ♣ Income of the Board of Directors and Supervisory Board in the group in 2024:

| No. | Member | Amount (VND) | Note |
|-----|---------------------------|---------------|------|
| I | Board of Directors | 5.707.867.056 | |
| 1 | Nguyen Khanh Linh | 2.766.123.528 | |

| 2 | Pham Xuan Hong | 240.000.000 | |
|-----------|---|---------------------------------------|--|
| 3 | Nguyen Quoc Viet | 2.701.743.528 | |
| 4 | Nguyen Ngoc Diep | - | |
| 5 | Nguyen Dang Khoa | - | |
| | | | |
| II | Board of Supervisors | 2.200.084.439 | |
| II | Board of Supervisors Pham Viet Lan Anh | 2.200.084.439 1.335.710.078 | |
| | - | | |

b. Stock transactions of insiders, major shareholders and related persons of insiders (as of 31/12/2024):

Without.

c. Contracts or transactions with insiders and related persons:

| STT | Deal | Note |
|-----|---|------|
| 1 | SG3 Group signed the loan contract with Sai Gon 3 Capital Investment Company Limited (a subsidiary and an affiliated organization of the BOD Member and the Head of the Board of Supervisors) - Loan amount: 41,850,000,000 VND | |
| | - Loan interest rate: 8%/year | |
| 2 | - Loan term: 12 months (from 25/03/2024 to 24/03/2025) SG3 Group approved for the Saigon Leather Joint Stock Company to mortgage assets as collateral for the 2024 short-term credit line (total limit of VND 275 billion) at TPBank of TCSC | |
| 3 | SG3 Group signing of a contract to open a securities trading account with Thanh Cong Securities Company (a subsidiary and an affiliated organization of the BOD Member and the Head of the Board of Supervisors) | |
| 4 | SG3 Group signed the loan contract with Sai Gon 3 Capital Investment Company Limited (a subsidiary and an affiliated organization of the BOD Member and the Head of the Board of Supervisors) - Loan amount: 250,000,000,000 VND | |
| | - Assign and authorize the CEO to decide on the loan interest rate, loan term, and the timing of loan disbursement | |
| 5 | - SG3 Group purchase 1,893,604 YTC shares from Sai Gon 3 Capital Investment Company Limited (a subsidiary and an affiliated organization of the BOD Member and the Head of the Board of Supervisors) | _ |
| | - SG3 Group purchase 473,373 YTC shares from Thanh Cong Asset Management Company Limited (a subsidiary and an affiliated organization of the Chairman & BOD Member) | |

| STT | Deal | Note |
|-----|--|------|
| | - SG3 Group used 2,366,977 YTC shares as collateral for bonds issued by Thanh Cong Securities Company. | |
| | - Approval Saigon 3 Capital Investment Co., Ltd. to use shares as | |
| 6 | collateral for bonds issued by Thanh Cong Securities Company as | |
| | follows: | |
| | + Number of TCI shares: 63,351,059 shares. | |
| | + Number of BBT shares: 1,914,800 shares. | |
| | Mr. Nguyen Khanh Linh (Chairman of the Board of Directors, | |
| | Chairman of the Board of Directors) lent money to Saigon 3 Capital | |
| 7 | Investment Co., Ltd. (Subsidiaries, related organizations of Members | |
| | of the Board of Directors, Head of the Supervisory Board) | |
| | - Loan amount of VND 5,000,000,000 billion | |

d. Assessing the Implementation of regulations on corporate governance:

The Company has complied with all applicable corporate governance regulations since becoming a public company and being approved for trading on the UPCOM market. The Board of Directors regularly monitors training programs and workshops organized by the State Securities Commission, the Hanoi Stock Exchange, and the Vietnam Securities Depository and Clearing Corporation to enhance corporate governance practices.

The Board of Directors and the General Director have consistently adhered to governance regulations, with no violations recorded. All decisions made by the Board are issued in accordance with proper procedures and within its authorized scope.

VI. FINANCIAL STATEMENTS

1. Auditor's opinions

In our opinion, the Consolidated Financial Statements give a true and fair view, in all material respects, of the consolidated financial position as of 31 December 2024 of the Group, its consolidated financial performance and its consolidated cash flows for the fiscal year then ended, in conformity with the Vietnamese Accounting Standards, the Vietnamese Enterprise Accounting System and relevant statutory requirements on the preparation and presentation of the Consolidated Financial Statements.

2. Audited financial statements

The audited Consolidated Financial Statements and Parent Company Financial Statements for 2024, audited by A&C Auditing and Consulting Co., Ltd., published on the Company's website as of March 31, 2025, at the following address: https://saigon3group.com.vn/Quan hệ cổ đông/Báo cáo tài chính/Năm 2024.

CONFIRMATION BY THE COMPANY'S LEGAL REPRESENTATIVE

CHIEF EXECUTIVE OFFICER

CÔNG TY
CỔ PHẨN
BẦU TƯ PHÁT TRIỂN
SÀI GÒN 3
GROUP

NGUYEN QUOC VIET

CONSOLIDATED FINANCIAL STATEMENTS

FOR THE FISCAL YEAR ENDED 31 DECEMBER 2024

SAIGON 3 GROUP INVESTMENT DEVELOPMENT JOINT STOCK COMPANY



SAIGON 3 GROUP INVESTMENT DEVELOPMENT JOINT STOCK COMPANY

CONTENTS

| | | Page |
|----|--|--------|
| 1. | Contents | 1 |
| 2. | Statement of the Board of Management | 2 - 3 |
| 3. | Independent Auditor's Report | 4 |
| 4. | Consolidated Balance Sheet as of 31 December 2024 | 5 - 8 |
| 5. | Consolidated Income Statement for the fiscal year ended 31 December 2024 | 9 |
| 6. | Consolidated Cash Flow Statement for the fiscal year ended 31 December 2024 | 10 - 1 |
| 7. | Notes to the Consolidated Financial Statements for the fiscal year ended 31 December 2024 | 12 - 5 |
| 8. | Appendix | 60 |



STATEMENT OF THE BOARD OF MANAGEMENT

The Board of Management of Saigon 3 Group Investment Development Joint Stock Company (hereinafter referred to as "the Company") presents this statement together with the Consolidated Financial Statements for the fiscal year ended 31 December 2024 including the Financial Statements of the Company and those of subsidiaries (hereinafter collectively referred to as "the Group").

Business highlights

Saigon 3 Group Investment Development Joint Stock Company has been operating in accordance with the Business Registration Certificate No. 0315205307, registered for the first time on 06 August 2018 and amended for the 7th time on 12 July 2024, granted by Ho Chi Minh City Department of Planning and Investment.

Head office:

· Address: No. 47 Street No. 17, Quarter 3, Hiep Binh Phuoc Ward, Thu Duc City, Ho Chi Minh City

Tel. : +84 (028) 3727 1140
Fax : +84 (028) 3727 1143

Principal business activities of the Company are:

- Providing investment consultancy (except for financial, accounting and legal consultancy);
- Providing consultancy on sewing technique management (except for financial, accounting and legal consultancy);
- · Producing garments;
- · Wholesaling garments and clothes;
- Wholesaling machinery, equipment, technology and spare parts for producing textile and garment products. Wholesaling garment equipment;
- Wholesaling textile and garment materials, textile and garment products.

Board of Management and Executive Board

The Board of Management and the Executive Board of the Company during the year and as of the date of this statement include:

The Board of Management

| Full name | Position | Appointing/Re-appointing/Resigning date |
|-----------------------|--------------------|---|
| Mr. Nguyen Khanh Linh | Chairman | Appointed on 20 June 2024 |
| | Vice Chairman | Resigned on 20 June 2024 |
| Mr. Pham Xuan Hong | Vice Chairman | Appointed on 20 June 2024 |
| | Chairman | Resigned on 20 June 2024 |
| Ms. Nguyen Ngoc Diep | Member | Re-appointed on 20 June 2024 |
| Mr. Nguyen Quoc Viet | Member | Re-appointed on 20 June 2024 |
| Mr. Nguyen Dang Khoa | Independent member | Re-appointed on 20 June 2024 |

The Supervisory Board

| Full name | Position | Re-appointing date | | |
|------------------------|-------------------|------------------------------|--|--|
| Ms. Pham Viet Lan Anh | Head of the Board | Re-appointed on 20 June 2024 | | |
| Mr. Le Ngoc Hung | Member | Re-appointed on 20 June 2024 | | |
| Mr. Nguyen Hoang Giang | Member | Re-appointed on 20 June 2024 | | |

The General Director

The General Director of the Company is Mr. Nguyen Quoc Viet (re-appointed on 03 January 2024).

498

STATEMENT OF THE BOARD OF MANAGEMENT (cont.)

Legal Representative

The Company's legal representatives during the year and as of the date of this statement are as follows:

| Full name | Position | Appointing/Re-appointing/Resigning date |
|-----------------------|------------------|---|
| Mr. Nguyen Khanh Linh | Chairman | Appointed on 25 June 2024 |
| Mr. Pham Xuan Hong | Chairman | Resigned on 25 June 2024 |
| Mr. Nguyen Quoc Viet | General Director | Re-appointed on 03 January 2024 |

Auditors

A&C Auditing and Consulting Co., Ltd. has been appointed to perform the audit on the Group's Consolidated Financial Statements for the fiscal year ended 31 December 2024.

Responsibilities of the General Director

The General Director is responsible for the preparation of the Consolidated Financial Statements to give a true and fair view of the consolidated financial position, the consolidated financial performance and the consolidated cash flows of the Group during the year. In order to prepare these Consolidated Financial Statements, the General Director must:

- select appropriate accounting policies and apply them consistently;
- make judgments and estimates reasonably and prudently;
- state clearly whether the accounting standards applied to the Group are followed or not, and all the material differences from these standards are disclosed and explained in the Consolidated Financial Statements;
- prepare the Consolidated Financial Statements of the Group on the going-concern basis, except for the cases that the going-concern assumption is considered inappropriate;
- design and implement effectively the internal control system to minimize the risks of material misstatements due to frauds or errors in the preparation and presentation of the Consolidated Financial Statements.

The General Director hereby ensures that all the proper accounting books have been fully recorded and can fairly reflect the financial position of the Group at any time, and that all the accounting books have been prepared in compliance with the applicable Accounting System. The General Director is also responsible for managing the Group's assets and consequently has taken appropriate measures to prevent and detect frauds and other irregularities.

The General Director hereby commits to the compliance with the aforementioned requirements in preparation of the Consolidated Financial Statements.

Approval of the Consolidated Financial Statements

The Board of Management hereby approves the accompanying Consolidated Financial Statements, which give a true and fair view of the consolidated financial position as of 31 December 2024 of the Group, its consolidated financial performance and its consolidated cash flows for the fiscal year then ended, in conformity with the Vietnamese Accounting Standards, the Vietnamese Enterprise Accounting System and relevant statutory requirements on the preparation and presentation of the Consolidated Financial Statements.

For and on behalf of the Board of Management,



Nguyen Khanh Linh Chairman

Date: 31 March 2025

A&C AUDITING AND CONSULTING CO., LTD.

: 02 Truong Son St., Ward 2, Tan Binh Dist., Ho Chi Minh City, Vietnam

Branch in Ha Noi : 40 Giang Vo St., Dong Da Dist., Ha Noi City, Vietnam

Branch in Nha Trang: Lot STH 06A.01, St. No.13, Le Hong Phong II Urban Area, Phuso Hai Ward, Nha Trang City, Vietnam Tel: +84 (0258) 246 5151 kttv.nt@a-c.com.vn

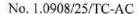
Branch in Can Tho : I5-13 Vo Nguyen Giap St., Cai Rang Dist., Can Tho City, Vietnam

Tel: +84 (028) 3547 2972 kttv@a-c.com.vn Tel: +84 (024) 3736 7879 kttv.hn@a-c.com.vn

Tel: +84 (0292) 376 4995 kttv.ct@a-c.com.vn

bakertilly

www.a-c.com.vn



INDEPENDENT AUDITOR'S REPORT

To: THE SHAREHOLDERS, THE BOARD OF MANAGEMENT AND THE GENERAL DIRECTOR SAIGON 3 GROUP INVESTMENT DEVELOPMENT JOINT STOCK COMPANY

We have audited the accompanying Consolidated Financial Statements of Saigon 3 Group Investment Development Joint Stock Company (hereinafter referred to as "the Company") and subsidiaries (hereinafter collectively referred to as "the Group"), which were prepared on 31 March 2025 (from page 05 to page 60), including the Consolidated Balance Sheet as of 31 December 2024, the Consolidated Income Statement and the Consolidated Cash Flow Statement for the fiscal year then ended and the Notes to the Consolidated Financial Statements.

Responsibility of the General Director

The Company's General Director is responsible for the preparation, true and fair presentation of the Consolidated Financial Statements in accordance with the Vietnamese Accounting Standards, the Vietnamese Enterprise Accounting System and relevant statutory requirements on the preparation and presentation of the Consolidated Financial Statements; and responsible for the internal control as the General Director determines necessary to enable the preparation and presentation of the Consolidated Financial Statements to be free from material misstatement due to fraud or error.

Responsibility of Auditors

Our responsibility is to express an opinion on these Consolidated Financial Statements based on our audit. We conducted our audit in accordance with Vietnamese Standards on Auditing. Those standards require that we comply with ethical standards and requirements and plan and perform the audit to obtain reasonable assurance about whether the Consolidated Financial Statements are free from material misstatement.

An audit involves performing procedures to obtain audit evidence about the amounts and disclosures in the Consolidated Financial Statements. The procedures selected depend on the auditor's judgment, including the assessment of the risks of material misstatement of the Consolidated Financial Statements, whether due to fraud or error. In making those risk assessments, the auditor considers internal control relevant to the Group's preparation and true and fair presentation of the Consolidated Financial Statements in order to design audit procedures that are appropriate in the circumstances, but not for the purpose of expressing an opinion on the effectiveness of the Group's internal control. An audit also includes evaluating the appropriateness of accounting policies used and the reasonableness of accounting estimates made by the General Director, as well as evaluating the overall presentation of the Consolidated Financial Statements.

We believe that the audit evidence we have obtained is sufficient and appropriate to provide a basis for our audit opinion.

Opinion of Auditors

In our opinion, the Consolidated Financial Statements give a true and fair view, in all material respects, of the consolidated financial position as of 31 December 2024 of the Group, its consolidated financial performance and its consolidated cash flows for the fiscal year then ended, in conformity with the Vietnamese Accounting Standards, the Vietnamese Enterprise Accounting System and relevant statutory requirements on the preparation and presentation of the Consolidated Financial Statements.

For and on behalf of

A&C Auditing and Consulting Co., Ltd. CONG TY

Nguyen Chi Dung

Audit Practice Registration Certificate No. 0100-2023-008-1 Authorized Signatory

Ho Chi Minh City, 31 March 2025

Ho Thi Kim Phi

Audit Practice Registration Certificate No. 3136-2025-008-1

Address: No. 47, Street No. 17, Quarter 3, Hiep Binh Phuoc Ward, Thu Duc City, Ho Chi Minh City CONSOLIDATED FINANCIAL STATEMENTS
For the fiscal year ended 31 December 2024

CONSOLIDATED BALANCE SHEET

As of 31 December 2024

Unit: VND

| ITEMS | | Code | Note _ | Ending balance | Beginning balance | |
|-------|--|------|--------|-------------------|-------------------|--|
| Α- | CURRENT ASSETS | 100 | | 3.470.062.884.367 | 3.429.801.184.396 | |
| I. | Cash and cash equivalents | 110 | V.1 | 323.248.396.815 | 426.567.672.478 | |
| 1. | Cash | 111 | | 121.268.396.815 | 109.923.547.817 | |
| 2. | Cash equivalents | 112 | | 201.980.000.000 | 316.644.124.661 | |
| II. | Short-term financial investments | 120 | | 1.029.571.083.496 | 574.610.621.985 | |
| 1. | Trading securities | 121 | V.2a | 750.049.285.768 | 583.823.696.046 | |
| 2. | Provisions for devaluation of trading securities | 122 | V.2a | (165.474.312.825) | (14.213.074.061) | |
| 3. | Held-to-maturity investments | 123 | V.2b | 444.996.110.553 | 5.000.000.000 | |
| III. | Short-term receivables | 130 | | 1.714.378.355.009 | 2.174.575.668.103 | |
| 1. | Short-term trade receivables | 131 | V.3 | 615.914.277.258 | 324.105.473.571 | |
| 2. | Short-term prepayments to suppliers | 132 | V.4 | 5.102.087.016 | 10.719.449.902 | |
| 3. | Short-term inter-company receivables | 133 | | • | ÷ | |
| 4. | Receivables according to the progress of | | | | | |
| | construction contract | 134 | | | (#) | |
| 5. | Receivables for short-term loans | 135 | V.5a | 1.137.470.135.874 | 1.772.809.843.854 | |
| 6. | Other short-term receivables | 136 | V.6a | 31.035.961.126 | 119.621.592.724 | |
| 7. | Allowance for short-term doubtful debts | 137 | V.7 | (75.144.106.265) | (52.680.691.948) | |
| 8. | Deficit assets for treatment | 139 | | - | * | |
| IV. | Inventories | 140 | | 355.664.767.308 | 198.163.810.531 | |
| 1. | Inventories | 141 | V.8 | 356.851.023.969 | 198.256.433.216 | |
| 2. | Allowance for devaluation of inventories | 149 | V.8 | (1.186.256.661) | (92.622.685) | |
| v. | Other current assets | 150 | | 47.200.281.739 | 55.883.411.299 | |
| 1. | Short-term prepaid expenses | 151 | V.9a | 8.353.832.602 | 4.882.633.685 | |
| 2. | Deductible VAT | 152 | | 38.610.992.557 | 50.587.377.719 | |
| 3. | Taxes and other receivables from the State | 153 | V.19 | 235.456.580 | 413.399.895 | |
| 4. | Trading Government bonds | 154 | | (40) | 12 (1) | |
| 5. | Other current assets | 155 | | * | (5) | |



Address: No. 47, Street No. 17, Quarter 3, Hiep Binh Phuoc Ward, Thu Duc City, Ho Chi Minh City CONSOLIDATED FINANCIAL STATEMENTS

For the fiscal year ended 31 December 2024

Consolidated Balance Sheet (cont.)

| | ITEMS | Code | Note | Ending balance | Beginning balance |
|-----|---|------|-------|-------------------|-------------------|
| В - | NON-CURRENT ASSETS | 200 | | 1.793.355.759.619 | 1.135.917.102.276 |
| I. | Long-term receivables | 210 | | 712.299.867.501 | 44.120.522.392 |
| 1. | Long-term trade receivables | 211 | | • | (a) |
| 2. | Long-term prepayments to suppliers | 212 | | 2 | = |
| 3. | Working capital in affiliates | 213 | | * | . |
| 4. | Long-term inter-company receivables | 214 | | - | - |
| 5. | Receivables for long-term loans | 215 | V.5b | 647.020.000.000 | 27.644.836.994 |
| 6. | Other long-term receivables | 216 | V.6b | 65.279.867.501 | 16.475.685.398 |
| 7. | Allowance for long-term doubtful debts | 219 | | - | * |
| п. | Fixed assets | 220 | | 567.860.573.975 | 611.680.682.243 |
| 1. | Tangible fixed assets | 221 | V.10 | 481.819.758.078 | 506.490.275.386 |
| - | Historical cost | 222 | | 983.817.911.374 | 961.430.944.294 |
| - | Accumulated depreciation | 223 | | (501.998.153.296) | (454.940.668.908) |
| 2. | Financial leased assets | 224 | V.11 | 67.217.453.974 | 82.945.445.275 |
| - | Historical cost | 225 | | 157.727.674.366 | 157.727.674.366 |
| - | Accumulated depreciation | 226 | | (90.510.220.392) | (74.782.229.091) |
| 3. | Intangible fixed assets | 227 | V.12 | 18.823.361.923 | 22.244.961.582 |
| | Initial cost | 228 | | 74.047.767.323 | 72.065.107.323 |
| - | Accumulated amortization | 229 | | (55.224.405.400) | (49.820,145.741) |
| ш. | Investment property | 230 | V.13 | 137.835.250.280 | 159.865.380.011 |
| 10 | Historical costs | 231 | | 142.987.397.600 | 160.987.397.600 |
| | Accumulated depreciation | 232 | | (5.152.147.320) | (1.122.017.589) |
| IV. | Long-term assets in process | 240 | | 20.806.445.489 | 9.377.286.361 |
| 1. | Long-term work in process | 241 | | * | 2 |
| 2. | Construction-in-progress | 242 | V.14 | 20.806.445.489 | 9.377.286.361 |
| v. | Long-term financial investments | 250 | | 180.341.605.174 | 152.793.542.095 |
| 1. | Investments in subsidiaries | 251 | | 120 | - |
| 2. | Investments in joint ventures and associates | 252 | V.2c | 115.063.555.174 | 80.994.992.095 |
| 3. | Investments in other entities | 253 | V.2d | 65.278.050.000 | 71.798.550.000 |
| 4. | Provisions for devaluation of long-term financial | | | | |
| | investments | 254 | | • | 140 |
| 5 | Held-to-maturity investments | 255 | | -4 0 | (4) |
| VI. | Other non-current assets | 260 | | 174.212.017.200 | 158.079.689.174 |
| 1. | Long-term prepaid expenses | 261 | V.9b | 55.367.652.091 | 55.095.981.681 |
| 2. | Deferred income tax assets | 262 | V.15a | 34.494.490.565 | 5.769.483.902 |
| 3. | Long-term components and spare parts | 263 | | | • |
| 4. | Other non-current assets | 268 | | | X#3 |
| 5. | Goodwill | 269 | V.16 | 84.349.874.544 | 97.214.223.591 |
| | TOTAL ASSETS | 270 | | 5.263.418.643.986 | 4.565.718.286.672 |

Address: No. 47, Street No. 17, Quarter 3, Hiep Binh Phuoc Ward, Thu Duc City, Ho Chi Minh City CONSOLIDATED FINANCIAL STATEMENTS

For the fiscal year ended 31 December 2024

Consolidated Balance Sheet (cont.)

| ITEMS | | Code Note _ | | Ending balance | Beginning balance |
|------------|--|-------------|----------|-------------------|-------------------|
| C - | LIABILITIES | 300 | | 2.481.078.668.605 | 1.709.084.012.938 |
| I. | Current liabilities | 310 | | 2.131.291.272.286 | 1.413.336.492.734 |
| 1. | Short-term trade payables | 311 | V.17 | 165.590.401.330 | 111.140.804.379 |
| 2. | Short-term advances from customers | 312 | V.18 | 9.855.844.489 | 9.675.892.540 |
| 3. | Taxes and other obligations to the State Budget | 313 | V.19 | 28.412.477.302 | 40.173.261.189 |
| 4. | Payables to employees | 314 | V.20 | 78.832.692.960 | 80.435.650.250 |
| 5. | Short-term accrued expenses | 315 | V.21a | 31.192.289.015 | 30.406.972.045 |
| 6. | Short-term inter-company payables | 316 | | | ÷ |
| 7. | Payables according to the progress of construction | | | | |
| | contracts | 317 | | - | 2 |
| 8. | Short-term unearned revenue | 318 | | 36.505.440 | 24)(|
| 9. | Other short-term payables | 319 | V.22 | 91.012.425.177 | 14.201.679.461 |
| 10. | Short-term borrowings and financial leases | 320 | V.23a, c | 1.697.712.299.816 | 1.098.655.896.113 |
| 11. | Provisions for short-term payables | 321 | | | * |
| 12. | Bonus and welfare funds | 322 | V.24 | 28.646.336.757 | 28.646.336.757 |
| 13. | Price stabilization fund | 323 | | * | 90 |
| 14. | Trading Government bonds | 324 | | 5 | 語。 |
| П. | Non-current liabilities | 330 | | 349.787.396.319 | 295.747.520.204 |
| 1. | Long-term trade payables | 331 | | * | (-): |
| 2. | Long-term advances from customers | 332 | | 512 | - |
| 3. | Long-term accrued expenses | 333 | V.21b | 26.497.047.941 | 1.259.999.999 |
| 4. | Inter-company payables for working capital | 334 | | | • |
| 5. | Long-term inter-company payables | 335 | | 42.0 | |
| 6. | Long-term unearned revenue | 336 | | *: | 30 0 |
| 7. | Other long-term payables | 337 | | 178.200.000 | 997.590.940 |
| 8. | Long-term borrowings and financial leases | 338 | V.23b, c | 235.226.647.808 | 216.361.453.487 |
| 9. | Convertible bonds | 339 | | - | - |
| 10. | Preferred shares | 340 | | 8 0 | 30 |
| 11. | Deferred income tax liability | 341 | V.25 | 81.666.145.620 | 70.888.910.578 |
| 12. | Provisions for long-term payables | 342 | V.26 | 6.219.354.950 | 6.239.565.200 |
| 13. | Science and technology development fund | 343 | | | - |





Address: No. 47, Street No. 17, Quarter 3, Hiep Binh Phuoc Ward, Thu Duc City, Ho Chi Minh City CONSOLIDATED FINANCIAL STATEMENTS

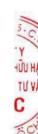
For the fiscal year ended 31 December 2024

Consolidated Balance Sheet (cont.)

| ITEMS | | Code Note | | Ending balance | Beginning balance | |
|-------|--|-----------|------|-------------------|-------------------|--|
| D - | OWNER'S EQUITY | 400 | | 2.782.339.975.381 | 2.856.634.273.734 | |
| I. | Owner's equity | 410 | | 2.782.339.975.381 | 2.856.634.273.734 | |
| 1. | Owner's capital | 411 | V.27 | 754.647.000.000 | 754.647.000.000 | |
| - | Ordinary shares carrying voting rights | 411a | | 754.647.000.000 | 754.647.000.000 | |
| - | Preferred shares | 4116 | | 3 8 . | 7.0 | |
| 2. | Share premiums | 412 | V.27 | 225.070.638.380 | 225.070.638.380 | |
| 3. | Bond conversion options | 413 | | | ** | |
| 4. | Other sources of capital | 414 | V.27 | 84.576.230.000 | | |
| 5. | Treasury stocks | 415 | | | | |
| 6. | Differences on asset revaluation | 416 | | | | |
| 7. | Foreign exchange differences | 417 | | | ==0 | |
| 8. | Investment and development fund | 418 | V.27 | 10.803.664.400 | 10.803.664.400 | |
| 9. | Business arrangement supporting fund | 419 | | • | - | |
| 10. | Other funds | 420 | | ** | 9 | |
| 11. | Retained earnings | 421 | V.27 | 1.030.205.256.371 | 1.247.347.966.390 | |
| - | Retained earnings accumulated | | | | | |
| | to the end of the previous period | 421a | | 1.022.469.929.112 | 1.247.347.966.390 | |
| - | Retained earnings of the current period | 421b | | 7.735.327.259 | - | |
| 12. | Construction investment fund | 422 | | | - | |
| 13. | Benefits of non-controlling shareholders | 429 | V.27 | 677.037.186.230 | 618.765.004.564 | |
| П. | Other sources and funds | 430 | | - | - | |
| 1. | Sources of expenditure | 431 | | * | | |
| 2. | Fund to form fixed assets | 432 | | * | = | |
| | TOTAL LIABILITIES AND OWNER'S EQUITY | 440 | - | 5.263.418.643.986 | 4.565.718.286.672 | |

Truong Thi Hong Nhan Preparer Ta Hoang Son Chief Accountant Nguyen Quoc Viet General Director

CONCHO Chi Minh City, 31 March 2025



Address: No. 47, Street No. 17, Quarter 3, Hiep Binh Phuoc Ward, Thu Duc City, Ho Chi Minh City CONSOLIDATED FINANCIAL STATEMENTS
For the fiscal year ended 31 December 2024

CONSOLIDATED INCOME STATEMENT

For the fiscal year ended 31 December 2024

Unit: VND

| | ITEMS | Code | Note _ | Current year | Previous year |
|-----|---|----------|-----------|------------------------------------|--------------------------------------|
| 1. | Revenue from sales of goods and provisions of services | 01 | VI.1 | 1.588.340.887.233 | 1.306.667.483.892 |
| 2. | Revenue deductions | 02 | V1.2 | 19.035.955.773 | 19.436.684.687 |
| 3. | Net revenue | 10 | | 1.569.304.931.460 | 1.287.230.799.205 |
| 4. | Cost of sales | 11 | VI.3 | 1.294.167.252.659 | 1.035.510.925.402 |
| 5. | Gross profit | 20 | | 275.137.678.801 | 251.719.873.803 |
| 6. | Financial income | 21 | VI.4 | 372.607.344.713 | 317.601.386.584 |
| 7. | Financial expenses In which: Loan interest expenses | 22 23 | VI.5 | 296.096.143.891 105.243.245.404 | 86.483.162.110 96.603.553.694 |
| 8. | Gain or loss in joint ventures, associates | 24 | V.2c | 2.383.293.353 | 1.491.944.475 |
| 9. | Selling expenses | 25 | VI.6 | 102.911.447.289 | 70.904.369.349 |
| 10. | General and administration expenses | 26 | VI.7 | 246.991.874.790 | 191.748.007.679 |
| 11. | Net operating profit | 30 | | 4.128.850.897 | 221.677.665.724 |
| 12. | Other income | 31 | VI.8 | 8.952.548.412 | 1.504.590.765 |
| 13. | Other expenses | 32 | VI.9 | 2.975.420.953 | 6.749.088.506 |
| 14. | Other profit/(loss) | 40 | | 5.977.127.459 | (5.244.497.741) |
| 15. | Total accounting profit before tax | 50 | | 10.105.978.356 | 216.433.167.983 |
| 16. | Current income tax | 51 | V.19 | 25.842.941.079 | 41.280.642.338 |
| 17. | Deferred income tax | 52 | | (17.947.802.787) | 8.960.400.204 |
| 18. | Profit after tax | 60 | V.15a, 25 | 2.210.840.064 | 166.192.125.441 |
| 19. | Profit after tax of Parent Company | 61 | | 7.735.327.259 | 118.821.920.843 |
| 20. | Profit/(loss) after tax of non-controlling shareholders | 62 | _ | (5.524.487.195) | 47.370.204.598 |
| 21. | Basic earnings per share | 70 | VI.10a, b | 83 | 1.555 |
| 22. | Diluted earnings per share | 71 | VI.10a, b | 83 | 1.555 |
| | | | _ | | |

Truong Thi Hong Nhan Preparer

Ta Hoang Son Chief Accountant Nguyen Quoc Viet General Director

ONGHO'CH Minh City, 31 March 2025



Address: No. 47, Street No. 17, Quarter 3, Hiep Binh Phuoc Ward, Thu Duc City, Ho Chi Minh City CONSOLIDATED FINANCIAL STATEMENTS For the fiscal year ended 31 December 2024

CONSOLIDATED CASH FLOW STATEMENT

(Indirect method)

For the fiscal year ended 31 December 2024

Unit: VND

| | ITEMS | Code | Note | Current year | Previous year |
|---------------|---|------|-----------------|----------------------|----------------------|
| ı. | Cash flows from operating activities | | | | |
| 1. | Profit before tax | 01 | | 10.105.978.356 | 216.433.167.983 |
| 2. | Adjustments | | | | |
| | Depreciation/Amortization of fixed assets and | | V.10, 11, | | |
| - | investment properties | 02 | 12, 13, 16 | 85.515.434.663 | 91.983.281.552 |
| - | Provisions and allowances | 03 | V.2a, 7, 8, 26 | 178.884.420.070 | (53.257.880.832) |
| | Exchange gain/(loss) due to revaluation of | | | | |
| | monetary items in foreign currencies | 04 | VI.5 | 1.043.165.795 | 3.821.224.084 |
| 20 0 2 | Gain/(loss) from investing activities | 05 | V.2c, VI.4 | (217.362.770.611) | (225.345.853.597) |
| - | Interest expenses | 06 | VI.5 | 105.243.245.404 | 96.603.553.694 |
| 950 | Others | 07 | | 5 | |
| 3. | Operating profit before | | | | |
| | changes of working capital | 08 | | 163.429.473.677 | 130.237.492.884 |
| - | Increase/(decrease) of receivables | 09 | | (275.325.971.484) | 42.752.784.713 |
| - | Increase/(decrease) of inventories | 10 | | (158.594.590.753) | (21.806.195.107) |
| | Increase/(decrease) of payables | 11 | | 51.486.332.403 | 40.913.451.391 |
| - | Increase/(decrease) of prepaid expenses | 12 | | (948.732.883) | 6.435.993.101 |
| - | Increase/(decrease) of trading securities | 13 | | (166.225.589.722) | (172.589.041.861) |
| - | Interests paid | 14 | V.21, 22a; VI.5 | (79.244.339.402) | (102.947.265.858) |
| - | Corporate income tax paid | 15 | V.19 | (39.675.621.945) | (27.572.768.610) |
| , 21 | Other cash inflows | 16 | | l × : | |
| | Other cash outflows | 17 | | (13.500.000) | (3.000.000.000) |
| | Net cash flows from operating activities | 20 | | (505.112.540.109) | (107.575.549.347) |
| II. | Cash flows from investing activities | | | | |
| 1. | Purchases and construction of fixed assets | | V.4, 10, 12, | | |
| | and other non-current assets | 21 | 14, 17 | (34.033.976.758) | (208.137.770.410) |
| 2. | Proceeds from disposals of fixed assets | | | | |
| | and other non-current assets | 22 | | 17.573.333.333 | 2.690.478.749 |
| 3. | Cash outflow for lending, buying debt instruments | | | | |
| | of other entities | 23 | | (13.560.992.040.855) | (10.348.240.449.269) |
| 4. | Cash recovered from lending, selling debt instruments | | | | |
| | of other entities | 24 | | 13.136.960.475.276 | 9.880.021.919.791 |
| 5. | Investments in other entities | 25 | V.2c | (31.685.269.726) | (32.388.550.000) |
| 6. | Withdrawals of investments in other entities | 26 | | 7.440.620.000 | 227.145.397.600 |
| 7. | Interest earned, dividends and profits received | 27 | V.6, VI.4 | 255.567.935.860 | 134.888.178.980 |
| | Net cash flows from investing activities | 30 | 9 | (209.168.922.870) | (344.020.794.559) |

Address: No. 47, Street No. 17, Quarter 3, Hiep Binh Phuoc Ward, Thu Duc City, Ho Chi Minh City CONSOLIDATED FINANCIAL STATEMENTS

For the fiscal year ended 31 December 2024

Consolidated Cash Flow Statement (cont.)

| ITEMS | | Code | Note | Current year | Previous year |
|-------|--|------|----------|---------------------|---------------------|
| III. | Cash flows from financing activities | | | | |
| 1. | Proceeds from issuing stocks and capital contributions | | | | |
| | from owners | 31 | | 9 | |
| 2. | Repayment for capital contributions and re-purchases | | | | |
| | of stocks already issued | 32 | | E . | (<u>2</u>) |
| 3. | Proceeds from borrowings | 33 | V.23a, b | 3.431.466.416.778 | 2.545.881.881.547 |
| 4. | Repayment for loan principal | 34 | V.23a, b | (2.803.098.559.627) | (2.277.813.642.156) |
| 5. | Payments for financial leased assets | 35 | V.23a | (16.938.060.718) | (28.716.461.670) |
| 6. | Dividends and profit paid to the owners | 36 | | (2.785.500) | (22.634.822.100) |
| | Net cash flows from financing activities | 40 | | 611.427.010.933 | 216.716.955.621 |
| | Net cash flows during the year | 50 | | (102.854.452.046) | (234.879.388.285) |
| | Beginning cash and cash equivalents | 60 | V.1 | 426.567.672.478 | 661.584.470.016 |
| | Effects of fluctuations in foreign exchange rates | 61 | | 5.296.383 | (137,409.253) |
| | Ending cash and cash equivalents | 70 | V.1 | 323.718.516.815 | 426.567.672.478 |

Truong Thi Hong Nhan

Preparer

Ta Hoang Son Chief Accountant Nguyen Quoc Viet General Director

Cổ PHÁN

CONCHO Chi Minh City, 31 March 2025



Address: No. 47 Street No. 17, Quarter 3, Hiep Binh Phuoc Ward, Thu Duc City, Ho Chi Minh City CONSOLIDATED FINANCIAL STATEMENTS
For the fiscal year ended 31 December 2024

NOTES TO THE CONSOLIDATED FINANCIAL STATEMENTS

For the fiscal year ended 31 December 2024

I. GENERAL INFORMATION

1. Ownership form

Saigon 3 Group Investment Development Joint Stock Company (hereinafter referred to as "the Company" or "the Parent Company") is a joint stock company.

2. Operating field

The operating field of the Company is servicing.

3. Principal business activities

Principal business activity of the Company is financial service support.

4. Normal operating cycle

The normal operating cycle of the Company is within 12 months.

5. Structure of the Group

The Group includes the Parent Company and 9 subsidiaries under the control of the Parent Company. All subsidiaries are consolidated in these Consolidated Financial Statements.

5a. List of subsidiaries to be consolidated

| | | | Bene | fit rate | Voting rate | |
|--|--|-------------------------------|----------------|-------------------|----------------|-------------------|
| Subsidiary | Address | Principal business activities | Ending balance | Beginning balance | Ending balance | Beginning balance |
| Saigon 3 Capital Investment Company Limited | No. 06 Ho Tung Mau Street, Nguyen Thai Binh Ward, District 1, Ho Chi Minh City | | 100,00% | 100,00% | 100,00% | 100,00% |
| | No. 71/1 Quang Trung Street, Ward 14, Go Vap District, Ho Chi Minh City | Trading leather garments | 99,99% | 99,99% | 99,99% | 99,99% |
| Garment Joint Stock Company | No. 47 Street No. 17, Quarter 3, Hiep Binh Phuoc Ward, Thu Duc City, Ho Chi Minh City | garments; leasing offices and | 99,76% | 99,92% | 99,76% | 99,92% |
| Saigon 3 Jean Company Limited | No. N2-D2 Nhon Trach Garment Industrial Park, Hiep Phuoc Commune, Nhon Trach District, Dong Nai Province | producing ready-made | 99,76% | 99,92% | 100,00% | 100,00% |

GT

Address: No. 47 Street No. 17, Quarter 3, Hiep Binh Phuoc Ward, Thu Duc City, Ho Chi Minh City CONSOLIDATED FINANCIAL STATEMENTS

For the fiscal year ended 31 December 2024

Notes to the Consolidated Financial Statements (cont.)

| | | | Bene | fit rate | Voting rate | |
|--|---------|---|----------------|-------------------|----------------|-------------------|
| Subsidiary | Address | Principal business activities | Ending balance | Beginning balance | Ending balance | Beginning balance |
| Securities Joint | | | 57,76% | 57,76% | 57,76% | 57,76% |
| Bach Tuyet Cotton Corporation | | Manufacturing medical bandage and gauze of all kinds; manufacturing medical cotton, sanitary napkins and other products from cotton. | 46,21% | 46,21% | 50,24% | 50,24% |
| Bach Tuyet Kotton Company Limited | | Wholesaling medical equipment, medical bandage and gauze, medical cotton of all kinds; wholesaling pharmaceutical products and medical instruments; wholesaling medical masks; wholesaling soaps, detergents, polishes and sanitary products. | 46,21% | 46,21% | 100,00% | 100,00% |
| Asset Management Company Limited | | Managing securities investment fund, securities portfolio, providing consultancy on securities investment | 57 769/ | 57 7604 | 100 00% | 100 00% |
| (TCAM) Thanh Cong Investment Fund (TCIF) | | Investing in securities or other forms of investment assets, including real estate | 57,76% | 57,76% | 100,00% | 100,00% |
| () | City | | 58,50% | 58,50% | 99,90% | 99,90% |

5b. List of associates reflected in the Consolidated Financial Statements using the equity method

The Company only invested in Ho Chi Minh City Medical Import Export Joint Stock Company (an associate) located at No. 181 Nguyen Dinh Chieu Street, Vo Thi Sau Ward, District 3, Ho Chi Minh City. Principal business activities of this associate are trading, importing and exporting pharmaceutical products, pharmaceutical materials, medical equipment, vaccines, biological products, testing chemicals, cosmetics, milk, nutrients, eyeglasses; providing import and export and customs clearance services; repairing and maintaining medical machinery and equipment; leasing warehouses and offices. As of the balance sheet date, the benefit rate and the voting rate of the Company are 24,79% (beginning balance: 22,70% and 24,79% respectively).

6. Statement of information comparability on the Consolidated Financial Statements

The corresponding figures in the previous year can be comparable with the figures in the current year.

7. Headcount

As of the balance sheet date, the Group's headcount is 2.700 (headcount at the beginning of the year: 2.501).

Address: No. 47 Street No. 17, Quarter 3, Hiep Binh Phuoc Ward, Thu Duc City, Ho Chi Minh City CONSOLIDATED FINANCIAL STATEMENTS

For the fiscal year ended 31 December 2024

Notes to the Consolidated Financial Statements (cont.)

II. FISCAL YEAR AND ACCOUNTING CURRENCY

1. Fiscal year

The fiscal year of the Group is from 01 January to 31 December annually.

2. Accounting currency unit

The accounting currency unit is Vietnamese Dong (VND) because transactions are primarily made in VND.

III. ACCOUNTING STANDARDS AND SYSTEM

1. Accounting System

The Group applies the Vietnamese Accounting Standards, the Vietnamese Enterprise Accounting System, which were issued together with the Circular No. 200/2014/TT-BTC dated 22 December 2014 guiding the Vietnamese Accounting System, the Circular No. 202/2014/TT-BTC dated 22 December 2014 guiding preparation and presentation of the Consolidated Financial Statements, the Circular No. 53/2016/TT-BTC dated 21 March 2016 as well as other Circulars guiding the implementation of the Accounting Standards of the Ministry of Finance in preparation and presentation of the Consolidated Financial Statements.

2. Statement of the compliance with the Accounting Standards and System

The General Director of the Parent Company ensures to follow all the requirements of the Vietnamese Accounting Standards, the Vietnamese Enterprise Accounting System, which were issued together with the Circular No. 200/2014/TT-BTC dated 22 December 2014, the Circular No. 202/2014/TT-BTC dated 22 December 2014, the Circular No. 53/2016/TT-BTC dated 21 March 2016 as well as other Circulars guiding the implementation of the Accounting Standards of the Ministry of Finance in preparation and presentation of the Consolidated Financial Statements.

IV. ACCOUNTING POLICIES

1. Accounting convention

All the Consolidated Financial Statements are prepared on the accrual basis (except for the information related to cash flows).

2. Consolidation bases

The Consolidated Financial Statements include the Financial Statements of the Parent Company and those of its subsidiaries. A subsidiary is an enterprise that is controlled by the Parent Company. The control exists when the Parent Company has the power to directly or indirectly govern the financial and operating policies of the subsidiary to obtain economic benefits from its activities. In determining the control power, the potential voting right arising from options or debt and capital instruments that can be converted into common shares as of the balance sheet date should also be taken into consideration.

The financial performance of the subsidiaries, which are acquired or disposed during the year, are included in the Consolidated Income Statement from the date of acquisition or disposal of investments in these subsidiaries.

The Financial Statements of the Parent Company and those of subsidiaries used for consolidation are prepared in the same accounting period and apply consistently accounting policies to the same types of transactions and events in similar circumstances. In the case that the accounting policy of a subsidiary is different from the accounting policy applied consistently in the Group, the Financial Statements of that subsidiary will be properly adjusted before being used for the preparation of the Consolidated Financial Statements.



Address: No. 47 Street No. 17, Quarter 3, Hiep Binh Phuoc Ward, Thu Duc City, Ho Chi Minh City CONSOLIDATED FINANCIAL STATEMENTS

For the fiscal year ended 31 December 2024

Notes to the Consolidated Financial Statements (cont.)

Intra-group balances in the Balance Sheet and intra-group transactions and unrealized profits resulting from these transactions must be completely eliminated. Unrealized losses resulting from intra-group transactions are also eliminated unless costs cannot be recovered

Benefits of non-controlling shareholders reflect profit or loss and net assets of subsidiary, which are not hold by the Group and presented in a separate item of the Consolidated Income Statement and Consolidated Balance Sheet (classified under "Owner's equity"). Benefits of non-controlling shareholders include the values of their non-controlling benefits at the initial date of business combination and those arise within the ranges of changes in owner's equity from the date of business combination. The losses arising in the subsidiaries are attributed equally to the ownership rate of non-controlling shareholders, even if such losses are higher than the interest owned by these shareholders in net assets of the subsidiaries.

3. Foreign currency transactions

Transactions in foreign currencies are converted at the actual exchange rates ruling as of the transaction dates. The ending balances of monetary items in foreign currencies are converted at the actual exchange rates ruling as of the balance sheet date.

Foreign exchange differences arisen from foreign currency transactions during the year shall be included into financial income or financial expenses. Foreign exchange differences due to the revaluation of ending balances of the monetary items in foreign currencies after offsetting their positive differences against negative differences shall be included into financial income or financial expenses.

The exchange rate used to convert foreign currency transactions is the actual exchange rate ruling as at the time of these transactions. The actual exchange rates applied to foreign currency transactions are as follows:

- For capital contribution made or received: the buying/selling rate of the bank where the Group opens its account to receive capital contributed from investors as of the date of capital contribution.
- For receivables: the buying rate ruling as at the time of transaction of the commercial bank where the Group designates the customers to make payments.
- For payables: the selling rate ruling as at the time of transaction of the commercial bank where the Group supposes to make payments.
- For acquisition of assets or immediate payments in foreign currency (not included into payable accounts): the buying rate of the commercial bank where the Group makes payments.

The exchange rates used to re-evaluate the ending balances of monetary items in foreign currencies are determined according to the following principles:

- For foreign currency deposits: the buying rate of the bank where the Group opens its foreign currency account.
- For monetary items in foreign currencies classified as other assets: the buying rate of Joint Stock Commercial Bank for Foreign Trade of Vietnam (Vietcombank) – Ho Chi Minh City Branch where the Group frequently conducts transactions.
- For monetary items in foreign currencies classified as liabilities: the selling rate of Joint Stock Commercial Bank for Foreign Trade of Vietnam (Vietcombank) – Ho Chi Minh City Branch where the Group frequently conducts transactions.



Address: No. 47 Street No. 17, Quarter 3, Hiep Binh Phuoc Ward, Thu Duc City, Ho Chi Minh City CONSOLIDATED FINANCIAL STATEMENTS

For the fiscal year ended 31 December 2024

Notes to the Consolidated Financial Statements (cont.)

4. Cash and cash equivalents

Cash includes cash on hand and demand deposits. Cash equivalents are short-term investments of which the due dates do not exceed 3 months from the dates of the investments that are readily convertible into known amounts of cash and that are subject to an insignificant risk of change in value as of the balance sheet date.

5. Financial investments

Trading securities

Investments classified as trading securities are those held by the Group for the trading purpose with the aim of making profit.

Trading securities are recognized at original costs which include fair value of the payments made at the time of the transaction plus other costs attributable to transaction costs.

The time of recognizing trading securities is when the Group acquires the ownership, as follows:

- For listed securities: recognized at the time of order-matching (T+0).
- For unlisted securities: recognized at the time of acquiring official ownership as stipulated by law.

Interest, dividends, and profit incurred prior to the acquisition of trading securities are deducted to the costs of such securities. Interest, dividends and profit incurred after the acquisition of such securities are recorded in the Group's financial income. Particularly, the dividends paid in form of shares are not recorded as an increase in values, but the increasing quantity is followed up.

Provisions for devaluation of trading securities are made for each particular type of securities in the market of which the fair value is lower than original costs. The fair value of trading securities is determined as follows:

- For securities listed on the stock market: the closing price at the most recent trading date by the balance sheet date.
- For shares registered for trading on UPCOM by unlisted public companies and State-owned enterprises which are equitized in the form of public offering: the average reference price in the 30 most preceding trading days prior to the balance sheet date, disclosed by Stock Exchange.
- For shares listed on the stock market or shares registered for trading on Upcom without transactions within 30 days prior to the date of provision, the shares which are delisted, canceled or suspended from trading: provision is made based on the losses of the investee at the rate equal to the difference between the actual capital invested by the owners and owner's equity as of the balance sheet date multiplying by the ownership rate over the total actual charter capital invested.

Increases/(decreases) in the provisions for devaluation of trading securities as of the balance sheet date are recorded into financial expenses.

Gain or loss from transfer of trading securities is recognized into financial income or financial expenses. The costs are determined in accordance with the mobile weighted average method.



Address: No. 47 Street No. 17, Quarter 3, Hiep Binh Phuoc Ward, Thu Duc City, Ho Chi Minh City CONSOLIDATED FINANCIAL STATEMENTS

For the fiscal year ended 31 December 2024

Notes to the Consolidated Financial Statements (cont.)

Held-to-maturity investments

Investments are classified as held-to-maturity investments that the Group intends and is able to hold to maturity. Held-to-maturity investments of the Group only include term deposits and bonds held-to-maturity date for the purpose of receiving periodical interest.

Held-to-maturity investments are initially recognized at cost including the purchase cost and other transaction costs. After initial recognition, these investments are recorded at recoverable value. Interest from these held-to-maturity investments after acquisition date is recognized in the profit or loss on the basis of the interest income to be received. Interest incurred prior to the Group's acquisition of held-to-maturity investments is deducted to the costs at the acquisition time.

When there is reliable evidence proving that a part or the whole investment cannot be recovered and the loss is reliably measured, the loss is recognized as financial expenses during the year and directly deducted into the investment costs.

Loans

Loans are measured at costs less allowance for doubtful debts. Allowance for doubtful debts of loans is made on the basis of estimated losses.

Investments in associate

Associates

An associate is an entity which the Group has significant influence but not the control to govern the financial and operating policies. Significant influence is the right to participate in making the associate's financial and operating policies but not control those policies.

Investments in associate are recorded as in the owner's equity method. Accordingly, the investment into associate is initially recorded at costs on the Consolidated Financial Statements and then adjusted for the post acquisition change in the Group's share of net assets of the associate. If the Group's share of loss of an associate exceeds or equals the carrying amount of an investment, the investment is then reported at nil (0) value on the Consolidated Financial Statements, except when the Group has obligations to pay on behalf of the associate to satisfy obligations of the associate.

The Financial Statements of the associate are prepared for the fiscal year that is the same with the Consolidated Financial Statements of the Group. In the case that the accounting policy of an associate is different from the accounting policy applied consistently in the Group, the Financial Statements of that associate will be properly adjusted before being used for the preparation of the Consolidated Financial Statements.

Unrealized profits/(losses) arising from transactions with associates are eliminated in proportion to the amount under the Group's ownership in the preparation of the Consolidated Financial Statements.

Investments in equity instruments of other entities

Investments in equity instruments of other entities include such investments in equity instruments that do not enable the Group to have the control, joint control or significant influence on these entities.

Investments in equity instruments of other entities are initially recognized at costs, including cost of purchase plus other directly attributable transaction costs. Dividends and profit incurred prior to the acquisition of investments are deducted into investment costs. Dividends and profit incurred after the acquisition of investments are recorded into the Group's financial income. Particularly, the dividends paid in form of shares are not recorded as an increase in costs, but the increases in quantity of shares is followed up.

.987

ĖM!

AV K

* P.

Address: No. 47 Street No. 17, Quarter 3, Hiep Binh Phuoc Ward, Thu Duc City, Ho Chi Minh City CONSOLIDATED FINANCIAL STATEMENTS

For the fiscal year ended 31 December 2024

Notes to the Consolidated Financial Statements (cont.)

Provisions for impairment of investments in equity instruments of other entities are made as follows:

- For investments in listed shares or fair value of investments which is reliably measured, provisions
 are made on the basis of the market value of shares.
- For investments of which the fair value cannot be measured at the time of reporting, provision is made based on the losses suffered by investees, with the amount is defined by the difference between owners' actual contributed capital and the total owners' equity as of the balance sheet date multiplied (x) by the Group's rate of charter capital owning in these investees.

Increases/decreases in the provisions for impairment of investments in equity instruments of other entities as of the balance sheet date are recorded into financial expenses.

6. Receivables

Receivables are recognized at the carrying amounts less allowances for doubtful debts.

The classification of receivables as trade receivables and other receivables is made according to the following principles:

- Trade receivables reflect receivables concerning the commercial nature arising from purchase and sale transactions between the Group and customers who are independent to the Group.
- Other receivables reflect receivables not concerning the commercial nature and irrelevant to purchase and sale transactions.

Allowance is made for each doubtful debt on the basis of estimated loss.

Increases/decreases in the obligatory allowance for doubtful debts as of the balance sheet date are recorded into general and administration expenses.

7. Inventories

Inventories are recognized at the lower of cost or net realizable value.

Cost of inventories is determined as follows:

- For materials and merchandise: Costs comprise costs of purchases and other directly relevant costs incurred in bringing the inventories to their present location and conditions.
- Work-in-process: Costs comprise costs of main materials (for production) and costs of labor (for processing).
- For finished goods: Costs comprise costs of materials, direct labor and directly relevant general manufacturing expenses allocated on the basis of normal operations.

Stock-out costs are determined in accordance with the weighted average method and recorded in line with the perpetual method.

Net realizable value is the estimated selling price of inventories in the ordinary course of business less the estimated costs of completion and the estimated costs necessary to make the sale.

Allowance for devaluation of inventories is recognized for each type of inventories when their costs are higher than their net realizable values. Increases/decreases in the obligatory allowance for devaluation of inventories as of the balance sheet date are recorded into costs of sales.



Address: No. 47 Street No. 17, Quarter 3, Hiep Binh Phuoc Ward, Thu Duc City, Ho Chi Minh City CONSOLIDATED FINANCIAL STATEMENTS

For the fiscal year ended 31 December 2024

Notes to the Consolidated Financial Statements (cont.)

8. Prepaid expenses

Prepaid expenses comprise actual expenses incurred and relevant to financial performance in several accounting periods. Prepaid expenses of the Group mainly include prepaid land rental; expenses of office, plant renovation and repair and expenses of tools. These prepaid expenses are allocated over the prepayment period or period in which corresponding benefits are realized.

Prepaid land rental

Prepaid land rental reflects the rental prepaid for the land being used by the Group and is allocated into costs in accordance with the straight-line method over the lease term.

Expenses of office, plant renovation and repair

Expenses of office, plant renovation and repair are allocated into costs in accordance with the straight-line method for the maximum period of 36 months.

Tools

Expenses of tools being put into use are allocated into costs in accordance with the straight-line method for the maximum period of 36 months.

9. Operating leased assets

A lease is classified as an operating lease if it transfers substantially all the risks and rewards incident to ownership belonging to the lessor. The lease expenses are allocated in the operation costs in accordance with the straight-line method over the lease term and do not depend on the method of lease payment.

10. Tangible fixed assets

Tangible fixed assets are determined by their historical costs less accumulated depreciation. Historical costs of tangible fixed assets include all the expenses paid by the Group to bring the asset to its working condition for its intended use. Other expenses arising subsequent to initial recognition are included into historical costs of fixed assets only if it can be clearly demonstrated that the expenditure has resulted in future economic benefits expected to be obtained from the use of these assets. Those which do not meet the above conditions will be recorded into operation costs during the year.

When a tangible fixed asset is sold or disposed, its historical cost and accumulated depreciation are written off, then any gain or loss arising from such disposal is included in the income or the expenses during the year.

Tangible fixed assets are depreciated in accordance with the straight-line method over their estimated useful lives. The depreciation years applied are as follows:

| Fixed assets | Years |
|-----------------------------|---------|
| Buildings and structures | 05 - 50 |
| Machinery and equipment | 03 - 15 |
| Vehicles | 06 - 10 |
| Office equipment | 03 - 08 |
| Other tangible fixed assets | 03 - 10 |



Address: No. 47 Street No. 17, Quarter 3, Hiep Binh Phuoc Ward, Thu Duc City, Ho Chi Minh City CONSOLIDATED FINANCIAL STATEMENTS

For the fiscal year ended 31 December 2024

Notes to the Consolidated Financial Statements (cont.)

11. Financial leased assets

A lease is classified as a finance lease if it transfers substantially all the risks and rewards incident to ownership belonging to the lessee. Financial leased assets are determined by their historical costs less accumulated depreciation. Historical cost is the lower cost of the fair value of the leased asset at commencement of the lease term and the present value of the minimum lease payments. Discount rate used to calculate the present value of the minimum lease payments is the interest rate implicit in the lease or else mentioned in the lease. If the interest rate implicit in the lease cannot be determined, the incremental borrowing rate at commencement of the lease term will be applied.

Financial leased assets are depreciated in accordance with the straight-line method over their estimated useful lives. If there is no reasonable certainty that the Group will obtain ownership at the end of the lease, the fixed asset shall be depreciated over the shorter of the lease term and the estimated useful life of the asset. The depreciation years of the financial leased vehicles, machinery and equipment are 10 years.

12. Intangible fixed assets

Intangible fixed assets are determined by their initial costs less accumulated amortization.

Initial costs of intangible fixed assets include all the costs paid by the Group to bring the asset to its working condition for its intended use. Other costs relevant to intangible fixed assets arising subsequent to initial recognition are included into operation costs during the year only if these costs are associated with a specific intangible fixed asset and result in future economic benefits expected to be obtained from the use of these assets.

When an intangible fixed asset is sold or disposed, its initial costs and accumulated amortization are written off, then any gain or loss arising from such disposal is included in the income or the expenses during the year.

The Group's intangible fixed assets include:

Land use right

Land use right includes all the actual expenses paid by the Group directly related to the land being used. The land use right is amortized in accordance with the straight-line method from 6-50 years.

Computer software

Expenses attributable to computer software, which is not a part associated with the relevant hardware, will be capitalized. Costs of computer software include all the expenses paid by the Group until the date the software is put into use. Computer software is amortized in accordance with the straight-line method in 3 - 20 years.

Other intangible fixed assets

Other intangible fixed assets are Leed Certificate and actual costs paid by the Group which are directly related to the receipt of the certificate. Initial costs of other intangible fixed assets are amortized in accordance with the straight-line method in 20 years.

13. Investment properties

Investment property is the apartment owned by the Corporation to earn rentals. Investment properties for lease are measured at their historical costs less accumulated depreciation. Historical cost includes all the expenses paid by the Company or the fair value of other considerations given to acquire the assets up to the date of its acquisition or construction.



Address: No. 47 Street No. 17, Quarter 3, Hiep Binh Phuoc Ward, Thu Duc City, Ho Chi Minh City CONSOLIDATED FINANCIAL STATEMENTS

For the fiscal year ended 31 December 2024

Notes to the Consolidated Financial Statements (cont.)

Expenses related to investment property arising subsequent to initial recognition should be added to the historical cost of the investment property when it is probable that future economic benefits, in excess of the originally assessed standard of performance of the existing investment property, will flow to the Group.

When the investment property is sold or disposed, its historical cost and accumulated depreciation are written off, then any gain or loss arising from such disposals is included in the income or the expenses during the year.

Investment properties for lease which are houses and land use right are depreciated in accordance with the straight-line method over their estimated useful lives. The depreciation years of the investment properties are 30 - 35 years.

14. Construction-in-progress

Construction-in-progress reflects the expenses (including relevant loan interest expenses following the accounting policies of the Group) directly related to assets under construction and machinery and equipment under installation to serve for production, leasing, and management as well as the repair of fixed assets in progress. These assets are recorded at historical costs and not depreciated.

15. Business combination and goodwill

The business combination is accounted by applying acquisition method. The costs of business combination include the fair values as at the acquisition date of the exchanged assets, the incurred or assumed liabilities as well as the equity instruments issued by the Group in exchange for control of the acquiree, plus any cost directly attributable to the business combination. The acquired assets, the identifiable and contingent liabilities assumed from the business combination are recognized at their fair values as at the acquisition date.

If the business combination covers some accounting periods, the cost of business combination equals the total investment made at the date of obtaining the control of subsidiaries plus the amount of previous investments which are re-evaluated at fair value as at the date of obtaining the control of subsidiaries. The difference between the re-evaluated amount and the cost of investment shall be recorded in the financial performance provided that the Group does not have any significant influence on subsidiaries prior the date of obtaining the control and the investment in subsidiaries is presented in line with the cost method. In case where the Group has significant influence on the subsidiaries prior the date of obtaining the control the investment in subsidiaries is presented in line with the equity method, the difference between the re-evaluated amount and the cost of investment determined in line with the equity method shall be recorded in the financial performance; and the difference between the investment determined in line with the equity method and the cost of investment shall be directly recorded in "Retained earnings" of the Consolidated Balance Sheet.

The excess of the cost of business combination over the ownership share of the Group in the net fair value of the assets, the identifiable and contingent liabilities of acquiree which are recognized at the date obtaining the control of subsidiaries is recognized as goodwill. If the ownership share of the Group in the net fair value of the assets, the identifiable and contingent liabilities of acquiree which are recognized at the date of obtaining the control of subsidiaries exceeds the cost of business combination, the difference will be included in the financial performance.

The goodwill is allocated according the straight-line method for the maximum period of 10 years. When there is evidence that goodwill loss is more than the allocated amount, the allocated amount during the year is the loss incurred.

The benefit of non-controlling shareholders as at the date of business combination is initially measured on the basis of the ownership share of non-controlling shareholders in the fair values of the assets, the liabilities and the inherent liabilities recognized.



Address: No. 47 Street No. 17, Quarter 3, Hiep Binh Phuoc Ward, Thu Duc City, Ho Chi Minh City CONSOLIDATED FINANCIAL STATEMENTS

For the fiscal year ended 31 December 2024

Notes to the Consolidated Financial Statements (cont.)

16. Payables and accrued expenses

Payables and accrued expenses are recorded for the amounts payable in the future associated with the goods and services received. Accrued expenses are recorded based on reasonable estimates for the amounts payable.

The classification of payables as trade payables, accrued expenses and other payables is made on the basis of following principles:

- Trade payables reflect payables of commercial nature arising from the purchase of goods, services, or assets, of which the seller is an independent entity with the Group.
- Accrued expenses reflect expenses for goods, services received from suppliers or supplied to
 customers but have not been paid, invoiced or lack of accounting records and supporting
 documents; pay on leave payable to employees; and accrual of operation expenses.
- Other payables reflect payables of non-commercial nature and irrelevant to purchase, sales of goods or provisions of services.

The payables and accrued expenses are classified as short-term and long-term items in the Consolidated Balance Sheet on the basis of their remaining term as of the balance sheet date.

17. Ordinary bonds

Ordinary bonds include bonds that cannot be converted into shares.

The carrying value of ordinary bonds is reflected on the net value of the face value minus discount and plus bond premium.

The Company follows discount and premium for each type of issued ordinary bonds and the allocation of each discount and premium when determining borrowing costs included into expenses or capitalized for each period. Details are as follows:

- Bond discounts are gradually allocated into borrowing costs for each period during the term of bonds.
- Bond premiums are gradually allocated as a decrease into borrowing costs for each period during the term of bonds.

The Company may choose to apply the effective interest method or straight-line method to allocate discounts or premiums:

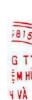
- For the effective interest method, discounts or premiums are allocated to each period by the
 differences between the interest expenses payable in each interest payment period (calculated by
 the beginning balance of the bonds multiplied by the actual market interest rate) with the amount
 payable for each period.
- For straight-line method: discounts or premiums are gradually allocated throughout the term of bonds.

Issuing costs of convertible bonds are allocated matching the term of bonds under the straight-line method or the effective interest rate method and recognized in financial expenses or capitalized.

18. Provisions for severance allowances

The Group has to pay for severance allowances to the employees who have worked regularly for the Group for 12 months or more for the period in which employees do not pay for unemployment insurance when they terminate the labor contracts. Provisions for severance allowances are appropriated at the rate equal to $\frac{1}{2}$ of the average salary plus the salary allowances (if any) in the most recent 6 consecutive months to the date of preparing the Financial Statements for each working year.

Increases/decreases of provisions for severance allowances are appropriated at the balance sheet date and recorded in general and administration expenses.



Address: No. 47 Street No. 17, Quarter 3, Hiep Binh Phuoc Ward, Thu Duc City, Ho Chi Minh City CONSOLIDATED FINANCIAL STATEMENTS

For the fiscal year ended 31 December 2024

Notes to the Consolidated Financial Statements (cont.)

19. Owner's equity

Owner's capital

The owner's capital is recorded according to the actual amounts invested by shareholders of the Parent Company.

Share premiums

Share premiums are recorded in accordance with the difference between the issuance price and face value upon the IPO, additional issue or the difference between the re-issuance price and carrying value of treasury shares and the equity component of convertible bonds upon maturity date. Expenses directly related to the additional issue of shares and the re-issuance of treasury shares are recorded as a decrease in share premiums.

Treasury shares

When a share capital in the owner's equity is re-purchased, the amount payable including the expenses related to the transaction is recorded as treasury shares and a corresponding decrease in owner's equity then is recognized. When this share capital is re-issued, the difference between the re-issuance price and carrying value of treasury shares is recorded in share premiums.

20. Profit distribution

Profit after tax is distributed to the shareholders after appropriation for funds under the Charter of the Company as well as legal regulations and approved by the General Meeting of Shareholders.

The distribution of profit to the shareholders is made with consideration toward non-cash items in the retained earnings that may affect cash flows and payment of dividends such as profit due to revaluation of assets contributed as investment capital, profit due to revaluation of monetary items, financial instruments and other non-cash items.

Dividends are recorded as payables upon approval of the General Meeting of Shareholders.

21. Recognition of revenue and income

Revenues from sales of merchandise, finished goods

Revenues from sales of merchandise, finished goods shall be recognized when all of the following conditions are satisfied:

- The Group transfers most of risks and benefits incident to the ownership of products or merchandise to customers.
- The Group retains neither continuing managerial involvement to the degree usually associated with ownership nor effective control over the merchandise sold.
- The amount of revenue can be measured reliably. When the contracts stipulate that buyers have the right to return products, merchandise purchased under specific conditions, the revenue is recorded only when those specific conditions are no longer exist and buyers retains no right to return products, merchandise (except for the case that such returns are in exchange for other goods or services).
- The Group received or shall probably receive the economic benefits associated with sale transactions.
- The cost incurred or to be incurred in respect of the sale transaction can be measured reliably.

Revenue from provisions of services

Revenue from provisions of services shall be recognized when all of the following conditions are satisfied:

- The amount of revenue can be measured reliably. When the contract stipulates that the buyer is
 entitled to return the services provided under specific conditions, the revenue is recognized only
 when these specific conditions are no longer existed and the buyer is not entitled to return the
 services provided.
- The Group received or shall probably receive the economic benefits associated with the provision of services.



Address: No. 47 Street No. 17, Quarter 3, Hiep Binh Phuoc Ward, Thu Duc City, Ho Chi Minh City CONSOLIDATED FINANCIAL STATEMENTS

For the fiscal year ended 31 December 2024

Notes to the Consolidated Financial Statements (cont.)

- The stage of completion of the transaction at the end of reporting period can be measured reliably.
- The costs incurred for the transaction and the costs to complete the transaction can be measured reliably.

In the case that the services are provided in several accounting periods, the determination of revenue is done on the basis of the volume of work done as of the balance sheet date.

Revenue from processing service

Revenue from processing materials, goods are the actual amount received, exclusive of the value of materials and goods.

Revenue from operating lease

Revenue from operating lease is recognized in accordance with the straight-line method during the lease term. Rentals received in advance for several periods are allocated to revenues in consistence with the lease term.

Revenue from sales of real estate

Revenue from sales of real estate that invested by the Group shall be recognized when all of the following conditions are satisfied:

- Real estate is fully completed and handed over to the buyers, and the Group transfers most of risks and benefits incident to the ownership of real estate to the buyer.
- The Group retains neither continuing managerial involvement to the degree usually associated with ownership nor effective control over the real estate sold.
- The amount of revenue can be measured reliably.
- The Group received or shall probably receive the economic benefits associated with the transaction.
- The costs incurred or to be incurred in respect of the transaction can be measured reliably.

In case the customer has the right to complete the interior of the real estate and the Group completes the interiors according to the designs, models as requested by customer under a separate contract on interior completion, the revenue is recognized upon the completion and handover of the main construction works to customers.

Interest

Interest is recorded, based on the term and the actual interest rate applied in each particular year.

Dividends and profit received

Income from dividends and profit are recognized when the Group has the right to receive dividends or profit from the capital contribution. Particularly, the dividends paid in form of shares are not recorded as an increase in value, but the increasing quantity is followed up.

22. Revenue deductions

Revenue deductions include trade discounts, sales allowances and sales returns incurred in the same period of providing products, in which revenues are derecognized.

In case of products provided in the previous years but trade discounts, sales allowances, sales returns incurred in the current year, revenues are derecognized as follows:

- If sales allowances, trade discounts, sales returns incur prior to the release of the Consolidated Financial Statements, revenues are derecognized on the Consolidated Financial Statements of the current year.
- If sales allowances, trade discounts, sales returns incur after the release of the Consolidated Financial Statements, revenues are derecognized on the Consolidated Financial Statements of the following year.



Address: No. 47 Street No. 17, Quarter 3, Hiep Binh Phuoc Ward, Thu Duc City, Ho Chi Minh City CONSOLIDATED FINANCIAL STATEMENTS

For the fiscal year ended 31 December 2024

Notes to the Consolidated Financial Statements (cont.)

23. Borrowing costs

Borrowing costs are interests and other costs that the Group directly incurs in connection with the borrowing.

Borrowing costs are recorded as an expense when it is incurred. In case the borrowing costs are directly attributable to the construction or the production of an asset in progress, which takes a substantial period of time (over 12 months) to get ready for intended use or sales of the asset, these costs will be included in the cost of that asset. To the extent that the borrowings are especially for the purpose of construction of fixed assets and investment properties, the borrowing cost is eligible for capitalization even if construction period is under 12 months. Incomes arisen from provisional investments as loans are recognized as a decrease in the costs of relevant assets.

In the event that general borrowings are partly used for the acquisition, construction or production of an asset in progress, the costs eligible for capitalization will be determined by applying the capitalization rate to average accumulated expenditure on construction or production of that asset. The capitalization rate is computed at the weighted average interest rate of the borrowings not yet paid during the year, except for particular borrowings serving the purpose of obtaining a specific asset.

24. Expenses

Expenses are those that result in outflows of the economic benefits and are recorded at the time of transactions or when incurrence of the transaction is reliable regardless of whether payment for expenses is made or not.

Expenses and their corresponding revenues are simultaneously recognized in accordance with matching principle. In the event that matching principle conflicts with prudence principle, expenses are recognized based on the nature and regulations of accounting standards in order to guarantee that transactions can be fairly and truly reflected.

25. Corporate income tax

Corporate income tax includes current income tax and deferred income tax.

Current income tax

Current income tax is the tax amount computed based on the taxable income. Taxable income is different from accounting profit due to the adjustments of temporary differences between tax and accounting figures, non-deductible expenses as well as those of non-taxable income and losses brought forward.

Deferred income tax

Deferred income tax is the amount of corporate income tax payable or refundable due to temporary differences between book values of assets and liabilities serving the preparation of the Financial Statements and the values for tax purposes. Deferred income tax liabilities are recognized for all the temporary taxable differences. Deferred income tax assets are recorded only when there is an assurance on the availability of taxable income in the future against which the temporarily deductible differences can be used.

Carrying values of deferred corporate income tax assets are considered as of the balance sheet date and will be reduced to the rate that ensures enough taxable income against which the benefits from part of or all of the deferred income tax can be used. Deferred corporate income tax assets, which have not been recorded before, are considered as of the balance sheet date and are recorded when there is certainly enough taxable income to use these unrecognized deferred corporate income tax assets.



Address: No. 47 Street No. 17, Quarter 3, Hiep Binh Phuoc Ward, Thu Duc City, Ho Chi Minh City CONSOLIDATED FINANCIAL STATEMENTS

For the fiscal year ended 31 December 2024

Notes to the Consolidated Financial Statements (cont.)

Deferred income tax assets and deferred income tax liabilities are determined at the estimated rate to be applied in the year when the assets are recovered or the liabilities are settled based on the effective tax rates as of the balance sheet date. Deferred income tax is recognized in the Income Statement. In the case that deferred income tax is related to the items of the owner's equity, corporate income tax will be included in the owner's equity.

The Group shall offset deferred tax assets and deferred tax liabilities if:

- The Group has the legal right to offset current income tax assets against current income tax liabilities; and
- Deferred income tax assets and deferred income tax liabilities are relevant to corporate income tax which is under the management of one tax authority either:
 - Of the same subject to corporate income tax; or
 - The Group has intention to pay current income tax liabilities and current income tax assets on a net basis or recover tax assets and settle tax liability simultaneously in each future period to the extent that the majority of deferred income tax liabilities or deferred income tax assets are paid or recovered.

26. Segment reporting

A business segment is a distinguishable component of the Group that is engaged in manufacturing or providing products or services and that is subject to risks and returns that are different from those of other business segments.

A geographical segment is a distinguishable component of the Group that is engaged in manufacturing or providing products or services within a particular economic environment and that is subject to risks and returns that are different from those of components operating in other economic environments.

The segment information is prepared and presented in conformity with the accounting policies applicable to the preparation and presentation of the Consolidated Financial Statements of the Group.

27. Related parties

A party is considered a related party of the Group in case that party is able to control the Group or to cause material effects on the financial decisions as well as the operations of the Group. A party is also considered a related party of the Group in case that party is under the same control or is subject to the same material effects.

Considering the relationship of related parties, the nature of relationship is focused more than its legal form.

V. ADDITIONAL INFORMATION ON THE ITEMS OF THE CONSOLIDATED BALANCE SHEET

1. Cash and cash equivalents

| | Ending balance | Beginning balance |
|---|-----------------------|-------------------|
| Cash on hand | 1.318.466.194 | 891.939.603 |
| Demand deposits in banks (i) | 119.949.930.621 | 109.031.608.214 |
| Cash equivalents (bank deposits of which the | | |
| principal maturity is from or under 3 months) | 201.980.000.000 | 316.644.124.661 |
| Total | 323.248.396.815 | 426.567.672.478 |
| | | |



Address: No. 47 Street No. 17, Quarter 3, Hiep Binh Phuoc Ward, Thu Duc City, Ho Chi Minh City CONSOLIDATED FINANCIAL STATEMENTS

For the fiscal year ended 31 December 2024

Notes to the Consolidated Financial Statements (cont.)

In which, the dividends received from Ho Chi Minh City Medical Import Export Joint Stock Company (an associate) with the amount of VND 383.450.274 have been frozen because the quantity of shares invested in this company has been used by the Group as collateral for bonds issued by Thanh Cong Securities Joint Stock Company (a subsidiary).

2. Financial investments

The financial investments of the Group include trading securities, held-to-maturity investments, investments in associate and investments in other entities. The Group's financial investments are as follows:

2a. Trading securities

| | | Ending balance | | Beginning balance | | |
|--|----------------------------------|--|--------------------------------------|-------------------|-----------------|------------------|
| | Original amount | Fair values | Provisions | Original amount | Fair values | Provisions |
| Shares | 750.049.285.768 | 621.990.473.214 | (165.474.312.825) | 580.823.696.046 | 584.944.307.388 | (14.213.074.061) |
| Bao Minh Insurance Corporation | 11.027.695.643 | 10.614.912.000 | (412.783.643) | 42.620.662,599 | 37.914.397.500 | (4.706.265.099) |
| Quang Ngai Sugar Joint Stock Company | 26.528.063.217 | 29.078.290.000 | - | 40.468.282.093 | 40.422.725.000 | (764.022.028) |
| Quang Ninh Thermal Power Joint | | | | | | |
| Stock Company | 85.026.650.990 | 80.831.322.160 | (4.195.328.830) | 93.051.044.540 | 91.592.377.900 | (1.514.298.891) |
| ACB | 58.794.999.066 | 72.765,004.200 | | 113,430,283,723 | 119.174.482.000 | • |
| Foreign Trade Development and Investment Corporation of Ho Chi Minh City | | 2.0 | | 60.160.000.000 | 65.875.200.000 | |
| Hoa Phat Textbook Printing Joint | | | | | | |
| Stock Company | 170.599.926.660 | 19.862.320.800 | (150.737.605.860) | 185.991.636.000 | 186.381.832.600 | 14 |
| Techcombank | 127.832.014.931 | 133.578.350.000 | = | 721 | 0.2 | 2 |
| Dry Cell and Storage Battery Jointstock Company | 24.237.034.119 | 27.985.580.000 | | . 0#3 | | - |
| VPBank | 15.381.318.787 | 15.936.000,000 | - | 100 | - | - |
| Vietcap Securities Joint Stock | | | | | | |
| Company | 29.145.281.312 | 27.224.000.000 | (1.921.281.312) | 9.20 | | = |
| Thanh Cong Growth Fund | 47.000.000.000 | 47.493.876.000 | - | 120 | 92 | - |
| VIB | 72.714.824.554 | 76.158.230.000 | | 3.229.964.972 | 3.430.000.000 | - |
| Other shares | 81.761.476.489 | 80.462.588.054 | (8.207.313.180) | 41.871.822.119 | 41.671.787.091 | (7.228.488.043) |
| Bonds | nerod danestid vorvokráli Proble | euro-Politick Collection Collection (CSV) (CV) | January State Later Pro-Act Children | 3.000.000.000 | 3.000.000.000 | |
| Bonds of Vietcombank | | · e | I S | 3.000.000.000 | 3.000.000.000 | |
| Total | 750.049.285.768 | 621.990.473.214 | (165.474.312.825) | 583.823.696.046 | 587.944.307.388 | (14.213.074.061) |

Changes in provisions for impairment of trading securities are as follows:

| | Current year | Previous year |
|---|-----------------|------------------|
| Beginning balance | 14.213.074.061 | 70.206.245.476 |
| Extraction/(Reversal) of provisions during the year | 151.261.238.764 | (55.993.171.415) |
| Ending balance | 165.474.312.825 | 14.213.074.061 |

2b. Held-to-maturity investments

| | Ending balance | | I | Beginning balance | |
|---|-----------------------|------------------|-------------|-------------------|----------------|
| | Original amount | Carrying value | Orig amo | | Carrying value |
| Bank deposits of which the term is from more than 3 months to less than | | | - | | |
| 12 months (i) | 444.996.110.553 | - | | | F 350 |
| Bonds of Vietcombank | - | . I * | 5.000 | 0.000.000 | 5.000.000.000 |
| Total | 444.996.110.553 | | 5.000 | 0.000.000 | 5.000.000.000 |

Address: No. 47 Street No. 17, Quarter 3, Hiep Binh Phuoc Ward, Thu Duc City, Ho Chi Minh City CONSOLIDATED FINANCIAL STATEMENTS

For the fiscal year ended 31 December 2024

Notes to the Consolidated Financial Statements (cont.)

(i) The Group's term deposits at VRB and Vietcombank for the respective amounts of VND 169.996.110.553 and VND 115.000.000.000 have been used to secure the Group's loans from these banks (see Note No. V.23a).

Investments in associate 2c.

Information on the Group's investment in Ho Chi Minh City Medical Import Export Joint Stock Company is as follows:

| | Ending balance | Beginning balance |
|---|-----------------------|-------------------|
| Original amount | 111.188.317.346 | 79.503.047.620 |
| Profit incurred after investment date | 3.875.237.828 | 1.491.944.475 |
| Total | 115.063.555.174 | 80.994.992.095 |
| The value of the Group's ownership at the associate | e is as follows: | |
| | Current year | Previous year |
| Beginning balance | 80.994.992.095 | 79.503.047.620 |
| Capital contribution during the year | 32.068.720.000 | - |
| Receive dividends for the period prior to the | | |
| investment date | (383.450.274) | |
| Profit during the year | 2.383.293.353 | 1.491.944.475 |
| Ending balance | 115.063.555.174 | 80.994.992.095 |

Operation of the associate

Ho Chi Minh City Medical Import Export Joint Stock Company has been in the normal operation and has not experienced any significant change as compared to that of the previous year.

Transactions with the associate

Significant transactions between the Group and Ho Chi Minh City Medical Import Export Joint Stock Company are as follows:

| | Current year | Previous year |
|---|----------------|----------------|
| Interest on loan given | 1.597.223.876 | 263.548.022 |
| Loan given | 11.626.965.204 | 27.644.836.994 |
| Capital contribution | 32.068.720.000 | ÷ |
| Receipt of dividends before investment date | 383.450.274 | |
| Sales of merchandise | 172.160.723 | 321.345.805 |

2d. Investments in other entities

| | Ending balance | | Beginning balance | |
|--|-----------------|------------------|-------------------|------------|
| | Original amount | Provisions | Original amount | Provisions |
| Gia Dinh Development Corporation (i) | 23.600.000.000 | j e . | 23.600.000.000 | - |
| Seoul Metal Vietnam Joint Stock Company (ii) | 27.211.800.000 | : =: | 27.211.800.000 | 2 |
| Iris Land Joint Stock Company (iii) | 4,406.250.000 | () | 4.406.250.000 | |
| TQ Landscape Joint Stock Company(iv) | 10.060.000.000 | . | 10.060.000.000 | |
| An An Med Tech Group Joint Stock Company (v) | | | 6.520.500.000 | |
| Total | 65.278.050.000 | | 71.798.550.000 | - |
| | | | | |

- The Group holds 2.300.000 shares, equivalent to 6,07% of charter capital of Gia Dinh Development (i) Corporation.
- The Group holds 358.050 shares, equivalent to 2,13% of charter capital of Seoul Metal Vietnam Joint (ii) Stock Company.



Address: No. 47 Street No. 17, Quarter 3, Hiep Binh Phuoc Ward, Thu Duc City, Ho Chi Minh City CONSOLIDATED FINANCIAL STATEMENTS

For the fiscal year ended 31 December 2024

Notes to the Consolidated Financial Statements (cont.)

- (iii) According to the Stock Certificate No. 04/2023/GCN/KN dated 14 December 2023, the Group holds 375.000 shares, equivalent to 15% of charter capital of Iris Land Joint Stock Company.
- (iv) According to the Stock Certificate No. 04/2023/CNCP and the Shareholder's Registry No. 01/2023/SCD dated 14 December 2023, the Group holds 1.000.000 shares, equivalent to 10% of charter capital of TQ Landscape Joint Stock Company.
- (v) The Company transferred the entire 805.000 shares of An An Med Tech Group Joint Stock Company and collected all proceeds from the sale of shares with a transfer price amount of VND 6.990.620.000.

Fair value

The Group has not measured the fair value of the investments in other entities because there is no specific instruction on measurement of fair value.

3. Short-term trade receivables

| | Ending balance | Beginning balance |
|--|-----------------|-------------------|
| Ho Chi Minh City Medical Import Export Joint Stock | 384 | |
| Company (a related party) | 11.396.945 | - |
| Uniqlo Co., Ltd. | 176.675.275.142 | 5.669.636.000 |
| MGF Sourcing Far East., Ltd. | 39.342.148.088 | 119.998.816.847 |
| Phoenix Retail LLC | 162.490.554.166 | - |
| Receivables for sale of securities | | 75.100.003.300 |
| Express, LLC | 53.474.247.513 | 427.458.528 |
| Other customers | 183.920.655.404 | 122.909.558.896 |
| Total | 615.914.277.258 | 324.105.473.571 |

4. Short-term prepayments to suppliers

| , | Ending balance | Beginning balance |
|--|----------------|-------------------|
| Hanh Phu Medical Equipment and Products Company Limited | 323.091.000 | 4.526.112.000 |
| Artistic Milliners (PVT) Ltd. | - | 2.110.633.723 |
| Other suppliers | 4.778.996.016 | 4.082.704.179 |
| Total | 5.102.087.016 | 10.719.449.902 |

In which, the prepayment to the supplier for the acquisition of fixed assets is VND 2.616.047.000 (beginning balance: VND 5.399.382.794).

5. Receivables for loans

5a. Receivables for short-term loans

| | Ending balance | | Ending balance Be | | Beginning | Beginning balance | |
|--------------------------------------|-------------------|------------------|---------------------|-----------------|-----------|-------------------|--|
| | Value | Allowance | Value | Allowance | | | |
| Loan given to Mr. Tran Son Hai | | (4) | 324.360.000.000 | - | | | |
| Loan given to Mr. Dam Manh | | | | | | | |
| Cuong | | | 100.000.000.000 | 3. 5 | | | |
| Loan given to Ms. To My Phan | | S-1 | 70.000.000.000 | 2 | | | |
| Loan given to Mr. Cao Minh Son | 38.090.900.000 | (38.090.900.000) | 38.090.900.000 (| 38.090.900.000) | | | |
| Loan given to Venus HCMC | | | | | | | |
| Company Limited | 294.500.000.000 | - | 320.410.000.000 | - 1 | | | |
| Principal of margin loans | 598.938.859.874 | () =) | 699.575.276.903 | - | | | |
| Principal of securities sale advance | 108.505.490.528 | N= | 46.410.203.928 | - | | | |
| Loans given to other organizations | | | | | | | |
| and individuals | 97.434.885.472 | - | 173.963.463.023 | | | | |
| Total | 1.137.470.135.874 | (38.090.900.000) | 1.772.809.843.854 (| 38.090.900.000) | | | |



Address: No. 47 Street No. 17, Quarter 3, Hiep Binh Phuoc Ward, Thu Duc City, Ho Chi Minh City CONSOLIDATED FINANCIAL STATEMENTS

For the fiscal year ended 31 December 2024

Notes to the Consolidated Financial Statements (cont.)

The maximum term of loans given to other organizations and individuals is 12 months, starting from the date of the loan. The interest rate is from 6%/year to 16%/year. Some of these loans are secured by shares held at other companies and some others are unsecured loans.

5b. Receivables for long-term loans

| | Ending balance | Beginning balance |
|--|-----------------------|-------------------|
| Ho Chi Minh City Medical Import Export Joint Stock | | |
| Company (a related party) (i) | - | 27.644.836.994 |
| Loan given to Venus HCMC Company Limited | 14.000.000.000 | |
| Loan given to Mr. Tran Son Hai (ii) | 424.000.000.000 | - |
| Loan given to Ms. Pham Thi Ngoc Hieu (ii) | 101.820.000.000 | 19 |
| Loan given to Ms. To My Phan (iii) | 65.200.000.000 | - |
| Loan given to Ms. Pham Thi Hong (iii) | 42.000.000.000 | |
| Total | 647.020.000.000 | 27.644.836.994 |
| | | |

- (i) The loan given to Ho Chi Minh City Medical Import Export Joint Stock Company (an associate) is at the interest rate of 10%/year. The loan term is 12 years. The Company recovered the loan principal during the year.
- (ii) The loans given to Mr. Tran Son Hai and Ms. Pham Thi Ngoc Hieu are at the interest rate of 10,5%/year. The loan term is 24 months. These loans are secured by shares held by the third parties in other companies.
- The unsecured loans given to Ms. Pham Thi Hong and Ms. To My Phan are at the interest rate of 9,5%/year. The loan term is 18 months, starting from the date of signing the contract.

6. Other receivables

6a. Other short-term receivables

| | Ending balance Beginni | | Beginning | ng balance | |
|---|------------------------|-----------------|-----------------|------------------|--|
| | Value | Allowance | Value | Allowance | |
| Advance | 1.606.814.733 | - | 824.133.981 | * | |
| Interest on loans given | 23.444.298.733 | (6.126.194.014) | 101.352.768.353 | (6.126.194.014) | |
| Interest to be received | 27.651.780 | 1 | 44.358.070 | = | |
| Dividends receivable | 3.399.700.000 | · | 2.489.025.000 | - | |
| Mr. Doan Quang Sang - other receivables | 1.758.671.133 | (1.758.671.133) | 4.000.000.000 | (4.000.000.000) | |
| Short-term deposits | 237.028.637 | | 6.872.461.575 | | |
| Other short-term receivables | 561.796.110 | (100.470.182) | 4.038.845.745 | (2.253.218.672) | |
| Total | 31.035.961.126 | (7.985.335.329) | 119.621.592.724 | (12.379.412.686) | |

6b. Other long-term receivables

| | Ending balance | Beginning balance |
|--|-----------------------|-------------------|
| Ho Chi Minh City Medical Import Export Joint Stock | | |
| Company (a related party) - interest on loan given | :#X | 263.548.022 |
| Interest on loan given | 36.689.590.330 | <u>"</u> |
| Ho Chi Minh City Department of Planning and | | |
| Investment - deposit for guarantee of the contract | | |
| performance | 1.100.667.000 | 1.100.667.000 |
| Vietcombank Financial Leasing Co., Ltd Ho Chi | | |
| Minh City Branch - deposit for financial lease | 5.188.220.086 | 4.988.150.603 |
| Deposit for payment assistance fund | 9.793.188.642 | 7.859.409.869 |
| Payment to Derivative Clearing Fund (i) | 10.001.923.443 | <u> </u> |
| Other long-term deposits | 2.506.278.000 | 2.263.909.904 |
| Total | 65.279.867.501 | 16.475.685.398 |



Address: No. 47 Street No. 17, Quarter 3, Hiep Binh Phuoc Ward, Thu Duc City, Ho Chi Minh City CONSOLIDATED FINANCIAL STATEMENTS

For the fiscal year ended 31 December 2024

Notes to the Consolidated Financial Statements (cont.)

According to the Circular No. 58/2021/TT-BTC dated 12 July 2021 guiding some articles of the Decree No. 158/2020/ND-CP dated 31 December 2020 on derivative securities and derivative securities market, the Group has to contribute an initial minimum value of VND 10.000.000.000 to the Derivative Clearing Fund at Vietnam Securities Depository and Clearing Corporation as an direct clearing members and Vietnam Securities Depository. Clearing Corporation shall monthly re-evaluate the scale of the Clearing Fund and define the Clearing Fund contribution obligation of each member on the basis of the transaction scale, price fluctuations in the market, financial obligations, risk level and other criteria.

The contribution of each clearing member is periodically re-evaluated to ensure that it is not lower than the initial minimum contribution as prescribed.

In case where the contribution balance at the Clearing Fund is higher than the contribution obligation, the clearing member is allowed to withdraw the gap amount.

In case where the contribution balance at the Clearing Fund is lower than the contribution obligation, the clearing member is required to make additional contributions to cover the gap amount.

7. Doubtful debts

| | Ending balance | | Beginning balance | | | |
|--|--|-----------------|--------------------|-----------------|-----------------|--|
| | Overdue period | Original amount | Recoverable amount | Overdue period | Original amount | Recoverable amount |
| Mr. Cao Minh Son - | | | | | | |
| receivables for loan | | 20 000 000 000 | | More than 3 | 20 000 000 000 | |
| given | More than 3 years | 38.090.900.000 | - | years | 38.090.900.000 | • |
| Mr. Cao Minh Son – | | | | | | |
| receivables for | | | | More than 3 | | |
| interest on loan given | More than 3 years | 6.126.194.014 | 13 | years | 6.126.194.014 | (- |
| Express, LLC (i) | From 6 months to | | | | | |
| | less than 1 year | 51.121.077.531 | 23.517.563.317 | | := | (=) |
| Mr. Doan Quang | | | | | | |
| Sang - other | | | | More than 3 | | |
| receivables | More than 3 years | 1.831.355.283 | - | years | 4.000.000.000 | 3 = 0 |
| Other subjects | The control of the co | | | More than 3 | | |
| Control of the Contro | More than 3 years | 658.526.955 | | years | 3.524.849.967 | 32.612.344 |
| | From 2 years to | | | From 2 years to | | |
| | less than 3 years | 42.152.442 | 12.645.733 | | 130.396.040 | 91.277.228 |
| | From 1 year to | | | From 1 year to | | 5 - 1 - 1 1 1 1 1 1 1 1 1 1 1 1 1 1 1 1 1 1 1 |
| | less than 2 years | 891.120.866 | 445.560.433 | | 391.691.490 | 193.759.991 |
| | iess man 2 years | 071.120.000 | 443.300.433 | From 6 months | 371.071.470 | 175.757.771 |
| | From 6 months to | | | to less than 1 | | |
| | | 1 105 162 197 | 926 612 520 | | 2,447,700,000 | 1 712 200 000 |
| 724 11 7 | less than 1 year | 1.195.162.187 | 836.613.530 | year | | 1.713.390.000 |
| Total | | 99.956.489.278 | 24.812.383.013 | | 54.711.731.511 | 2.031.039.563 |

(i) Express, LLC has declared bankruptcy and filed for bankruptcy protection at the U.S. Bankruptcy Court. The recoverable value of this receivable amount is assessed based on the information as of the date of the Consolidated Financial Statements.

Changes in allowances for doubtful debts are as follows:

| | Current year | Previous year |
|--|-----------------|----------------|
| Beginning balance | 52.680.691.948 | 50.654.061.979 |
| Extraction of allowances | 25.960.985.705 | 2.026.629.969 |
| Treatment for debts for which allowances were made | (3.497.571.388) | - |
| Ending balance | 75.144.106.265 | 52.680.691.948 |
| = | | |



Address: No. 47 Street No. 17, Quarter 3, Hiep Binh Phuoc Ward, Thu Duc City, Ho Chi Minh City CONSOLIDATED FINANCIAL STATEMENTS

For the fiscal year ended 31 December 2024

Notes to the Consolidated Financial Statements (cont.)

8. Inventories

| | Ending balance | | Beginning | balance |
|------------------------|-----------------|-------------------|-----------------|--------------|
| | Original costs | Allowance | Original costs | Allowance |
| Goods in transit | 4.664.631.470 | (s =) | 4.719.255.314 | |
| Materials and supplies | 92.812.887.231 | (327.125.893) | 55.281.836.126 | - |
| Tools | 1.623.546.621 | 50 S | 1.721.051.875 | |
| Work-in-process | 232.833.266.943 | ((=) | 110.485.481.307 | - |
| Finished goods | 21.475.029.326 | (859.130.768) | 15.176.442.739 | (92.622.685) |
| Merchandise | 205.995.883 | 17 <u>4</u> 3 | 479.172.624 | - |
| Goods on consignment | 3.235,666.495 | | 10.393.193.231 | |
| Total | 356.851.023.969 | (1.186.256.661) | 198.256.433.216 | (92.622.685) |

Changes in allowances for devaluation of inventories are as follows:

| Current year | Previous year |
|---------------|-----------------------------|
| 92.622.685 | 92.622.685 |
| 1.093.633.976 | = |
| 1.186.256.661 | 92.622.685 |
| | 92.622.685 1.093.633.976 |

9. Prepaid expenses

9a. Short-term prepaid expenses

| Ending balance | Beginning balance |
|----------------|---|
| 1.229.980.044 | 709.816.376 |
| - | 320.690.226 |
| 535.661.824 | 701.302.855 |
| 407.159.007 | 127.750.661 |
| 1.340.033.672 | 684.569.733 |
| 2.326.500.000 | 504.900.000 |
| 2.514.498.055 | 1.833.603.834 |
| 8.353.832.602 | 4.882.633.685 |
| | 535.661.824 407.159.007 1.340.033.672 2.326.500.000 2.514.498.055 |

9b. Long-term prepaid expenses

| | Ending balance | Beginning balance |
|---|-----------------------|-------------------|
| Rental for land at industrial park (i) | 46.541.895.881 | 48.426.610.465 |
| Expenses of office, plant renovation and repair | 3.952.387.578 | 2.892.605.860 |
| Expenses of tools | 2.558.490.921 | 2.783.798.908 |
| Other long-term prepaid expenses | 2.314.877.711 | 992.966.448 |
| Total | 55.367.652.091 | 55.095.981.681 |

In which, all rights to use the leased land at Vinh Loc Industrial Park and Nhon Trach Industrial Park have been mortgaged to secure the Group's loan from Vietcombank – Ho Chi Minh City Branch (see Note No. V.23a and No. V23.b).

Address: No. 47 Street No. 17, Quarter 3, Hiep Binh Phuoc Ward, Thu Duc City, Ho Chi Minh City CONSOLIDATED FINANCIAL STATEMENTS

For the fiscal year ended 31 December 2024

Notes to the Consolidated Financial Statements (cont.)

10. Tangible fixed assets

| ivi img.v.c. | Buildings and structures | Machinery and equipment | Vehicles | Office equipment | Other tangible fixed assets | Total |
|---|--------------------------|-------------------------|----------------|---|-----------------------------|-----------------|
| Historical costs | | | | 60-00-100-00-00-00-00-00-00-00-00-00-00-0 | | |
| Beginning balance | 481.879.098.072 | 431.859.625.529 | 31.033.524.229 | 11.532.756.081 | 5.125.940.383 | 961.430.944.294 |
| Acquisition during the year | - | 7.089.068.500 | 465.615.593 | 380.087.355 | 434.899.114 | 8.369.670.562 |
| Completed constructions | - | 13.583.662.358 | 772.442.074 | 3128 | | 14.356.104.432 |
| Transfer to tools | - | 15.565.002.556 | 772.442.074 | | (338.807.914) | (338.807.914) |
| Ending balance | 481.879.098.072 | 452.532.356.387 | 32.271.581.896 | 11.912.843.436 | 5.222.031.583 | 983.817.911.374 |
| In which: Assets fully depreciated but still in use Assets waiting for liquidation | 38.820.659.016 | 204.593.173.577 | 14.248.761.694 | 10.036.937.767 | 4.466.120.853 | 272.165.652.907 |
| D | | | | | | |
| Depreciation Beginning balance | 133.358.005.527 | 285.090.524.553 | 21.821.966.982 | 10.466.171.969 | 4.203.999.877 | 454.940.668.908 |
| Depreciation during | 133.338.003.347 | 283.090.324.333 | 21.021.900.902 | 10.400.171.909 | 4.203.999.877 | 434.940.008.908 |
| the year | 16.555.029.386 | 26.676.459.535 | 2.985.725.332 | 317.622.468 | 527.201.537 | 47.062.038.258 |
| Transfer to tools | | | <u> </u> | | (4.553.870) | (4.553.870) |
| Ending balance | 149.913.034.913 | 311.766.984.088 | 24.807.692.314 | 10.783.794.437 | 4.726.647.544 | 501.998.153.296 |
| Carrying value | | | | | | |
| Beginning balance | 348.521.092.545 | 146,769,100,976 | 9.211.557.247 | 1.066.584.112 | 921.940.506 | 506,490,275,386 |
| Ending balance | 331.966.063.159 | 140.765.372.299 | 7.463.889.582 | 1.129.048.999 | 495.384.039 | 481.819.758.078 |
| In which: Assets temporarily | | | | | | |
| not in use | 12 | 141 | = | 会事を | - | • |
| Assets waiting for liquidation | | - | £ | • | * | |

Some tangible fixed assets, of which the carrying values are VND 310.055.878.840, have been mortgaged to secure the Group's loans from VietinBank – Ho Chi Minh City Branch, Vietcombank - Ho Chi Minh City, Agribank – Trang Bom District Branch, Northern Dong Nai and Financing for Healthier Lives, DAC (see Notes No. V.23a and V.23b).

11. Financial leased assets

| | Machinery and equipment | Vehicles | Total |
|------------------------------|---|-------------|-----------------|
| Historical costs | 3-33-33-33-33-33-33-33-33-33-33-33-33-3 | | |
| Beginning balance | 157.279.913.367 | 447.760.999 | 157.727.674.366 |
| Ending balance | 157.279.913.367 | 447.760.999 | 157.727.674.366 |
| Depreciation | | | |
| Beginning balance | 74.334.468.092 | 447.760.999 | 74.782.229.091 |
| Depreciation during the year | 15.727.991.301 | - | 15.727.991.301 |
| Ending balance | 90.062.459.393 | 447.760.999 | 90.510.220.392 |
| Carrying value | | | |
| Beginning balance | 82.945.445.275 | | 82.945.445.275 |
| Ending balance | 67.217.453.974 | | 67.217.453.974 |

Address: No. 47 Street No. 17, Quarter 3, Hiep Binh Phuoc Ward, Thu Duc City, Ho Chi Minh City CONSOLIDATED FINANCIAL STATEMENTS

For the fiscal year ended 31 December 2024

Notes to the Consolidated Financial Statements (cont.)

12. Intangible fixed assets

| | Land use right | Computer software | Other fixed assets | Total |
|---|----------------|-------------------|--------------------|----------------|
| Initial costs | | | | |
| Beginning balance Acquisition during the | 11.295.158.727 | 57.768.326.249 | 3.001.622.347 | 72.065.107.323 |
| year | - | 1.982.660.000 | - | 1.982.660.000 |
| Ending balance | 11.295.158.727 | 59.750.986.249 | 3.001.622.347 | 74.047.767.323 |
| In which: Assets fully amortized but still in use | 4.457.763.013 | 31.146.792.519 | 328.000.000 | 35.932.555.532 |
| Amortization Beginning balance | 8.146.280.780 | 40.586.517.125 | 1.087.347.836 | 49.820.145.741 |
| Amortization during the | | | | |
| year | 136.747.908 | 5.054.035.635 | 213.476.116 | 5.404.259.659 |
| Ending balance | 8.283.028.688 | 45.640.552.760 | 1.300.823.952 | 55.224.405.400 |
| Carrying value Beginning balance | | | | |
| Ending balance | 3.148.877.947 | 17.181.809.124 | 1.914.274.511 | 22.244.961.582 |
| In which: Assets temporarily not in use | 3.012.130.039 | 14.110.433.489 | 1.700.798.395 | 18.823.361.923 |
| Assets waiting for liquidation | - | | : | |

13. Investment property

| Investment property | |
|--|------------------|
| | Apartment |
| Historical costs | |
| Beginning balance | 160.987.397.600 |
| Liquidation and disposal | (18.000.000.000) |
| Ending balance | 142.987.397.600 |
| In which: | |
| Assets fully depreciated but still leasing | .A. |
| Depreciation | |
| Beginning balance | 1.122.017.589 |
| Depreciation during the year | 4.456.796.398 |
| Liquidation and disposal | (426.666.667) |
| Ending balance | 5.152.147.320 |
| Carrying value | |
| Beginning balance | 159.865.380.011 |
| Ending balance | 137.835.250.280 |

According to Vietnamese Accounting Standard No. 05 "Investment property", it is required to present fair value of investment property as of the balance sheet date. However, the Group has not had conditions to determine fair value of investment property.



Address: No. 47 Street No. 17, Quarter 3, Hiep Binh Phuoc Ward, Thu Duc City, Ho Chi Minh City CONSOLIDATED FINANCIAL STATEMENTS

For the fiscal year ended 31 December 2024

Notes to the Consolidated Financial Statements (cont.)

List of investment properties as at the balance sheet date is as follows:

| ON THE RESIDENCE TO A CONTROL OF THE PROPERTY | | |
|---|---------------|-----------------|
| Apartment No. SGR.SH1-01.01 40.987.397.600 | 1.463.835.630 | 39.523.561.970 |
| Apartment No. SGR.SH1-01.04 40.000.000.000 | 1.428.571.424 | 38.571.428.576 |
| Apartment No. SGR.SH1-01.05 5.000.000.000 | 178.571.430 | 4.821.428.570 |
| Apartment No. SGR.SH1-01.08 5.000.000.000 | 178.571.430 | 4.821.428.570 |
| Apartment No. SGR.SH1-01.09 12.000.000.000 | 428.571.435 | 11.571.428.565 |
| Apartment No. SGR.SH1-01.10 19.000.000.000 | 678.571.426 | 18.321.428.574 |
| Apartment No. WT1-02.SH01 21.000.000.000 | 795.454.545 | 20.204.545.455 |
| Total 142.987.397.600 | 5.152.147.320 | 137.835.250.280 |

14. Construction-in-progress

| | Beginning balance | Increase during the year | Inclusion into fixed assets during the year | Transfer to prepaid expenses | Ending balance |
|------------------------------|----------------------|--------------------------|---|------------------------------------|----------------|
| Acquisition of fixed assets | 5.810.721.834 | 23.374.037.520 | (14.356.104.432) | (75.391.560) | 14.753.263.362 |
| Construction-in-progress | 1.254.682.127 | 4.798.500.000 | | | 6.053.182.127 |
| Large repair of fixed assets | 2.311.882.400 | 148.000.000 | | (2.459.882.400) | - |
| Total | 9.377.286.361 | 28.320.537.520 | (14.356.104.432) | (2.535.273.960) | 20.806.445.489 |

Machinery and equipment awaiting for acceptance with the carrying values of VND 2.890.323.500 have been mortgaged to secure the Group's loan from Agribank - Trang Bom District Branch, Northern Dong Nai (see Note No. V.23b).

15. Deferred income tax assets

15a. Recognized deferred income tax assets

Deferred income tax assets are related to temporarily deductible differences:

| Beginning balance | operation results during the year | Ending balance |
|----------------------|---|--|
| 1.223.039.950 | (4.042.050) | 1.218.997.900 |
| 169.247.033 | 438.983.553 | 608.230.586 |
| | | |
| 909.000.000 | 14 | 909.000.000 |
| | | |
| 440.149.396 | (1.247.667.175) | (807.517.779) |
| | | |
| | | |
| 1.052.980.000 | = | 1.052.980.000 |
| 1.975.067.523 | 29.537.732.335 | 31.512.799.858 |
| 5.769.483.902 | 28.725.006.663 | 34.494.490.565 |
| | balance 1.223.039.950 169.247.033 909.000.000 440.149.396 1.052.980.000 1.975.067.523 | Beginning balance operation results during the year 1.223.039.950 (4.042.050) 169.247.033 438.983.553 909.000.000 - 440.149.396 (1.247.667.175) 1.052.980.000 - 1.975.067.523 29.537.732.335 |

The corporate income tax rate used for determining deferred income tax assets is 20%.

15b. Unrecognized deferred income tax assets

The Group has not recognized deferred income tax assets for the following items:

| | Ending balance | Beginning balance |
|---|-----------------|-------------------|
| Temporarily deductible differences | 7.899.973.553 | 6.632.007.339 |
| Non-deductible loan interest expenses (i) | 101.334.742.253 | 85.614.581.391 |
| Taxable losses (ii) | 166.118.086.665 | 175.913.703.132 |
| Total | 275.352.802.471 | 268.160.291.862 |
| Total | 275.352.802.471 | 268.160.291. |



Address: No. 47 Street No. 17, Quarter 3, Hiep Binh Phuoc Ward, Thu Duc City, Ho Chi Minh City CONSOLIDATED FINANCIAL STATEMENTS

For the fiscal year ended 31 December 2024

Notes to the Consolidated Financial Statements (cont.)

- According to the Government's Decree No. 132/2020/NĐ-CP dated 05 November 2020 and the Decree No. 20/2025/NĐ-CP dated 10 February 2025 amending and supplementing a number of articles of the Decree No. 132/2020/NĐ-CP dated 05 November 2020 of the Government specifying tax management for enterprises with affiliated transactions, the non-deductible loan interest is carried forward to the next tax period for the determination of total deductible loan interest if the actually incurred loan interest in the next tax period is lower than the amount of prescribed deductible loan interest. The loan interest may be carried forward for a maximum consecutive period of 5 years, counting from the year following the year of incurring non-deductible loan interest. Deferred income tax assets are not recognized since there is little possibility on use of such loan interest expenses.
- (ii) Details of unrecognized taxable losses are as follows:

| | Current year | Previous year |
|-------|-----------------|-----------------|
| 2019 | | 7.556.623.591 |
| 2020 | 47.286.051.424 | 58.222.952.085 |
| 2021 | 84.303.331.664 | 84.303.331.664 |
| 2022 | 1.682.124.899 | 9.400.296.854 |
| 2023 | 3.092.561.998 | 16,430,498,938 |
| 2024 | 29.739.408.276 | - |
| Total | 166.103.478.261 | 175.913.703.132 |

According to the current Law on Corporate Income Tax, the loss of any tax year is brought forward to offset against the profit of the following years for the maximum period of 5 years from year after the loss suffering year and the temporary differences can be deducted without any limit on time. Deferred income tax assets are not recognized for these accounts since there is little possibility on the availability of taxable income in the future against which these accounts can be used.

16. Goodwill

| | Saigon Leather Joint Stock Company | Saigon 3 Jean Company Limited | Thanh Cong Securities Joint Stock Company | Bach Tuyet Cotton Corporation | Thanh Cong Asset Management Company Limited (TCAM) | Total |
|--|--|-------------------------------------|--|-------------------------------|---|-----------------|
| Initial costs | | | | | | |
| Beginning balance | 14.283.282.551 | 20.007.418.172 | 28.936.020.319 | 33.802.737.463 | 68.789.068.614 | 165.818.527.119 |
| Ending balance | 14.283.282.551 | 20.007.418.172 | 28.936.020.319 | 33.802.737.463 | 68.789.068.614 | 165.818.527.119 |
| Amount allocated | | | | | | |
| Beginning balance Allocation during | 14.283.282.551 | 20.007.418.172 | 15.910.178.159 | 10.563.355.456 | 7.840.069.190 | 68.604.303.528 |
| the year | · | - | 2.605.168.440 | 3.380.273.746 | 6.878.906.861 | 12.864.349.047 |
| Ending balance | 14.283.282.551 | 20.007.418.172 | 18.515.346.599 | 13.943.629.202 | 14.718.976.051 | 81,468.652.575 |
| Carrying value | | | | | | |
| Beginning balance | - | | 13.025.842.160 | 23.239.382.007 | 60.948.999.424 | 97.214.223.591 |
| Ending balance | - | - | 10.420.673.720 | 19.859.108.261 | 54.070.092.563 | 84.349.874.544 |

17. Trade payables

| | Ending balance | Beginning balance |
|--|-----------------|-------------------|
| E.8 Denim House, LLC. | 12.185.783.687 | 13.355.672.847 |
| Nantong Dongbang Textiles Co., Ltd. | 12.950.374.111 | 1.744.624.385 |
| Nova Homes Trading Joint Stock Company (VAT payable in relation to acquisition of investment | | |
| properties) | | 11.385.217.107 |
| Other suppliers | 140.454.243.532 | 84.655.290.040 |
| Total | 165.590.401.330 | 111.140.804.379 |
| | | |



Address: No. 47 Street No. 17, Quarter 3, Hiep Binh Phuoc Ward, Thu Duc City, Ho Chi Minh City

CONSOLIDATED FINANCIAL STATEMENTS

For the fiscal year ended 31 December 2024

Notes to the Consolidated Financial Statements (cont.)

In which, the trade payables for acquisition of fixed assets are VND 7.622.045.790 (beginning balance: VND 5.841.881.820).

The Group has no overdue debts.

18. Short-term advances from customers

| | Ending balance | Beginning balance |
|------------------------------|----------------|-------------------|
| Tan Phu Land Company Limited | 9.000.000.000 | 9.000.000.000 |
| Other customers | 855.844.489 | 675.892.540 |
| Total | 9.855.844.489 | 9.675.892.540 |

19. Taxes and other obligations to the State Budget

| | Beginning balance | | Increase during the year | | Ending balance | |
|----------------------|-------------------|-------------|--------------------------|------------------|----------------|-------------|
| | Payables | Receivables | Amount payable | Amount paid | Payables | Receivables |
| VAT on local sales | 456.654.643 | | 6.292.800.993 | (5.241.912.689) | 1.507.542.946 | = |
| VAT on imports | 390.516 | - | 982.829.637 | (982.829.637) | 390.516 | |
| Export-import duties | 418.410 | - | 105.879.699 | (105.879.699) | 418.410 | -12 |
| Corporate income tax | 38.173.777.745 | 10.901.585 | 25.842.941.079 | (39.675.621.945) | 24.341.096.879 | 10.901.585 |
| Personal income tax | 1.373.834.910 | 89.731.093 | 25.550.255.979 | (25.025.961.113) | 2.032.518.218 | 224.119.534 |
| Land rental | 7₩ | 310.428.701 | 9.398.339.404 | (9.087.910.703) | * | |
| Other taxes | 168.184.965 | 2.338.516 | 3.495.799.152 | (3.131.570.729) | 530.510.333 | 435.461 |
| Total | 40.173.261.189 | 413.399.895 | 71.668.845.943 | (83.251.686.515) | 28.412.477.302 | 235.456.580 |

Value added tax (VAT)

The Group has paid VAT in accordance with the deduction method. The tax rates applied are as follows:

| - | Exports | : 0% |
|---|--|-------|
| • | Medical cotton, bandage, gauze and masks | : 5% |
| - | Cotton pads, cotton swabs, other goods for local sales | : 10% |
| | Services | : 10% |

From 01 January 2024 to 31 December 2024, the Company applied the VAT rate of 8% to goods and services as specified in the Government's Decrees No. 94/2023/NĐ-CP dated 28 December 2023 and No. 72/2024/NĐ-CP dated 30 June 2024 guiding the Resolutions No. 110/2023/QH15 dated 29 November 2023 and No. 142/2024/QH15 dated 29 June 2024 of the National Assembly.

Corporate income tax

The Group has to pay corporate income tax on taxable income at the rate of 20%.

Corporate income tax payable of each Group company during the year is as follows:

| | Current year | Previous year |
|---|----------------|----------------|
| Saigon 3 Group Investment Development Joint Stock | k | |
| Company | 1.460.294.031 | - |
| Saigon 3 Garment Joint Stock Company | 6.230.995.972 | 18.826.709.411 |
| Saigon 3 Capital Investment Company Limited | 5.866.033.488 | 8.825.843.073 |
| Thanh Cong Securities Joint Stock Company | 8.047.784.185 | 9.033.625.873 |
| Bach Tuyet Cotton Corporation | 2.553.286.181 | 4.041.366.620 |
| Bach Tuyet Kotton Company Limited | 1.684.547.222 | 553.097.361 |
| Total | 25.842.941.079 | 41.280.642.338 |
| | | |





H V

Address: No. 47 Street No. 17, Quarter 3, Hiep Binh Phuoc Ward, Thu Duc City, Ho Chi Minh City CONSOLIDATED FINANCIAL STATEMENTS

For the fiscal year ended 31 December 2024

Notes to the Consolidated Financial Statements (cont.)

Land rental

The Group has to pay rental for the land lots being used at the leasing rates as follows:

| | Location | (VND/year) |
|---|--|---------------|
| • | No. 54B Ngo Chi Quoc Street, Binh Chieu Ward, Thu Duc City, Ho Chi Minh City | 549.813.014 |
| • | No. 47 Street No. 17, Hiep Binh Phuoc Ward, Thu Duc City, Ho Chi Minh City | 1.160.784.768 |
| • | No. 19 Dan Chu Street, Binh Tho Ward, Thu Duc City, Ho Chi Minh City | 387.508.608 |
| • | No. 284/1 Le Van Sy Street, Ward 14, District 3, Ho Chi Minh City | 843.309.598 |
| • | No. 66 Tran Binh Trong Street, Ward 1, Go Vap District, Ho Chi Minh City | 146.522.189 |
| • | No. 69 Tran Binh Trong Street, Ward 1, Go Vap District, Ho Chi Minh City | 1.313.404.186 |
| • | No. 71/1 Quang Trung Street, Ward 12, Go Vap District, Ho Chi Minh City | 537.202.017 |
| • | No. 100 Le Loi Street, Ward 4, Go Vap District, Ho Chi Minh City | 461.560.320 |
| | | |

Other taxes

The Group has declared and paid these taxes in line with the prevailing regulations.

20. Payables to employees

This item reflects salary and bonus to be paid.

21. Accrued expenses

21a. Short-term accrued expenses

| | Ending balance | Beginning balance |
|--|----------------|-------------------|
| Ms. Duong Thi Thao (a related party) - loan interest | 2 | 81 1000 1000 |
| payable | 3.024.452.051 | 16.049.972.600 |
| Loan interest expenses | 14.970.738.742 | 5.472.174.547 |
| Bond interest payable | - | 2.349.791.686 |
| Sales commissions | 2.561.641.727 | 601.715.492 |
| Other expenses | 10.635.456.495 | 5.933.317.720 |
| Total | 31.192.289.015 | 30.406.972.045 |
| 1 TO THE PROPERTY OF THE PROPE | | |

21b. Long-term accrued expenses

This item reflects loan interest payable to Ms. Duong Thi Thao (a related party).

22. Other payables

22a. Other short-term payables

| | Ending balance | Beginning balance |
|---|----------------|-------------------|
| Payables to related parties | 39.729.679.983 | 1.030.815.566 |
| Board Members - remuneration payable | 2.507.753.983 | 1.030.815.566 |
| Hung Phuc Investment Joint Stock Company - | | |
| dividends payable | 13.944.429.000 | - |
| Mr. Pham Xuan Hong – dividends payable | 3.977.727.000 | .= |
| Ms. Nguyen Ngoc Diep - dividends payable | 2.757.808.000 | 4 |
| Mr. Nguyen Quoc Viet - dividends payable | 15.269.529.000 | 38 |
| Ms. Pham Viet Lan Anh - dividends payable | 151.363.000 | 100 |
| Ms. Nguyen Ngoc Thuy Nhan - dividends payable | 528.310.000 | |
| Ms. Nguyen Ngoc Thuy Van - dividends payable | 592.760.000 | |
| Payables to other organizations and individuals | 51.282.745.194 | 13.170.863.895 |
| Venus HCMC Company Limited - loan interest | | |
| expenses | 6.638.606.100 |) = |
| | | |



Address: No. 47 Street No. 17, Quarter 3, Hiep Binh Phuoc Ward, Thu Duc City, Ho Chi Minh City CONSOLIDATED FINANCIAL STATEMENTS

For the fiscal year ended 31 December 2024

Notes to the Consolidated Financial Statements (cont.)

| | Ending balance | Beginning balance |
|--|-----------------------|-------------------|
| Trade Union's expenditure and insurance premiums | 642.282.006 | 932.173.545 |
| Dividends payable | 40.073.026.649 | 1.833.038.149 |
| Other short-term payables | 3.928.830.439 | 10.405.652.201 |
| Total | 91.012.425.177 | 14.201.679.461 |

22b. Other long-term payables

This item reflects the receipt of long-term deposits.

22c. Overdue debts

The Group has no other overdue payables.

23. Borrowings and financial leases

23a. Short-term borrowings and financial leases

| _ | Ending balance | Beginning balance |
|--|-----------------------|-------------------|
| Loan from Ms. Duong Thi Thao (a related party) | 1045 | 92.000.000.000 |
| Short-term loans from banks | 1.123.475.933.649 | 466.030.714.430 |
| Loan from VietinBank - Ho Chi Minh City Branch (1) | 174.294.800.216 | 135.118.659.258 |
| Loan from Vietcombank - Ho Chi Minh City Branch (ii) | 649.181.133.433 | 130.912.055.172 |
| Loan from Vietnam-Russia Joint Venture Bank (VRB) - | | |
| Ho Chi Minh City Branch (iii) | 300.000.000.000 | 200.000.000.000 |
| Short-term loans payable to other organizations | 66.170.000.000 | 132.479.120.965 |
| Loan from MB Securities Joint Stock Company | : * | 24.831.702.715 |
| Loan from Phu Hung Securities Corporation | (| 49.827.418.250 |
| Loan from Venus HCMC Company Limited (iv) | 66.170.000.000 | 57.820.000.000 |
| Short-term loan from individual | 30.000.000.000 | 30.000.000.000 |
| Loan from Ms. Doan Kim Dung | 30.000.000.000 | 30.000.000.000 |
| Short-term ordinary bonds (v) | 399.559.750.001 | 299.760.000.000 |
| Current portions of long-term loans (see Note No. | | |
| V.23b) | 61.000.000.000 | 61.448.000.000 |
| Current portions of financial leases (see Note No. | | |
| V.23b) | 17.506.616.166 | 16.938.060.718 |
| Total | 1.697.712.299.816 | 1.098.655.896.113 |

- The unsecured loan from VietinBank Ho Chi Minh City Branch is to serve the operations of Saigon 3 Garment Joint Stock Company at the interest rate applied to each specific period. The loan term is 6 months.
- (ii) This item includes the following loans:
 - The unsecured loan from Vietcombank Ho Chi Minh City Branch is to serve the operations of Saigon 3 Garment Joint Stock Company at the interest rate applied to each specific period. The loan term is 6 months.
 - The loan from Vietcombank Ho Chi Minh City Branch is to supplement the working capital of Bach Tuyet Cotton Corporation at the interest rate applied to each loan acknowledgment. The maximum loan term is 6 months. This loan is secured by mortgaging the right to use land lot B52-53-54/I, 2E Road, Vinh Loc Industrial Park, Vinh Loc A Commune, Binh Chanh District, Ho Chi Minh City (see Note No. V.9b) and some tangible fixed assets of the Group (see Note No. V.10).
 - The loan from Vietcombank Ho Chi Minh City Branch is to supplement the working capital of Thanh Cong Securities Joint Stock Company. The loan term is 3 months. This loan is secured by the Group's deposit contracts at this bank (see Note No. V.2b).



Address: No. 47 Street No. 17, Quarter 3, Hiep Binh Phuoc Ward, Thu Duc City, Ho Chi Minh City CONSOLIDATED FINANCIAL STATEMENTS

For the fiscal year ended 31 December 2024

Notes to the Consolidated Financial Statements (cont.)

- The loan from VRB Ho Chi Minh City Branch for Thanh Cong Securities Joint Stock Company is to pay for investment bonds. The loan term is 3 months for each disbursement and guaranteed by the Group's deposit contracts at this bank (see Note No. V.2b).
- The unsecured loan from Venus HCMC Company Limited is to pay for transferred properties at the interest rate ranging from 8%/year to 9,5%/year. The loan term is 1 year. The interest is paid at the end of the maturity period.
- (v) Details of bonds issued by the Group are as follows:

Bonds issued on 11 September 2023

• Resolution on bond issuance : Resolution No. 21/2023/NQ-HĐQT dated 07 September 2023

Bond code : TCIH2324001
Issuance date : 11 September 2023

• Original term : 1 year

Bond interest payment term : Bond interest is paid for each interest calculation period of

every 3 months, starting from the issuance date to the maturity date and will be paid later periodically on the interest payment

date.

Quantity of bonds to be issued : 3.000 bonds

Face value : VND 100.000.000

• Total bond issuance value (by

measures

face value) : VND 300.000.000.000

• Interest rate : The principal of the bonds will bear a fixed interest rate of

11%/year.

• Collateral : 50.000.000 shares of Thanh Cong Securities Joint Stock

Company with stock code TCI.

The quantity and value of collateral may increase/decrease depending on the agreement of the relevant parties shown in

the Bond Documents and/or the actual incurrence.

• Legal status of collateral : 31.000.000 TCI shares have been deposited in the Guarantor's

securities account opened at Ho Chi Minh City Securities Corporation (HSC). The Guarantor will deposit the remaining

quantity of shares no later than 30 September 2023.

TCSC additionally deposited the remaining quantity of shares on 27 September 2023. 50.000.000 TCI shares have been deposited in the Guarantor's securities account opened at Ho

Chi Minh City Securities Corporation (HSC).

Guarantee obligations : These collaterals will be used to secure the obligations of the

bonds issued according to the issuance plan

• Registration for security: The registration of security measures for collaterals is carried

out in accordance with the provisions of law on registration of security measures and agreements stated in relevant bond documents. The Guarantor will carry out procedures to register for security measures in advance with 31.000.000 TCI shares, and the remaining will be registered no later than 30 September

2023.



Address: No. 47 Street No. 17, Quarter 3, Hiep Binh Phuoc Ward, Thu Duc City, Ho Chi Minh City CONSOLIDATED FINANCIAL STATEMENTS

For the fiscal year ended 31 December 2024

Notes to the Consolidated Financial Statements (cont.)

TCSC has fully registered for security measures with 50,000,000 TCI shares.

 Payment priorities to: bondholders upon disposals of collateral for making payments at ownership rate

- Firstly, fulfilling payment obligations for all bond principals
- Secondly, fulfilling payment obligations for unpaid bond interest
- Thirdly, fulfilling payment obligations for all incurred and unpaid fines for bonds
- Fourthly, fulfilling all other secured obligations but unpaid at that time.

TCSC/Guarantor may withdraw, supplement or replace these collaterals and/or other collaterals in accordance with the terms and conditions of bonds specifically specified in the relevant bond documents.

• Purpose of capital use

: To restructure debts of TCSC

TCSC uses all fund raised from bond issuance to repay loans, specifically:

- VRB Ho Chi Minh City Branch: VND 200.000.000.000
- BIDV: VND 100.000.000.000
- Redemption of bonds

: TCSC has no plans to redeem the bonds before maturity. TCSC may be forced to redeem bonds before maturity according to the provisions of other terms and conditions of the bonds specified in the relevant bond documents.

On 11 September 2024, the Group fully paid the due bonds with TCIH2324001 code.

Bonds issued on 04 October 2024

• Resolution on bond issuance : Resolution No. 30/2024/NQ-HĐQT dated 30 September 2024

Bond code : TCIH2425001
 Quantity of bonds to be : 4.000 bonds

issued

• Face value : VND 100.000.000

Total bond issuance value : VND 400.000.000.000

Issuance date : 04 October 2024

Type of bonds
 Non-convertible, non-warrant, secured bonds

Original term : 1 year since issuance date

• Issuance method : The issuance is performed through agent

Issuance subjects : Professional securities investors as prescribed

• Bond form : Book-entry

Issuance tranche : 01

• Issuance price : 100%/face value

Address: No. 47 Street No. 17, Quarter 3, Hiep Binh Phuoc Ward, Thu Duc City, Ho Chi Minh City CONSOLIDATED FINANCIAL STATEMENTS

For the fiscal year ended 31 December 2024

Notes to the Consolidated Financial Statements (cont.)

Interest rate

: 10,5%/year

Each bond shall earn interest from and inclusive of the date when the Issuer receives the payments for bond from the Bondholder up to but not including the maturity date or the date on which the bond is prematurely redeemed (whether redemption is voluntarily or compulsorily) in accordance with the bond relevant regulations/agreements.

· Bond interest payment term

: Every 3 months

The first interest period is counted from and inclusive of the date when the Issuer receives the payments for bond from the Bondholder up to but not including the first interest payment date of the first interest period.

Each subsequent interest period is counted from and inclusive of the interest payment date of the preceding interest period up to but not including the interest payment date of the subsequent interest period.

· Interest payment date

: Last day of each interest period

· Location of issuance

: Domestic market

Type of collateral

: Shares of Thanh Cong Securities Joint Stock Company (securities code: TCI), shares of Bach Tuyet Cotton Corporation (securities code: BBT) and shares of Ho Chi Minh City Medical Import Export Joint Stock Company (securities code: YTC)

Initial quantity of shares : - used as collateral

- 63.351.059 shares of Thanh Cong Securities Joint Stock Company, in which: 35.686.841 shares are freely transferable and 27.664.218 shares are restricted from transfer for a limited period.
- 1.914.800 shares of Bach Tuyet Cotton Corporation, which are freely transferable.
- 2.366.977 shares of Ho Chi Minh City Medical Import Export Joint Stock Company, which are freely transferable.

Details of the quantity of TCI, BBT and YTC shares used as initial collateral are implemented according to actual incurrence and related agreements.

Legal status of collateral

: 63.351.059 TCI shares, 1.914.800 BBT shares and 2.366.977 YTC shares have been deposited in the Guarantor's securities account opened at Ho Chi Minh City Securities Corporation.

• Registration for security measures

security: The registration of security measures for collateral is carried out in accordance with the provisions of law on registration of security measures and agreements stated in relevant bond documents.

The Guarantor shall coordinate with the Collateral Management Agent to register for security measures for 35.686.841 TCI shares, 1.914.800 BBT shares and 2.366.977 YTC shares before or on the issuance date. The remaining 27.664.218 TCI shares will be registered for security measures within 10 (Ten) working days from the date VSDC removes the transfer restriction.

· Revaluation timeline

: As specified in the relevant bond conditions and documents.



Address: No. 47 Street No. 17, Quarter 3, Hiep Binh Phuoc Ward, Thu Duc City, Ho Chi Minh City CONSOLIDATED FINANCIAL STATEMENTS

For the fiscal year ended 31 December 2024

Notes to the Consolidated Financial Statements (cont.)

- Guarantee obligations
- : This collateral will be used to secure the obligations relevant to the bonds issued under the issuance plan.
- Payment priorities bondholders upon disposals of collateral for making payments at ownership rate
- to: First priority is to fulfill payment obligations for all bond principals
 - Second priority is to fulfill payment obligations for unpaid bond interest
 - Third priority is to fulfill payment obligations for all incurred and unpaid fines for bonds
 - Fourth priority is to fulfill all other secured obligations but unpaid at that time.


During the term of the bond, TCSC/Guarantor may withdraw, supplement or replace these collaterals and/or other collateral in accordance with the terms and conditions of bonds specifically specified in the relevant bond documents.

- Cash flow for payment
- : TCSC uses proceeds from direct business operations, retained depreciation/amortization, profit received subsidiaries (if any) and other legal income sources to pay the bond principal and interest.
- date
- Bond payment on maturity: Unless the bonds are prematurely redeemed in accordance with the terms and conditions of the bonds, the principal of the bonds will be paid once on the maturity date.
- Purpose of fund use
- : To restructure debts of the TCSC

TCSC uses all fund raised from bond issuance to repay loans, specifically:

- VRB Ho Chi Minh City Branch: VND 200,000.000.000;
- Ho Chi Minh City Branch: VND Vietcombank 115.000.000.000;
- VietinBank Ho Chi Minh City Branch: 85.000.000.000.
- Redemption of bonds
- : TCSC has no plans to redeem the bonds before maturity. TCSC may be forced to redeem bonds before maturity according to the provisions of other terms and conditions of the bonds specified in the relevant bond documents.

The Group is solvent over short-term loans.



Address: No. 47 Street No. 17, Quarter 3, Hiep Binh Phuoc Ward, Thu Duc City, Ho Chi Minh City CONSOLIDATED FINANCIAL STATEMENTS

For the fiscal year ended 31 December 2024

Notes to the Consolidated Financial Statements (cont.)

Details of increases/(decreases) of short-term loans are as follows:

| , | | | | | Revaluation of balances in | Allocation of bond issuance | | |
|---------------------------|-------------------|-------------------|-----------------|------------------|-------------------------------|-----------------------------|--|-------------------|
| | Beginning | Increase during | Transfer from | Transfer to | foreign | costs | Charles of the Commercial Commerc | P 1 1 1 |
| | balance | the year | long-term loans | long-term loans | currency | | Amount repaid | Ending balance |
| Current year | | | | | | | | |
| Short-term loans from | | | | | | | | |
| banks | 466.030.714.430 | 2.884.386.416.778 | - | - | 3.130.741.103 | | (2.230.071.938.662) | 1.123.475.933.649 |
| Short-term loans from | | | | | | | | |
| other organizations | 132.479.120.965 | 32.080.000.000 | 75 | - | = | - | (98.389.120.965) | 66.170.000.000 |
| Short-term loans from | | | | | | | | |
| individuals | 30.000.000.000 | 90.000.000.000 | | - | - | - | (90.000.000.000) | 30.000.000.000 |
| Short-term ordinary bonds | 299.760.000.000 | 400.000.000.000 | | 170 | - | (200.249.999) | (300.000.000.000) | 399.559.750.001 |
| Current portions of long- | | | | | | | | |
| term loans | 153.448.000.000 | Wr | 61.000.000.000 | (87.000.000.000) | | 1142 | (66.448.000.000) | 61.000.000.000 |
| Current portions of | | | | | | | | |
| financial lease | 16.938.060.718 | - | 17.506.616.166 | | | | (16.938.060.718) | 17.506.616.166 |
| Total | 1.098.655.896.113 | 3.406.466.416.778 | 78.506.616.166 | (87.000.000.000) | 3.130.741.103 | (200.249.999) | (2.801.847.120.345) | 1.697.712.299.816 |
| | | | | | | | | |
| Previous year | | | | | | | | |
| Short-term loans from | | | | | | | | |
| banks | 222.970.357.851 | 2.036.665.108.375 | - | - | (201.495.184) | - | (1.793.403.256.612) | 466.030.714.430 |
| Short-term loans from | | | | | | | | |
| other organizations | • | 147.355.478.331 | - | - | P | 15 | (14.876.357.366) | 132.479.120.965 |
| Short-term loans from | | | | | | | | |
| individuals | - | 47.014.628.178 | - | - | | - | (17.014.628.178) | 30.000.000.000 |
| Short-term ordinary bonds | 334.902.333.336 | 300.086.666.664 | 4 | - | <u>=</u> | (240.000.000) | (335.229.000.000) | 299.760.000.000 |
| Current portions of long- | | | | | | | | |
| term loans | 55.880.000.000 | - | 153.448.000.000 | - | | - | (55.880.000.000) | 153.448.000.000 |
| Current portions of | | | | | | | | |
| financial lease | 19.265.187.095 | E. | 16.938.060.718 | | | 17 | (19.265.187.095) | 16.938.060.718 |
| Total | 633.017.878.282 | 2.531.121.881.548 | 170.386.060.718 | - | (201.495.184) | (240.000.000) | (2.235.668.429.251) | 1.098.655.896.113 |

Address: No. 47 Street No. 17, Quarter 3, Hiep Binh Phuoc Ward, Thu Duc City, Ho Chi Minh City CONSOLIDATED FINANCIAL STATEMENTS
For the fiscal year ended 31 December 2024

23b. Long-term borrowings and financial leases

| Ending balance | Beginning balance |
|-----------------|---|
| 87.000.000.000 | 15.000.000.000 |
| 62.855.460.000 | 73.275.000.000 |
| 69.000.000.000 | 111.000.000.000 |
| 371.187.808 | 17.086.453.487 |
| 16.000.000.000 | |
| 235.226.647.808 | 216.361.453.487 |
| | 62.855.460.000 69.000.000.000 371.187.808 16.000.000.000 |

- The loan from Ms. Duong Thi Thao (a related party) is to make financial investment at the interest rate ranging from 10,5%/year to 14%/year. The loan term is 24 months. The loan amount and interest shall be repaid at the end of the loan contract.
- The loan from Financing for Healthier Lives, DAC of Bach Tuyet Cotton Corporation related to medical products and services according to the business plan approved by the Board of Management, at the annual interest rate of 6-month LIBOR in USD plus 5,8%/year. The loan term is 5 years. The loan is repaid according to a specific repayment schedule; the first repayment was on 15 September 2023. This loan is secured by all rights, ownership and interests incurred to the Company with regard to the following assets regardless they currently are or will be under the ownership of the Group with the pre-tax purchase value recorded in the Contract and actual payment value in VND equivalent to USD 2.500.000,00 translated according to daily exchange rate ruling at disbursement date:
 - All newly purchased assets and the rights, ownership, and benefit incurred to the newly purchased assets;
 - All rights, ownership and benefit incurred under the Asset Purchase Contract;
 - Prepayment:
 - All annually additional assets and all rights, ownership, and benefit incurred to these assets;
 - All rights, interests, compensation and other payments received or payable on behalf of, or in
 association with, or in connection with, and all assets of every nature and description given in
 exchange, in replacement of or replace of any of the above rights and properties.

As of the balance sheet date, this loan was secured by the mortgage of some machinery and equipment at Factory B52-B54/I, 2E Road, Vinh Loc Industrial Park, Vinh Loc A Commune, Binh Chanh District, Ho Chi Minh City, which is owned by Bach Tuyet Cotton Corporation (see Note No. V.10).

- The loan is to make the payment of investment expenses for the Sewing plant project and completion of garments of Saigon 3 Jean Company Limited at the interest rate specified for each loan acknowledgment. The loan term is 8 years, starting from the first disbursement date. The grace period is 12 months. This loan is repaid on a quarterly basis and the first repayment was made on 25 September 2020. This loan is secured by mortgaging land use right, assets attached to land in Nhon Trach Industrial Park, machinery and equipment of Saigon 3 Jean Company Limited (see Notes No. V.9b and V.10).
- (iv) The financial lease from Vietcombank Financial Leasing Co., Ltd. Ho Chi Minh City Branch according to the following contracts:
 - The leasing contract No. 74.18.02/CTTC dated 17 July 2018 regarding the operating lease offered by Saigon 3 Garment Joint Stock Company to Viet Tien Dong A Garment Joint Stock Company (Saigon 3 Jean Company Limited now) under the project: sewing plant and completion of garments (Saigon 3 Washing Plant) with total assets value of EUR 788.000,00. Financial lease rate is 85% of total assets value under CIF-Ho Chi Minh. The rental as agreed in the Contract is EUR 669.800,00, in which the prepayment is EUR 118.200,00. The lease term is 84 months. The



CÔ H NI TOA

SAIGON 3 GROUP INVESTMENT DEVELOPMENT JOINT STOCK COMPANY

Address: No. 47 Street No. 17, Quarter 3, Hiep Binh Phuoc Ward, Thu Duc City, Ho Chi Minh City CONSOLIDATED FINANCIAL STATEMENTS

For the fiscal year ended 31 December 2024

Notes to the Consolidated Financial Statements (cont.)

- rental shall be paid on the 20th day of each month. The grace period of the principal is 6 months. Interest thereof was calculated from 12 November 2018. This financial lease is secured by deposit for financial lease at value of USD 27.877,94 (see Note No. V.6b).
- The leasing contract No. 74.18.03/CTTC dated 17 July 2018 regarding the operating lease offered by Saigon 3 Garment Joint Stock Company to Viet Tien Dong A Garment Joint Stock Company (Saigon 3 Jean Company Limited now) under the project: sewing plant and completion of garments (Saigon 3 Washing Plant) with total assets value of EUR 2.613.560,00. Financial lease rate is 85% of total assets value under CIF-Ho Chi Minh. The rental as agreed in the Contract is EUR 2.221.526,00, in which the prepayment is valued at EUR 392.034,00. The lease term is 84 months. The rental shall be paid on the 20th day of each month. The grace period of the principal is 6 months. Interest thereof was calculated from 07 December 2018. This financial lease is secured by deposit for financial lease at value of USD 92.462,78. According to the import entrustment contract No. 74.18.03-1/UTNK dated 17 July 2018, the total asset value is EUR 1.938.150,00. The deposit for financial lease equals to 3% of the total asset value, i.e. EUR 58.144,50 (see Note No. V.6b).
- The leasing contract No. 83.18.07/CTTC dated 17 July 2018 regarding the operating lease offered by Saigon 3 Garment Joint Stock Company to Viet Tien Dong A Garment Joint Stock Company (Saigon 3 Jean Company Limited now) under the project: sewing plant and completion of garments (Saigon 3 Washing Plant) with total asset value of EUR 2.080.700,00. Financial lease rate is 85% of total assets value under CIF-Ho Chi Minh. The rental as agreed in the Contract is EUR 1.768.595,00, in which the prepayment is EUR 312.105,00. The lease term is 84 months. The rental shall be paid on 20th day of each month. The grace period of the principal is 6 months. Interest thereof was calculated from 30 January 2019. This financial lease is secured by deposit for financial lease at value of EUR 62.421,00 (see Note No. V.6b).
- The leasing contract No. 83.18.08/CTTC dated 17 July 2018 regarding the operating lease offered by Saigon 3 Garment Joint Stock Company to Viet Tien Dong A Garment Joint Stock Company (Saigon 3 Jean Company Limited now) under the project: sewing plant and completion of garments (Saigon 3 Washing Plant) with total asset value of EUR 434.000,00. Financial lease rate is 85% of total assets value under CIF-Ho Chi Minh. The rental as agreed in the Contract is EUR 368.900,00, in which the prepayment is EUR 65.100,00. The lease term is 84 months. The rental shall be paid on 20th day of each month. The grace period of the principal is 6 months. Interest thereof was calculated from 10 December 2018. This financial lease is secured by deposit for financial lease at value of EUR 13.020,00 (see Note No. V.6b).
- The long-term loan from Agribank Trang Bom District Branch, Northern Dong Nai is to supplement the working capital at the interest rate of 6%/year, which is applied to the first 12 months, starting from the disbursement date. After this period, the normal interest rate will be applied according to the Bank's regulations. The loan term is 60 months. This loan is secured by mortgaging some tangible fixed assets, construction-in-progress (i.e. machinery and equipment) owned by the Group (see Notes No. V.10 and V.14).

The Group is solvent over long-term loans.

Repayment schedule of long-term loans and financial leases is as follows:

| | Ending balance | Beginning balance |
|-----------------------------|-----------------|-------------------|
| 1 year or less | 78.506.616.166 | 78.386.060.718 |
| More than 1 year to 5 years | 235.226.647.808 | 216.361.453.487 |
| Total | 313.733.263.974 | 294.747.514.205 |
| | | |

Address: No. 47 Street No. 17, Quarter 3, Hiep Binh Phuoc Ward, Thu Duc City, Ho Chi Minh City CONSOLIDATED FINANCIAL STATEMENTS

For the fiscal year ended 31 December 2024

Notes to the Consolidated Financial Statements (cont.)

Details of increases/(decreases) of long-term loans and financial leases are as follows:

| | Beginning balance | Increase during the year | Transfer to short-term loans | Transfer from short-term loans | Revaluation of balances in foreign currency | Amount repaid during the year | Ending balance |
|----------------------|-------------------|-----------------------------|------------------------------|--------------------------------|--|----------------------------------|-----------------|
| Current year | | | | | | | |
| Long-term loans from | | | | | | | |
| banks | 111.000.000.000 | 20.000.000.000 | (46.000.000.000) | (140) | - | · | 85.000.000.000 |
| Long-term loans from | | | | | | | |
| other organizations | 73.275.000.000 | - | - | - | 2.769.960.000 | (13.189.500.000) | 62.855.460.000 |
| Long-term loans from | | | 44.5.000.000.000 | | | /= 000 000 000 | 07 000 000 000 |
| related party | 15.000.000.000 | 5.000.000.000 | (15.000.000.000) | 87.000.000.000 | - | (5.000.000.000) | 87.000.000.000 |
| Long-term financial | 17 006 152 107 | | (17 50/ (1/ 1/6) | | 701 250 487 | | 271 197 909 |
| leases | 17.086.453.487 | | (17.506.616.166) | | 791.350.487 | (10 100 500 000) | 371.187.808 |
| Total _ | 216.361.453.487 | 25.000.000.000 | (78.506.616.166) | 87.000.000.000 | 3.561.310.487 | (18.189.500.000) | 235.226.647.808 |
| | | | | | | | |
| Previous year | | | | | | | |
| Long-term loans from | | | | | | | |
| banks | 149.000.000.000 | = | (38.000.000.000) | - | - | ~ | 111.000.000.000 |
| Long-term loans from | | | | | | | |
| other organizations | 106.920.000.000 | - | (23.448.000.000) | 3 | 2.633.400.000 | (12.830.400.000) | 73.275.000.000 |
| Long-term loans from | | | | | | | |
| related party | 125.000.000.000 | 15.000.000.000 | (92.000.000.000) | - | 2 | (33.000.000.000) | 15.000.000.000 |
| Long-term loans from | | | | | | | |
| individuals | 15.820.000.000 | - | | 140 | | (15.820.000.000) | ₩ |
| Financial leases | 42.514.408.157 | | (16.938.060.718) | | 961.380.623 | (9.451.274.575) | 17.086.453.487 |
| Total | 439.254.408.157 | 15.000.000.000 | (170.386.060.718) | | 3.594.780.623 | (71.101.674.575) | 216.361.453.487 |

Address: No. 47 Street No. 17, Quarter 3, Hiep Binh Phuoc Ward, Thu Duc City, Ho Chi Minh City CONSOLIDATED FINANCIAL STATEMENTS

For the fiscal year ended 31 December 2024

Notes to the Consolidated Financial Statements (cont.)

23c. Overdue borrowings and financial leases

The Group has no overdue loans and financial leases.

24. Bonus and welfare funds

This item reflects bonus and welfare funds to be paid to Saigon 3 Garment Joint Stock Company and Saigon Leather Joint Stock Company.

25. Deferred income tax liabilities

Deferred income tax liabilities are related to the reversal of provision for financial investments made for the Group companies. Details during the year are as follows:

| | Current year | Previous year |
|---|----------------|-----------------|
| Beginning balance | 70.888.910.578 | 73.068.652.932 |
| Inclusion into operation result during the year | 10.777.235.042 | (2.179.742.354) |
| Ending balance | 81.666.145.620 | 70.888.910.578 |

The corporate income tax rate used for determining deferred income tax liabilities is 20%.

26. Provisions for payables

Provisions for long-term payables are related to severance allowance. Details are as follows:

| | Current year | Previous year |
|----------------------------|---------------|---------------|
| Beginning balance | 6.239.565.200 | 6.280.865.700 |
| Increase due to extraction | 568.561.625 | 708.660.614 |
| Amount used | (588.771.875) | (749.961.114) |
| Ending balance | 6.219.354.950 | 6.239.565.200 |

27. Owner's equity

27a. Statement of changes in owner's equity

Information on the changes in owner's equity is presented in the attached Appendix.

27b. Details of owner's capital

| | Ending balance | Beginning balance |
|--|-----------------|-------------------|
| Mr. Nguyen Quoc Viet | 152.695.290.000 | 152.695.290.000 |
| Mr. Pham Xuan Hong | 39.777.270.000 | 39.777.270.000 |
| Hung Phuc Investment Joint Stock Company | 139.444.290.000 | 139.444.290.000 |
| Other shareholders | 422.730.150.000 | 422.730.150.000 |
| Total | 754.647.000.000 | 754.647.000.000 |

27c. Shares

| | Ending balance | Beginning balance |
|--|------------------|-------------------|
| Number of shares registered to be issued | 75.464.700 | 75.464.700 |
| Number of shares sold to the public | 75.464.700 | 75.464.700 |
| - Common shares | 75.464.700 | 75.464.700 |
| - Preferred shares | | |
| Number of shares repurchased | 8 5 5 | 190 |
| - Common shares | - | - |
| - Preferred shares | . 1 | - |
| Number of outstanding shares | 75.464.700 | 75.464.700 |
| - Common shares | 75.464.700 | 75.464.700 |
| - Preferred shares | 21 | 12 |

Face value per outstanding share: VND 10.000.



Address: No. 47 Street No. 17, Quarter 3, Hiep Binh Phuoc Ward, Thu Duc City, Ho Chi Minh City CONSOLIDATED FINANCIAL STATEMENTS

For the fiscal year ended 31 December 2024

Notes to the Consolidated Financial Statements (cont.)

27d. Profit distribution

During the year, the Group distributed the profit under the Resolution No. 01/2024/NQ-ĐHĐCĐ dated 20 June 2024 of 2024 Annual General Meeting of Shareholders as follows:

VND

- Dividends distributed to shareholders (i) : 75.464.700.000
- Bonuses for the Board of Management, the Supervisory Board : 1.490.438.417
- The Resolution No. 17/2024/NQ-HĐQT dated 16 December 2024 of the Board of Management approved the payment of the remaining dividends of 2022 and the dividends of 2023 in form of cash at the following payout rates:
 - The remaining dividends of 2022: 5%/face value (1 share receives VND 500);
 - The dividends of 2023: 5%/face value (1 share receives VND 500).

28. Off-Consolidated balance sheet items

28a. External leased assets

The total minimum lease payments in the future for leasing contracts are classified by terms as follows:

| | Ending balance | Beginning balance |
|-----------------------------|----------------|-------------------|
| 1 year or less | 6.345.360.119 | 6.550.360.119 |
| More than 1 year to 5 years | 11.805.659.655 | 15.698.591.161 |
| More than 5 years | 48.522.309.790 | 51.280.229.379 |
| Total | 66.673.329.563 | 73.529.180.659 |

The foregoing lease payments include:

- The total rental for 11.906,9 m² of land at No. 54B Ngo Chi Quoc Street, Binh Chieu Ward, Thu Duc City, Ho Chi Minh City at the leasing rate of VND 46.176/m²/year (previous year: VND 46.176/m²/year). The term of the signed lease contract is 50 years, starting from 22 September 2003.
- The total rental for 21.139 m² of land at No. 47 Street No. 17, Hiep Binh Phuoc Ward, Thu Duc City, Ho Chi Minh City at the leasing rate of VND 54.912/m²/year (previous year: VND 54.912/m²/year). The term of the signed lease contract is 46 years, starting from 09 January 2001.
- The total rental for 6.693 m² of land at No. 71/1 Quang Trung Street, Ward 14, Go Vap District, Ho Chi Minh City, including 6.532,14 m² and 160,86 m² at the leasing rates of VND 82.368/m²/year and VND 218.592 /m²/year respectively. The lease contract's term is 41 years, starting from 27 January 2005.
- The total rental for 3.216 m² of warehouse at No. 100 Le Loi Street, Ward 4, Go Vap District, Ho Chi Minh City at the leasing rate of VND 143.520/m²/year. The term of the signed lease contract is 41 years, starting from 27 January 2005.
- The rental for 2nd Floor, No. 6 Ho Tung Mau Street, Nguyen Thai Binh Ward, District 1, Ho Chi Minh City at the leasing rate of VND 198.000.000/month (including VAT). The lease contract's term is 4 years, which will expire on 29 April 2026.
- The rental for office at 5th Floor, No. 9-19 Ho Tung Mau Street, Nguyen Thai Binh Ward, District 1, Ho Chi Minh City. The lease contract's term is 3 years and 8 months, starting from 20 June 2022 to 01 February 2023 inclusively. The leasing rates (inclusive of VAT) are as follows:

| | VND/month |
|--|-------------|
| First year, from July 2022 to January 2023 | 99.000.000 |
| Second year, from February 2023 to January 2024 | 109.000.000 |
| Remaining two years, from February 2024 to January 2026. | 120.000.000 |



Address: No. 47 Street No. 17, Quarter 3, Hiep Binh Phuoc Ward, Thu Duc City, Ho Chi Minh City CONSOLIDATED FINANCIAL STATEMENTS

For the fiscal year ended 31 December 2024

Notes to the Consolidated Financial Statements (cont.)

28b. Foreign currencies

| | Ending balance | Beginning balance |
|-----------------|----------------|-------------------|
| US Dollar (USD) | 247.456,18 | 1.990.352,52 |
| Euro (EUR) | | 4,67 |

28c. Treated doubtful debts

| | Ending balance | Beginning balance |
|--|-----------------------|-------------------|
| Blue Ambrosia Inc | 1.739.722.444 | 1.739.722.444 |
| Other advance payments and receivables from | | |
| unknown parties | 2.200.718.672 | |
| Receivables from unknown customers | 1.134.256.732 | * |
| Receivables from other organizations and individuals | 162.595.984 | |
| Total | 5.237.293.832 | 1.739.722.444 |
| Receivables from other organizations and individuals _ | 162.595.984 | 1.739.722 |

The above receivables have been written off due to their irrecoverableness.

VI. ADDITIONAL INFORMATION ON THE ITEMS OF THE CONSOLIDATED INCOME STATEMENT

1. Revenue from sales of goods and provisions of services

1a. Gross revenue

| | Current year | Previous year |
|--------------------------------------|-------------------|-------------------|
| Revenue from sales of merchandise | 99.243.615.011 | 35.583.940.758 |
| Revenue from sales of finished goods | 1.260.428.763.873 | 1.118.023.246.395 |
| Revenue from processing service | 165.784.906.145 | 118.398.809.543 |
| Revenue from financial service | 36.777.631.789 | 30.075.920.202 |
| Revenue from investment properties | 19.914.290.698 | 1.229.764.439 |
| Revenue from leasing service | 4.896.819.713 | - |
| Other revenues | 1.294.860.004 | 3.355.802.555 |
| Total | 1.588.340.887.233 | 1.306.667.483.892 |
| | | |

1b. Revenue from sales of goods and provisions of services to related parties

Apart from sales of goods to the associate as presented in Note No. V.2c, the Group has no sales of goods and service provisions to other related parties.

2. Revenue deductions

| | Current year | Previous year |
|------------------|----------------|----------------|
| Trade discounts | 17.075.078.714 | 14.520.983.594 |
| Sales returns | 1.458.147.516 | 4.915.701.093 |
| Sales allowances | 502.729.543 | |
| Total | 19.035.955.773 | 19.436.684.687 |
| 15 SET 202 | | |



Address: No. 47 Street No. 17, Quarter 3, Hiep Binh Phuoc Ward, Thu Duc City, Ho Chi Minh City CONSOLIDATED FINANCIAL STATEMENTS

For the fiscal year ended 31 December 2024

Notes to the Consolidated Financial Statements (cont.)

| 3. | Costs of sales | | |
|-----|---|-------------------|-------------------|
| | | Current year | Previous year |
| | Costs of merchandise sold | 631.966.282 | 4.077.212.225 |
| | Costs of finished goods sold | 1.080.684.987.895 | 896.080.468.564 |
| | Costs of processing service | 133.319.330.416 | 86.114.908.896 |
| | Costs of leasing service | 17.749.970.529 | 17.761.192.768 |
| | Costs of financial service | 37.826.771.451 | 28.525.091.459 |
| | Expenses for investment properties | 3.804.743.676 | 921.768.025 |
| | Expenses for sale of properties | 20.054.154.472 | * |
| | Other costs | 95.327.938 | 2.030.283.465 |
| | Total | 1.294.167.252.659 | 1.035.510.925.402 |
| 4. | Financial income | | |
| 100 | Thursday meome | Current year | Previous year |
| | Bank deposit interest | 16.053.835.408 | 20.354.399.403 |
| | Interest on loans given | 187.357.096.716 | 185.125.043.860 |
| | Income from investments in bonds | 170.213.014 | 240.382.191 |
| | Dividends received | 11.398.332.120 | 2.948.600.000 |
| | Exchange gain arising | 14.720.112.495 | 21.881.276.570 |
| | Income from sales of trading securities | 141.987.022.492 | 60.122.863.304 |
| | Other financial income | 920.732.468 | 26.928.821.256 |
| | Total | 372.607.344.713 | 317.601.386.584 |
| | = | | |
| 5. | Financial expenses | | |
| | | Current year | Previous year |
| | Loan interest expenses | 72.113.628.983 | 75.577.504.096 |
| | Bond interest expenses | 33.129.616.421 | 21.026.049.598 |
| | Exchange loss arising | 5.369.303.037 | 12.021.727.544 |
| | Exchange loss due to the revaluation of monetary | | |
| | items in foreign currencies | 1.043.165.795 | 3.821.224.084 |
| | Extraction/(Reversal) of provision for devaluation of | | |
| | securities investments | 151.261.238.764 | (55.993.171.415) |
| | Loss on sales of trading securities | 32.633.687.835 | 21.262.527.756 |
| | Loss on liquidation of other long-term capital | | |
| | investments | - | 7.396.000.000 |
| | Other financial expenses | 545.503.056 | 1.371.300.447 |
| | Total | 296.096.143.891 | 86.483.162.110 |
| 6. | Selling expenses | | |
| 0. | Sening expenses | Current year | Previous year |
| | Staff costs - | 33.096.187.709 | 28.118.662.432 |
| | Materials, packages | 764.939.921 | 20.110.002.132 |
| | Depreciation/(amortization) of fixed assets | 1.215.826.444 | 1.083.409.556 |
| | Brokerage commissions | 9.410.033.228 | 2.477.728.244 |
| | Expenses of exportations | 3.599.933.521 | 3.426.706.791 |
| | Sales support expenses | 10.707.280.259 | 6.769.248.035 |
| | E-commerce service expenses | 21.270.406.852 | 5.499.426.208 |
| | Expenses for external services | 3.282.813.242 | 3.377.981.608 |
| | • | 19.564.026.113 | 20.151.206.475 |
| | Other expenses | | 70.904.369.349 |
| | Total _ | 102.911.447.289 | /0.904.309.349 |

Address: No. 47 Street No. 17, Quarter 3, Hiep Binh Phuoc Ward, Thu Duc City, Ho Chi Minh City CONSOLIDATED FINANCIAL STATEMENTS

For the fiscal year ended 31 December 2024

Notes to the Consolidated Financial Statements (cont.)

7. General and administration expenses

| | Current year | Previous year |
|--|-----------------|-----------------|
| Staff costs | 117.129.066.873 | 116.815.126.300 |
| Materials and supplies | 5.787.152.286 | 5.740.038.082 |
| Depreciation/(amortization) of fixed assets | 15.959.384.459 | 15.223.133.481 |
| Taxes, fees and legal fees | 5.915.523.922 | 4.407.625.413 |
| Provision for severance allowances and salary fund | 567.247.125 | 708.660.614 |
| Allowance for doubtful debts | 25.960.985.705 | 2.026.629.969 |
| Goodwill allocation | 12.864.349.047 | 12.864.349.047 |
| Debts reduction to Express, LLC | 16.361.929.652 | + |
| Expenses for external services | 22.243.997.036 | 15.266.177.843 |
| Other cash expenses | 24.202.238.685 | 18.696.266.930 |
| Total | 246.991.874.790 | 191.748.007.679 |
| | | |

8. Other income

| | Current year | Previous year |
|---|---------------|---------------|
| Proceeds from liquidation, disposal of fixed assets | | 230.842.904 |
| Proceeds from disposal of tools, prepaid expenses | ¥ | 72.000.000 |
| Income from fines for violation of the contract | 1.188.666.144 | 15.000.000 |
| Income from solar power sales | 192.052.999 | 381.148.900 |
| Income from treatment for undefined long-existed | | |
| debts | 6.049.893.074 | - |
| Other income | 1.521.936.195 | 805.598.961 |
| Total | 8.952.548.412 | 1.504.590.765 |

9. Other expenses

| | Current year | Previous year |
|---|---------------|---------------|
| Loss on liquidation, disposal of fixed assets | | 910.854.614 |
| Tax fines and tax collected in arrears | 58.185.247 | 2.423.480.709 |
| Depreciation of leasing vehicles | 115.275.508 | 163.764.748 |
| Fines for violation of the contract | 867.549.209 | 2.832.012.883 |
| Other expenses | 1.934.410.989 | 418.975.552 |
| Total | 2.975.420.953 | 6.749.088.506 |
| | | |

10. Earnings per share

10a. Basic/diluted earnings per share

| | Current year | Previous year |
|---|-----------------|-----------------|
| Accounting profit after corporate income tax of the Parent Company's shareholders | 7.735.327.259 | 118.821.920.843 |
| Bonuses for the Board of Management and the | 1.133.321.239 | 110.021.920.043 |
| Supervisory Board | (1.490.438.417) | (1.490.438.417) |
| Profit used to calculate basic/diluted earnings per share | 6.244.888.842 | 117.331.482.426 |
| The weighted average number of ordinary shares outstanding during the year | 75.464.700 | 75.464.700 |
| Basic/diluted earnings per share | 83 | 1.555 |

10b. Other information

There are no transactions over the common share or potential common share from the balance sheet date until the date of these Consolidated Financial Statements.



Address: No. 47 Street No. 17, Quarter 3, Hiep Binh Phuoc Ward, Thu Duc City, Ho Chi Minh City CONSOLIDATED FINANCIAL STATEMENTS

For the fiscal year ended 31 December 2024

Notes to the Consolidated Financial Statements (cont.)

11. Operating costs by factors

| Current year | Previous year |
|-------------------|--|
| 981.510.004.785 | 729.680.201.060 |
| 458.369.631.652 | 394.467.672.703 |
| 85.515.434.663 | 91.983.281.552 |
| 315.157.231.939 | 244.229.339.716 |
| 118.397.976.022 | 68.044.253.149 |
| 1.958.950.279.061 | 1.528.404.748.180 |
| | 981.510.004.785 458.369.631.652 85.515.434.663 315.157.231.939 118.397.976.022 |

VII. OTHER DISCLOSURES

1. Transactions and balances with related parties

The Group's related parties include the key managers, their related individuals and other related parties.

1a. Transactions and balances with the key managers and their related individuals

The key managers include the Board of Management, the General Director and Board of Supervisors of the Parent Company. The key managers' related individuals are their close family members.

Transactions with the key managers and their related individuals

The Group has no sales of goods and service provisions to the key managers and their related individuals and only has the following transactions with the Board of Management and the key managers' related individuals:

| | Current year | Previous year |
|---------------------------|----------------|----------------|
| Mr. Nguyen Quoc Viet | | |
| Dividend distribution | 15.269.529.000 | 4.580.858.700 |
| Mr. Pham Xuan Hong | | |
| Dividend distribution | 3.977.727.000 | 1.199.318.100 |
| Ms. Nguyen Ngoc Diep | | |
| Dividend distribution | 2.757.808.000 | 827.342.400 |
| Ms. Pham Viet Lan Anh | | |
| Dividend distribution | 151.363.000 | 45.408.900 |
| Ms. Duong Thi Thao | | |
| Loan | | 15.000.000.000 |
| Loan interest expenses | 12.211.527.393 | 16.152.164.381 |
| Ms. Nguyen Ngoc Thuy Nhan | | |
| Dividend distribution | 528.310.000 | 158.493.000 |
| Ms. Nguyen Ngoc Thuy Van | | |
| Dividend distribution | 592.760.000 | 177.828.000 |
| | | |



Address: No. 47 Street No. 17, Quarter 3, Hiep Binh Phuoc Ward, Thu Duc City, Ho Chi Minh City CONSOLIDATED FINANCIAL STATEMENTS

For the fiscal year ended 31 December 2024

Notes to the Consolidated Financial Statements (cont.)

Receivables from and payables to the key managers and their related individuals Receivables from and payables to the key managers and their related individuals are presented in Notes No. V.21a, V.21b, V.22a, V.23a and V.23b.

Remuneration of the key managers and the Supervisory Board

| Current year | Previous year |
|---------------|---|
| 5.707.867.056 | 5.124.210.097 |
| 240.000.000 | 490.000,000 |
| 2.766.123.528 | 1.992.500.000 |
| 2.701.743.528 | 2.241.710.097 |
| | 220.000.000 |
| | 120.000.000 |
| * | 60.000.000 |
| 2.200.084.439 | 2.017.351.863 |
| 1.335.710.078 | 941.186.000 |
| 864.374.361 | 1.026.165.863 |
| <u> </u> | 50.000.000 |
| 7.907.951.495 | 7.141.561.960 |
| | 5.707.867.056 240.000.000 2.766.123.528 2.701.743.528 2.200.084.439 1.335.710.078 864.374.361 |

1b. Transactions and balances with other related parties

Other related parties of the Group include:

| Other related parties | Relationship |
|---|---|
| Ho Chi Minh City Medical Import Export Joint | Associate |
| Stock Company | |
| Foreign Trade Development and Investment | The Company's Board Member is the |
| Corporation of Ho Chi Minh City (no longer a related party since 08 July 2024 | Executive Officer of this corporation |
| because the Company's Board Member resigned | |
| from the position of the Audit Committee Member of this corporation) | |
| Hung Phuc Investment Joint Stock Company | Shareholder holding 18,48% of charter capital |
| Gia Dinh Development Corporation (GDI) (GDI) | The company having the same Board Member |
| Dry Cell and Storage Battery Joint Stock Company | The company having the same Board Member |
| Anh Quan Law Partnership Company | The Company's Board Member is the |
| | Executive Officer of this company |
| Duc Quan Investment and Development Joint | The Company's Supervisory Board Member |
| Stock Company | is the Board Member of this company |

Transactions with other related parties

Apart from transactions with the associate as presented in Note No. V.2c, the Group only distributed the dividends of VND 13.944.429.000 to Hung Phuc Investment Joint Stock Company (previous year: VND 4.183.328.700).

Guarantee commitment

According to the Resolution No. 18/2023/NQ-HĐQT dated 27 November 2023 of the Board of Management, the Company and Saigon 3 Capital Investment Company Limited (a subsidiary) jointly provide financial support to Ho Chi Minh City Medical Import Export Joint Stock Company (an associate) (hereinafter referred to as "Yteco"), ensure that Yteco has sufficient capital for its production and business activities and provide an irrevocable and unconditional guarantee for all obligations (i.e. principal, interest and fees) incurred by Yteco at Vietcombank - Ho Chi Minh City Branch.



Address: No. 47 Street No. 17, Quarter 3, Hiep Binh Phuoc Ward, Thu Duc City, Ho Chi Minh City CONSOLIDATED FINANCIAL STATEMENTS

For the fiscal year ended 31 December 2024

Notes to the Consolidated Financial Statements (cont.)

On 24 February 2025, Vietcombank – Ho Chi Minh City Branch issued the Notice No. 1654/HCM-KHDN2 approving the adjustment of credit grants to Yteco and the amendment to the list of collateral. Accordingly, Yteco has been no longer entitled to irrevocable and unconditional guarantees from the Group as stated above.

Receivables from and payables to other related parties

Receivables from and payables to other related parties are presented in Notes No. V.3, V.5b, V.6b and V.22a.

The receivables from other related parties are unsecured and will be paid in cash. There are no allowances for doubtful debts made for the receivables from other related parties.

2. Segment information

The primary reporting format is business segments since the Group's operations are organized and managed based on the natures of products and services provided and each department is a separate division providing different products.

2a. Information on business segment

The Group's major business segments are as follows:

- Producing and trading garments;
- · Financial investment and trading securities;
- · Manufacturing and trading medical products;
- · Others.

Information on the Group's financial performance, fixed assets, other non-current assets and values of remarkable non-cash expenses according to the business segments is as follows:



Address: No. 47 Street No. 17, Quarter 3, Hiep Binh Phuoc Ward, Thu Duc City, Ho Chi Minh City

CONSOLIDATED FINANCIAL STATEMENTS For the fiscal year ended 31 December 2024

Notes to the Consolidated Financial Statements (cont.)

| | Producing and trading garments | Financial investment and trading securities | Manufacturing and trading medical products | Others | Deductions | Total |
|--|--------------------------------|---|--|------------------|-------------------|-------------------|
| Current year | | 30000 | | | | |
| Net external revenues | 1.278.685.950.101 | 36.777.631.789 | 229.231.830.610 | 24.609.518.960 | 194 | 1.569.304.931.460 |
| Net inter-segment revenues | 108.139.002.009 | 6.628.501.438 | 52.561.456.077 | 227.327.938 | (167.556.287.462) | <u>=</u> |
| Financial income | 72.675.463.077 | 362.263.328.827 | 13.829.774.723 | 37.328.313 | (76.198.550.227) | 372.607.344.713 |
| Financial expenses | (82.088.315.734) | (159.973.524.228) | (14.794.773.356) | (16.207.030.604) | (23.032.499.969) | (296.096.143.891) |
| Total net revenues | 1.377.412.099.453 | 245.695.937.826 | 280.828.288.054 | 8.667.144.607 | (266.787.337.658) | 1.645.816.132.282 |
| Segment financial performance | (24.996.943.546) | (50.838.819.631) | 19.587.401.731 | (6.555.844.974) | (11.961.436.858) | (74.765.643.278) |
| Gain or loss in joint ventures and associates | - | | 2.383.293.353 | - | | 2.383.293.353 |
| Other income | | S | - | | | 8.952.548.412 |
| Other expenses | | | | | | (2.975.420.953) |
| Current income tax | | | | | | (25.842.941.079) |
| Deferred income tax | | | | | | 17.947.802.787 |
| Profit after tax | | | | | | 2.210.840.064 |
| Total expenses on acquisition of fixed assets and | | | | | | |
| other non-current assets | (3.464.318.120) | (6.796.882.900) | (23.517.775.738) | | (255.000.000) | (34.033.976.758) |
| Total depreciation/(amortization) and allocation of | | | | | | |
| long-term prepayments | 50.367.103.001 | 19.409.409.797 | 10.913.413.720 | 4.915.599.442 | (90.091.297) | 85.515.434.663 |
| Total remarkable non-cash expenses (except depreciation/(amortization) and allocation of long- | | | | | | |
| term prepayments) | 35.010.575.839 | (2.902.954.717) | 2.296.361.553 | - | 144.480.437.395 | 178.884.420.070 |



Address: No. 47 Street No. 17, Quarter 3, Hiep Binh Phuoc Ward, Thu Duc City, Ho Chi Minh City CONSOLIDATED FINANCIAL STATEMENTS

For the fiscal year ended 31 December 2024

Notes to the Consolidated Financial Statements (cont.)

| | Producing and trading garments | Financial investment and trading securities | Manufacturing and trading medical products | Others | Deductions | Total |
|--|--------------------------------|---|--|-------------------|-------------------|-------------------|
| Previous year | | | | | | |
| Net external revenues | 1.103.578.037.600 | 30.075.920.202 | 152.347.076.964 | 1.229.764.439 | - | 1.287.230.799.205 |
| Net inter-segment revenues | 113.609.050.191 | 1.209.547.290 | 25.845.702.058 | 60.000.000 | (140.724.299.539) | = |
| Financial income | 88.194.758.229 | 313.118.055.373 | 16.964.486.728 | 6.771.790.451 | (107.447.704.197) | 317.601.386.584 |
| Financial expenses | (46.914.711.665) | (141.055.416.125) | (10.496.367.027) | (9.505.942.608) | 121.489.275.315 | (86.483.162.110) |
| Total net revenues | 1.258.467.134.355 | 203.348.106.740 | 184.660.898.723 | (1.444.387.718) | (126.682.728.421) | 1.518.349.023.679 |
| Segment financial performance | 88.140.112.544 | 130.776.954.547 | 5,753.439.604 | (7.747.729.591) | 3.262.944.145 | 220.185.721.249 |
| Gain or loss in joint ventures and associates | - | | 1.491.944.475 | 7. | | 1.491.944.475 |
| Other income | | | | | | 1.504.590.765 |
| Other expenses | | | | | | (6.749.088.506) |
| Current income tax | | | | | | (41.280.642.338) |
| Deferred income tax | | | | | | (8.960.400.204) |
| Profit after tax | | | | | | 166.192.125.441 |
| Total expenses on acquisition of fixed assets and other non-current assets | (39.415.436.823) | (3.841.936.000) | (3.892.999.987) | (160.987.397.600) | | (208.137.770.410) |
| Total depreciation/(amortization) and allocation of long-term prepayments | 60.417.314.973 | 19.253.569.490 | 9.613.299.118 | 1.607.683.187 | 1.091.414.784 | 91.983.281.552 |
| Total remarkable non-cash expenses (except depreciation/(amortization) and allocation of long- term prepayments) | (14.769.019.417) | (14.861.905.380) | (2.315.032.153) | | (21.311.923.882) | (53.257.880.832) |



Address: No. 47 Street No. 17, Quarter 3, Hiep Binh Phuoc Ward, Thu Duc City, Ho Chi Minh City CONSOLIDATED FINANCIAL STATEMENTS

For the fiscal year ended 31 December 2024

Notes to the Consolidated Financial Statements (cont.)

The Group's assets and liabilities according to the business segments are as follows:

| The Group of access and machines | Producing and trading garments | Financial investment and trading securities | Manufacturing and trading medical products | Others | Total |
|----------------------------------|--------------------------------|---|---|-----------------|-------------------|
| Ending balance | | | | | |
| Direct assets of segment | 3.170.717.754.675 | 1.589.760.585.578 | 341.352.081.973 | 160.310.405.711 | 5.262.140.827.937 |
| Unallocated assets | - | | - | | 1.277.816.049 |
| Total assets | | | | = | 5.263.418.643.986 |
| Direct liabilities of segment | 285.954.709.966 | 1.859.226.281.169 | 240.845.895.352 | 4.602.725.403 | 2.390.629.611.890 |
| Unallocated liabilities | | | 27 | # 1 | 90.449.056.715 |
| Total liabilities | | | | - | 2.481.078.668.605 |
| Beginning balance | | | | | |
| Direct assets of segment | 2.827.839.693.300 | 1.126.591.345.738 | 387.949.757.518 | 185.993.804.913 | 4.528.374.601.469 |
| Unallocated assets | | | | - | 37.343.685.203 |
| Total assets | | | | - | 4.565.718.286.672 |
| Direct liabilities of segment | (16.454.249.192) | 1.489.442.322.846 | 68.928.780.087 | 166.027.477.953 | 1.707.944.331.694 |
| Unallocated liabilities | 587 SE |), (1) | • | ä | 1.139.681.244 |
| Total liabilities | | | | | 1.709.084.012.938 |

2b. Information on geographical segment

All operations of the Group are taken place in territory of Vietnam only.

Address: No. 47 Street No. 17, Quarter 3, Hiep Binh Phuoc Ward, Thu Duc City, Ho Chi Minh City CONSOLIDATED FINANCIAL STATEMENTS

For the fiscal year ended 31 December 2024

Notes to the Consolidated Financial Statements (cont.)

3. Subsequent events

On 02 January 2025, the Board of Management approved the Resolution No. 01/2025/NQ-HĐQT on the implementation and the plan on public acquisition offer of shares of Ho Chi Minh City Medical Import Export Joint Stock Company. Details are as follows:

- Stock code: YTC (registered for trading at UPCOM);
- Relationship with the issuer: The Company is a major shareholder holding 24,79% of outstanding shares of Ho Chi Minh City Medical Import Export Joint Stock Company and Mr. Nguyen Khanh Linh is the Chairman of the Company and also the Chairman of Ho Chi Minh City Medical Import Export Joint Stock Company;
- Quantity of shares held by the Company and related individuals before public acquisition offering: 2.366.977 voting shares, equivalent to 24,79% of the outstanding shares of Ho Chi Minh City Medical Import Export Joint Stock Company;
- Expected quantity of shares offered to acquire: 2.897.923 shares, equivalent to 30,35% of the outstanding shares of Ho Chi Minh City Medical Import Export Joint Stock Company;
- Subject to transfer: Shareholders of Ho Chi Minh City Medical Import Export Joint Stock Company;
- · Type of shares offering to acquire: Common shares without transfer restrictions;
- Acquisition offering price: acquisition offering price is determined on the principle to determine
 the public acquisition offering price as specified in Point a, Clause 1, Article 91 of the Decree
 No. 155/2020/ND-CP; The Board of Management authorized Mr. Nguyen Quoc Viet General
 Director to make decision on public acquisition offering price based on the above principle and
 ensure the compliance with the provisions of laws.

On 19 February 2025, the Company submitted application for YTC shares public acquisition offering. Details are as follows:

- Total quantity of YTC shares held by the Company before the public acquisition offering is 2.366.977 voting shares, equivalent to 24,79% of the outstanding YTC shares;
- Total quantity of shares expected to acquire is 2.897.923 shares, equivalent to 30,35% of the total outstanding YTC shares, with the public acquisition offering price of VND 38.000/share;
- Total quantity of YTC shares held by the Company after completion of this acquisition offering (if successfully acquired all YTC shares offered) is 5.264.000 voting shares, equivalent to 55,14% of the outstanding YTC shares.

Apart from the foregoing event and the event presented in Note No. VI.1b, there are no other material subsequent events which are required adjustments or disclosures in the Financial Statements.

Truong Thi Hong Nhan

Preparer

Ta Hoang Son Chief Accountant Nguyen Quoc Viet General Director

CONCHO Chi Minh City, 31 March 2025

HAN

Address: No. 47, Street No. 17, Quarter 3, Hiep Binh Phuoc Ward, Thu Duc City, Ho Chi Minh City CONSOLIDATED FINANCIAL STATEMENTS

For the fiscal year ended 31 December 2024

Appendix: Statement of changes in owner's equity

Unit: VND

| | Owner's capital | Share premiums | Other sources of capital | Investment and development fund | Retained earnings | Benefits of non- controlling shareholders | Total |
|---|-----------------|-----------------|--------------------------|---------------------------------|-------------------|---|-------------------|
| Beginning balance of the previous year | 754.647.000.000 | 225.070.638.380 | - | 10.803.664.400 | 1.155.182.771.113 | 571.394.799.966 | 2.717.098.873.859 |
| Profit in the previous year | 534) | | | | 118.821.920.843 | 47.370.204.598 | 166.192.125.441 |
| Dividend distribution in the previous year | 950 | ner . | | - | (22.639.410.000) | | (22.639.410.000) |
| Bonuses for the Board of Management, the Supervisory Board | _ | ~ | | - | (4.017.315.566) | ~ | (4.017.315.566) |
| Ending balance of the previous year | 754.647.000.000 | 225.070.638.380 | | 10.803.664.400 | 1.247.347.966.390 | 618.765.004.564 | 2.856.634.273.734 |
| Beginning balance of the current year | 754.647.000.000 | 225.070.638.380 | | 10.803.664.400 | 1.247.347.966.390 | 618.765.004.564 | 2.856.634.273.734 |
| Profit in the current year | #8 | (- | | - | 7.735.327.259 | (5.524.487.195) | 2.210.840.064 |
| Thanh Cong Securities Joint Stock Company distributed dividends in form of | | | 84.576.230.000 | 22 | (146.409.820.000) | 61.833.590.000 | |
| shares | - | - | 64.370.230.000 | - | (140.409.820.000) | 01.833.390.000 | |
| Temporary compensation for the Board of Management, the Supervisory Board | | - | n e o | 2 | (1.490.438.417) | - | (1.490.438.417) |
| Dividend distribution during the year | | - | :€: | * | (75.464.700.000) | | (75.464.700.000) |
| Increase part of non-controlling shareholder's capital due to partial divestment of capital from Saigon 3 | | | | | | | |
| Garment Joint Stock Company | | - | | | (1.513.078.861) | 1.963.078.861 | 450.000.000 |
| Ending balance of the current year | 754.647.000.000 | 225.070.638.380 | 84.576.230.000 | 10.803.664.400 | 1.030.205.256.371 | 677.037.186.230 | 2.782.339.975.381 |

Truong Thi Hong Nhan

Preparer

Ta Hoang Son

Chief Accountant

CÓNGIOCH Minh City, 31 March 2025

SAI GON 3 GROUP

> Nguyen Quoc Viet General Director